

AGENDA

(REGULAR AND CONSENT)

HOSPITAL AUTHORITY BOARD OF TRUSTEES AND UNIVERSITY BOARD OF TRUSTEES

May 15, 2020

MEDICAL UNIVERSITY HOSPITAL AUTHORITY (MUHA) REGULAR AGENDA

Board of Trustees Meeting May 15, 2020 101 Colcock Hall/Via Teleconference

Members of the Board of Trustees

	iviembers of the Boa	
	Mr. Charles W. Schulze, Chairman	Dr. Richard M. Christian, Jr.
	Dr. James Lemon, Vice-Chairman	Dr. Paul T. Davis
	Ms. Terri R. Barnes	Dr. Donald R. Johnson II
	The Honorable James A. Battle, Jr.	Ms. Barbara Johnson-Williams
	Mr. William H. Bingham, Sr.	Dr. G. Murrell Smith, Sr.
	Dr. W. Melvin Brown III	Mr. Michael E. Stavrinakis
	Dr. Henry F. Butehorn III	Thomas L. Stephenson, Esq.
	Dr. C. Guy Castles III	Dr. Bartlett J. Witherspoon, Jr.
	,	
	Trustees Emeri	ti
	Mrs. Margaret M. Addison	Dr. Charles B. Thomas, Jr.
	Dr. Thomas C. Rowland, Jr.	Dr. James E. Wiseman, Jr.
	Mr. Allan E. Stalvey	,
	•	
Item 1.	Call to Order	Charles Schulze
		Chairman
Item 2.	Roll Call	Jane Scutt
		Assistant Board Secretary
		•
Item 3.	Date of Next Meeting – June 26, 2020 (Columbia, So	outh Carolina)Jane Scutt
		Assistant Board Secretary
		·
Item 4.	Approval of Minutes	Charles Schulze
		Chairman
	Approval of the minutes of the Medical Unive	ersity Hospital Authority (MUHA) and the
	Medical University of South Carolina (MUSC)	
	2, 2020 and the MUHA and MUSC Facilities S	· · · · · · · · · · · · · · · · · · ·
	will be requested.	,
	·	
	Recommendations and Information	nal Report of the President
	Dr. David Co	ole
Item 5.	General Informational Report of the President	Dr. David Cole
		President
Item 6.	Other Business	Dr. David Cole
		President

Authority Operations, Quality and Finance Committee Dr. Murrell Smith, Chair

Item 7.	MUSC Health Status Report	Dr. Patrick Cawley
		Chief Executive Officer, MUSC Health
Item 8.	MUSC Health Financial Status Report.	Lisa Goodlett
		Chief Financial Officer, MUSC Health
Item 9.	Legislative Update	
		Director, Government Relations
Item 10.	Other Committee Business	
		Committee Chair
	MUHA and MUSC Physical Facilities Comm	iittaa
	Mr. Bill Bingham, Chair	ittee
Item 11.	MUSC Facilities Procurements/Contracts for Approval	Greg Weigle
		Chief Facilities Officer, MUSC
Item 12.	Construction Manager at Risk Selection for Approval	
		Chief Facilities Officer, MUSC
	Approval will be requested for the Construction Manager at Williamsburg Regional Hospital and Lake City Community H	
Item 13.	Other Committee Business	Bill Bingham
		Committee Chair
	MUHA and MUSC Audit Committee Mr. Tom Stephenson, Chair	
Item 14	Item removed.	
100111 2 11	Tem temoved.	
Item 15.	Other Committee Business	•
		Committee Chair
	Other Business for the Board of Trustee	
	Mr. Charles Schulze, Chair	
Item 16.	Approval of Consent Agenda	Charles Schulze
		Chairman

Item 17.	Executive Session
	Upon proper motion and vote, the Board may convene a closed session pursuant to SC Code Ann. §30-4-70. Although the Board will not vote on any items discussed in closed session, the Board may return to public session to vote on items discussed.
Item 18.	New Business for the Board of Trustees
Item 19.	Report from the Chairman

MUSC Health (excluding MUSCP)

Interim Financial Statements
March 31, 2020

Medical University Hospital Authority (MUHA)								
Statement of Revenues, Expenses and Changes in Net Assets Consolidated – All Markets	2							
Charleston Market	3 - 6							
- MUSC Shawn Jenkins Children's Hospital and Pearl Tourville Women's Pavilion								
Florence Market	7 – 10							
Lancaster Market	11 – 13							
Statements of Net Position								
Consolidated – All Markets	15							
Charleston Market	16							
Management Comments - Charleston Market	17							
Regional Health Network (RHN) Markets	18							
Management Comments - RHN	19							
MUHA FASB to GASB Report Consolidated – All Markets	21							
MUSC Strategic Ventures (MSV and MHI, INC)								
Statement of Revenues, Expenses and Changes in Net Assets	23 - 25							
Statements of Net Position	26 - 27							
Notes:								
L) U U yo#'= ' ' ' ' ' ' ' ' ' ' ' ' ' ' ' ' ' '	· · · *#\†@							
·@·7' · · · · · · · · · · · · · · · · · ·								
· · · · · · · · · · · · · · · · · · ·								
♥ :								

Medical University Hospital Authority - Consolidated

Statement of Revenues, Expenses and Change in Net Position For the 9 Month Period Ending March 31, 2020

	Current Month				Fiscal Year To Date				
	Actual	Budget	\$ Variance	% Variance	Actual	Budget		% Variance	
Operating Revenues:									
Net Patient Service Revenues	\$ 163,727,083	\$ 170,606,675	\$ (6,879,592)	-4.03%	\$ 1,481,847,177	\$ 1,459,482,585	\$ 22,364,592	1.53%	
Other Revenue - DSH Revenue	4,386,110	4,286,849	99,261	2.32%	40,753,937	38,514,217	2,239,720	5.82%	
Other Revenues	5,926,103	6,152,657	(226,554)	-3.68%	44,703,852	54,741,586	(10,037,734)	-18.34%	
State Appropriations	2,325,284	2,375,284	(50,000)	-2.11%	20,927,709	21,277,556	(349,847)	-1.64%	
State Appropriations	2,323,204	2,373,204	(30,000)	-2.11/0	20,321,703	21,277,330	(545,647)	-1.0470	
Total Operating Revenues	176,364,581	183,421,466	(7,056,885)	-3.85%	1,588,232,675	1,574,015,944	14,216,732	0.90%	
Operating Expenses:									
Salaries Wages	56,015,135	53,258,023	2,757,112	5.18%	466,735,598	466,218,438	517,160	0.11%	
Benefits	20,633,620	20,047,927	585,693	2.92%	173,588,136	175,088,150	(1,500,013)	-0.86%	
Pension Expense	2,398,651	2,927,473	(528,822)	-18.06%	24,760,792	26,347,257	(1,586,465)	-6.02%	
Other Postemployment Benefits	1,250,000	1,250,000	-	0.00%	11,250,000	11,250,000	-	0.00%	
Purchased Services	25,295,432	24,552,932	742,500	3.02%	222,771,193	220,242,724	2,528,469	1.15%	
Physician Services	10,593,169	10,356,183	236,986	2.29%	97,481,055	93,928,057	3,552,998	3.78%	
Pharmaceuticals	25,831,553	16,489,911	9,341,642	56.65%	182,611,129	141,836,023	40,775,106	28.75%	
								7.25%	
Medical Supplies	21,148,156	19,828,883	1,319,274	6.65%	182,930,049	170,571,894	12,358,155		
Other Supplies	7,862,778	6,184,115	1,678,663	27.14%	54,931,309	54,282,043	649,266	1.20%	
Utilities	1,262,076	2,263,140	(1,001,063)	-44.23%	16,743,729	19,841,574	(3,097,844)	-15.61%	
Insurance	721,815	488,532	233,282	47.75%	4,458,117	4,396,351	61,766	1.40%	
Leases	3,076,384	2,732,290	344,094	12.59%	25,158,396	23,629,412	1,528,984	6.47%	
Other	2,115,356	2,387,920	(272,565)	-11.41%	20,183,158	21,805,140	(1,621,982)	-7.44%	
Physician Clinic Expense	2,689,674	1,732,391	957,283	55.26%	17,688,450	15,591,519	2,096,930	13.45%	
Corp Allocations	582,182	1,112,483	(530,301)	-47.67%	9,226,123	10,012,346	(786,223)	-7.85%	
Total Operating Expenses	181,475,982	165,612,204	15,863,778	9.58%	1,510,517,235	1,455,040,928	55,476,307	3.81%	
EBIDA	(5,111,401)	17,809,261	(22,920,663)	-128.70%	77,715,440	118,975,016	(41,259,576)	-34.68%	
	0.455.500			= 400/	50 700 004	CT 4TC 00C	(7.400.455)	44.070/	
Depreciation	8,165,692	7,617,943	547,749	7.19%	59,738,381	67,176,836	(7,438,455)	-11.07%	
Interest	3,369,195	2,953,855	415,339	14.06%	22,100,502	26,167,476	(4,066,974)	-15.54%	
Operating Income (Loss)	(16,646,288)	7,237,462	(23,883,751)	-330.00%	(4,123,442)	25,630,704	(29,754,146)	-116.09%	
Operating Margin	-9.44%	3.95%			-0.26%	1.63%			
IT Infrastructure Costs	2,917,191		2,917,191	100%	2,917,191		2,917,191	100%	
Adjusted Operating Income (Loss)	(19,563,479)	7,237,462	(26,800,942)	-370.31%	(7,040,633)	25,630,704	(32,671,337)	-127.47%	
	44.000/	2.050/				4.500/			
Adjusted Operating Margin	-11.09%	3.95%			-0.44%	1.63%			
NonOperating Revenues (Expenses):									
Gifts and Grants	652,864	441,667	211,197	47.82%	7,454,329	3,974,999	3,479,330	87.53%	
Investment Income	3,264,295	301,108	2,963,187	984.09%	8,489,318	2,709,972	5,779,346	213.26%	
Loss on Disposal of Capital Assets	(172,090)	(67,246)	(104,844)	-155.91%	(489,347)	(605,217)	115,870	19.15%	
Other NonOperating Expenses	(329)	(108,647)	108,317	99.70%	(11,370)	(977,819)	966,449	98.84%	
Debt Issuance Costs	-	-	-	-	(1,445,768)	-	(1,445,768)		
Total NonOperating Revenues (Expenses)	3,744,740	566,882	3,177,858	560.58%	13,997,162	5,101,936	8,895,226	174.35%	
Income (Loss) Before NonOperating Payments to MUSC Entities	(15,818,739)	7,804,345	(23,623,084)	-302.69%	6,956,529	30,732,639	(23,776,110)	-77.36%	
NonOperating Payments to MUSC Entities	(1,273,084)	(1,250,000)	(23,084)	-1.85%	(11,285,402)	(11,250,000)	(35,402)	-0.31%	
Change in Net Position	\$ (17,091,823)	\$ 6,554,345	\$ (23,646,168)	-360.77%	\$ (4,328,873)	\$ 19,482,639	\$ (23,811,512)	-122.22%	
Margin	-9.69%	3.57%			-0.27%	1.24%			
Adjusted Margin	-8.04%	3.57%			-0.09%	1.24%			

^{*}The Edgewater Surgery Center in the Lancaster Market is excluded from this Consolidated Statement of Revenues, Expenses and Change in Net Position

Medical University Hospital Authority - Charleston Market

Statement of Revenues, Expenses and Change in Net Position For the 9 Month Periods Ending March 31, 2020 and 2019

		Current N	lonth		Fiscal Year To Date				Comparative I	Comparative Period	
	Actual	Budget	\$ Variance	% Variance	Act	ual	Budget	\$ Variance	% Variance	Ju l- Mar FY2019	Variance
On antina December											
Operating Revenues:	ć 427.205.70 <i>6</i>	ć 442.047.470	ć /F.754.472\	4.020/	ć 1.21 <i>c</i>	0.042.050	ć 1 202 0F2	727 6 46 060 224	1 220/	ć 4 407 007 474	10.100/
Net Patient Service Revenues	\$ 137,295,706	\$ 143,047,178	\$ (5,751,472)	-4.02%	\$ 1,219	9,912,958	\$ 1,203,852,	727 \$ 16,060,231	1.33%	\$ 1,107,997,171	10.10%
Prior Year Settlements			-		20	-	20.047			9,140,343	-100.00%
Other Revenue - DSH Revenue	3,327,496	3,327,496	- (.== ===)	0.00%		9,947,463	29,947,		0.00%	27,606,588	8.48%
Other Revenues	5,557,098	6,010,379	(453,281)	-7.54%		2,188,075	53,461,			41,253,163	2.27%
State Appropriations	2,325,284	2,375,284	(50,000)	-2.11%	20	0,927,559	21,277,	556 (349,997)	-1.64%	17,300,000	20.97%
Total Operating Revenues	148,505,584	154,760,337	(6,254,753)	-4.04%	1,312	2,976,055	1,308,538,	398 4,437,157	0.34%	1,203,297,265	9.11%
Operating Expenses:											
Salaries Wages	44,942,349	43,970,656	971,693	2.21%	373	3,295,098	382,177,	388 (8,882,790)	-2.32%	352,204,330	5.99%
Benefits	16,221,425	16,529,867	(308,442)	-1.87%	136	5,776,310	143,140,	651 (6,364,341)	-4.45%	125,972,326	8.58%
Pension Expense	3,894,473	2,927,473	967,000	33.03%	29	9,248,257	26,347,	257 2,901,000	11.01%	30,322,738	-3.54%
Other Postemployment Benefits	1,250,000	1,250,000	-	0.00%	11	1,250,000	11,250,	- 000	0.00%	3,750,000	200.00%
Purchased Services	21,060,433	21,255,237	(194,804)	-0.92%	195	5,033,432	191,819,		1.68%	186,893,089	4.36%
Physician Services	9,033,293	9,101,376	(68,083)	-0.75%		3,688,721	82,564,		1.36%	64,305,434	30.14%
Pharmaceuticals	23,819,989	15,139,175	8,680,814	57.34%		5,937,486	129,489,		28.15%	119,125,153	39.30%
Medical Supplies	17,788,438	18,267,688	(479,250)	-2.62%		4,023,645	156,275,		4.96%	157,259,971	4.30%
Other Supplies	6,518,272	3,943,817	2,574,455	65.28%		7,060,763	34,120,		8.62%	25,413,080	45.83%
Utilities	846,679	1,693,840	(847,161)	-50.01%		1,955,440	14,719,			9,614,369	24.35%
Insurance	425,153	285,135	140,018	49.11%		3,376,159	2,566,		31.56%	2,590,107	30.35%
Leases	2,409,300	2,371,672	37,628	1.59%		0,608,121	20,350,		1.27%	17,852,561	15.44%
Other	1,226,885	1,668,820	(441,935)	-26.48%		2,233,532	15,333,			12,598,446	-2.90%
Other	1,220,003	1,000,020	(441,933)	-20.46%	12	2,233,332	15,555,	(3,099,642)	-20.22%	12,398,440	-2.90%
Total Operating Expenses	149,436,689	138,404,756	11,031,933	7.97%	1,244	4,486,964	1,210,154,	171 34,332,793	2.84%	1,107,901,604	12.33%
EBIDA	(931,105)	16,355,581	(17,286,686)	-105.69%	68	8,489,091	98,384,	727 (29,895,636)	-30.39%	95,395,661	-28.21%
Depreciation	6,883,825	6,890,816	(6,991)	-0.10%	53	3,935,729	61,017,	344 (7,081,615)	-11.61%	47,849,354	12.72%
Interest	2,808,033	2,440,873	367,160	15.04%		7,513,859	21,013,			14,270,434	22.73%
Operating Income (Loss)	(10,622,963)	7,023,892	(17,646,855)	-251.24%	(2	2,960,497)	16,354,	074 (19,314,571)	-118.10%	33,275,873	-108.90%
Operating Margin	-7.15%	4.54%				-0.23%	1.	25%		2.77%	
NonOpeating Revenues (Expenses):											
Gifts and Grants	652,864	441,667	211,197	47.82%	7	7,454,329	3,974,	3,479,330	87.53%	4,345,524	71.54%
Investment Income	3,252,683	302,544	2,950,139	975.11%		7,824,013	2,722,		187.34%	4,051,991	93.09%
Loss on Disposal of Capital Assets	(172,090)	(67,246)	(104,844)	-155.91%		(489,347)	(605,		19.15%	(412,736)	-18.56%
Other NonOperating Expenses	(172,030)	(95,471)	95,471	100.00%		(403,347)	(859,		100.00%	(141,975)	100.00%
Debt Issuance Costs	_	(55,471)	55,471	100.0070		(145,537)	(655,	- (145,537)		(487,708)	70.16%
Debt issuance costs						(143,337)	-	(143,337)	- 100.0070	(407,700)	70.1070
Total NonOperating Revenues (Expenses)	3,733,457	581,494	3,151,963	542.05%	14	4,643,458	5,233,	9,410,018	179.81%	7,355,096	99.09%
Income (Loss) Before NonOperating Payments to MUSC Entities	(6,889,506)	7,605,386	(14,494,892)	-190.59%	11	1,682,961	21,587,	(9,904,553)	-45.88%	40,630,969	-71.25%
NonOperating Payments to MUSC Entities	(1,273,084)	(1,250,000)	(23,084)	-1.85%	(11	1,285,402)	(11,250,	000) (35,402)	-0.31%	(10,219,802)	-10.43%
Change in Net Position	\$ (8,162,590)	\$ 6,355,386	\$ (14,517,976)	-228.44%	\$	397,559	\$ 10,337,	\$ (9,939,955)	-96.15%	\$ 30,411,167	-98.69%
Margin	-5.50%	4.11%				0.03%	0.	79%		2.53%	

Medical University Hospital Authority - MUSC Shawn Jenkins Hospital and Pearl Tourville Women's Pavilion

Statement of Revenues, Expenses and Change in Net Position For the 9 Month Period Ending March 31, 2020

		Current	Month Fiscal Year to Date				to Date		
	Actual	Budget	\$ Variance	% Variance	Actual	Budget	\$ Variance	% Variance	
Operating Revenues:									
Net Patient Service Revenues	\$ 12,969,001	\$ 12,429,276	\$ 539,724	4.34%	\$ 17,056,346	\$ 23,404,064	\$ (6,347,719)	-27.12%	
Other Revenue - DSH Revenue	-	-	-	0.00%	-	-	-	0.00%	
Other Revenues	8,048	45,746	(37,698)	-82.41%	22,977	58,425	(35,448)	-60.67%	
Total Operating Revenues	12,977,049	12,475,022	502,027	4.02%	17,079,323	23,462,489	(6,383,166)	-27.21%	
Operating Expenses:									
Salaries Wages	8,181,616	6,349,192	1,832,424	28.86%	9,939,218	11,684,200	(1,744,982)	-14.93%	
Benefits	2,881,142	2,306,080	575,062	24.94%	3,549,516	4,229,280	(679,764)	-16.07%	
Pension Expense	=	=	=	-	=	=	=	=	
Purchased Services	8,000,504	7,899,257	101,247	1.28%	10,412,271	14,889,906	(4,477,635)	-30.07%	
Physician Services	594,378	597,682	(3,305)	-0.55%	757,571	763,926	(6,356)	-0.83%	
Pharmaceuticals	1,349,071	650,301	698,770	107.45%	2,162,068	1,134,400	1,027,668	90.59%	
Medical Supplies	956,415	1,317,906	(361,491)	-27.43%	1,647,769	2,544,941	(897,172)	-35.25%	
Other Supplies	452,143	383,605	68,539	17.87%	684,087	749,364	(65,276)	-8.71%	
Utilities	9,085	14,795	(5,710)	-38.60%	14,475	27,862	(13,387)	-48.05%	
Insurance	· -	· =	-	0.00%	· -	-	-	0.00%	
Leases	32,438	88,655	(56,217)	-63.41%	39,177	139,151	(99,974)	-71.85%	
Other	36,961	9,502	27,458	288.97%	38,552	13,467	25,084	186.27%	
Total Operating Expenses	22,493,754	19,616,976	(2,876,777)	-14.66%	29,244,705	- 36,176,498	6,931,794	19.16%	
EBIDA	(9,516,705)	(7,141,954)	(2,374,751)	33.25%	(12,165,382)	(12,714,009)	548,627	-4.32%	
Depreciation	1,597,425	1,597,425	-	0.00%	3,194,850	3,194,850	-	0.00%	
Interest	1,151,637	1,151,637	-	0.00%	1,893,300	1,893,300	-	0.00%	
Operating Income (Loss)	(12,265,766)	(9,891,016)	(2,374,751)	24.01%	(17,253,531)	(17,802,159)	548,627	-3.08%	
Operating Margin	-94.52%	-79.29%			-101.02%	-75.87%			
NonOpeating Revenues (Expenses):									
Gifts and Grants	=	=	=	_	=	-	=	-	
Investment Income	=	=	=	_	=	-	=	-	
Other NonOperating Expenses	-	-	-	_	=	-	-	-	
Debt Issuance Costs		<u>-</u> _		-		<u> </u>		-	
Total NonOperating Revenues (Expenses)	-	-	-	0.00%	-	-	-	0.00%	
Change in Net Position	\$ (12,265,766)	\$ (9,891,016)	\$ (2,374,751)	24.01%	\$ (17,253,531)	\$ (17,802,159)	\$ 548,627	-3.08%	
Margin	-94.52%	-79.29%			-101.02%	-75.87%			

MEDICAL UNIVERSITY HOSPITAL AUTHORITY – Charleston Market

Notes to the Interim Financial Statements

COVID19 Expense Impact

Statement of Revenues, Expenses and Changes in Net Assets: YTD March 31, 2020 (Unaudited) and 2019 (Audited)

Actuals Compared to Budget

The Authority's March 2020 operating income was **below** budget by \$19,314,571 on a modified FASB basis. The roll-forward comparison below displays the major drivers of this favorable variance.

	Budget YTD Mar 2020		Actual YTD Mar 2020
Operating Income	\$ 16,354,074	[\$ (2,960,497)
Revenue \$4.4 million total favorable variance		7	7
		Favorable	
		(Unfavorable)	
Adjusted Discharges		8,699,594	
Inpatient Surgeries		(8,693,493)	
Outpatient Surgeries		(6,818,174)	
Transplant Procedures		11,081,184	
Case Mix Index	2.04	(1,178,294)	2.03
Retail Pharmacy		31,912,492	
Other Revenue		(11,273,077)	
COVID19 Revenue Loss		(22,341,588)	
Expenses \$23.8 million total unfavorable variance	ce		
		(Favorable)	
		Unfavorable	
	FTE/AOB CMI		FTE/AOB CMI
FTE per AOB CMI Adjusted	2.98	4,207,364	3.03
Salaries and Benefits rate variance		(20,419,662)	
Unfunded Pension expense		2,901,000	
Medical Supplies and Other Supplies (explained	l by volume)	2,540,016	
Medical Supplies and Other Supplies (not explain	ined by volume)	6,920,973	
Pharmaceuticals (explained by volume)		20,711,415	
Pharmaceuticals (not explained by volume)		15,124,848	
Physician Services		1,123,874	
Purchased Services		3,213,718	
Depreciation		(7,081,615)	
Interest		(3,499,450)	
Utilities, Insurance, Leases		(4,795,496)	

Revenue Explanation: March year-to-date adjusted discharges were below budget by 1.8%. Inpatient surgeries, outpatient surgeries, transplant procedures, and Case Mix Index were over (under) budget by (8.7%), (13.3%), 15.4%, and (0.4%), respectively. Retail pharmacy revenues are favorable by \$31.9 million. Other Revenue is below budget mainly due to a timing delay of information furnished to bill the 340B program. It is anticipated to be recouped by April 2020. Charity care and bad debt expenses were \$4.6 million unfavorable to budget.

2,804,744

MEDICAL UNIVERSITY HOSPITAL AUTHORITY – Charleston Market

Notes to the Interim Financial Statements

Expense Explanation: FTE per Adjusted Occupied Bed – Case Mix Adjusted was unfavorable to budget by 1.7%, which equates to 63 FTEs or \$4.2 million. The salary rate variance is \$19.5 million driven largely by the delayed opening of Shawn Jenkins.

Unfunded pension expense is over budget \$2.9 million. The recent actuarial study from PEBA resulted in a \$5.8 million unfavorable variance. This amount will be recognized on a pro-rata basis through June 2020.

Medical Supplies and Other supplies, not explained by volume, were \$8.2 million over budget year-to-date. The favorable activity and declining length of stay would be expected to drive a decrease in supply consumption.

Pharmaceuticals are over budget for the month and year, mainly due to growth in retail pharmacy. Retail pharmacy revenues, net of expenses, exceeded budget by \$7.0 million on a year-to-date basis.

Physician Services were under budget for the month and over budget year-to-date mainly due to the timing of expense related to Telehealth, locums support for Mental Health, and the value sharing payment from the prior year.

Purchased Services were under budget for the month and over budget year-to-date primarily driven by operational efficiencies budgeted and not fully occurring and from the timing of Telehealth contracted expenses.

The delay in Shawn Jenkins is an economic loss in delayed revenue and patients being cared for by MUSC. From a budget perspective, the delay is currently creating favorable budget impacts for interest, depreciation, and utilities.

Utilities, Insurance, Leases, and Other were favorable mainly due to lower utilities and employee travel expense than anticipated.

<u>Unusual and non-recurring items impacting current month earnings:</u> A summary of COVID19 impacts incurred through March 2020 are shown below:

COVID19 Revenue Loss	
Medical Admissions	\$ 3,129,623
Surgical Admissions	9,174,843
Outpatient Surgeries	2,636,421
Outpatient Visits	7,400,701
	\$ 22,341,588
COVID19 Expense Impacts	
Lab Supplies	\$ 1,227,357
Pharmacy Supplies	612,220
Operations/Emergency Preparedness	499,467
Mobile Draw Site	438,288
Information Technology Connectivity	27,412
	\$ 2,804,744
Net COVID19 Loss	\$ 25,146,332

Medical University Hospital Authority - Florence Market Consolidated

Statement of Revenues, Expenses and Change in Net Position For the 9 Month Period Ending March 31, 2020

		Curren	t Month					
	Actual	Budget	\$ Variance	% Variance	Actual	Budget	\$ Variance	% Variance
Operating Revenues:								
Net Patient Service Revenues	\$ 17,194,113	\$ 18,401,611	\$ (1,207,498)	-6.56%	\$ 176,937,325	\$ 168,349,734	\$ 8,587,591	5.10%
Other Revenue - DSH Revenue	494,944	506,179	(11,235)	-2.22%	5,381,926	4,488,190	893,736	19.91%
Other Revenues	227,548	102,798	124,750	121.35%	1,684,509	925,114	759,395	82.09%
Total Operating Revenues	17,916,605	19,010,589	(1,093,983)	-5.75%	184,003,759	173,763,038	10,240,721	5.89%
Operating Expenses:								
Salaries Wages	7,097,499	5,811,761	1,285,739	22.12%	59,451,407	52,522,728	6,928,680	13.19%
Benefits	2,841,400	2,152,024	689,375	32.03%	23,201,210	19,450,207	3,751,003	19.29%
Pension Expense	(956,971)	=	(956,971)	100.00%	(2,870,912)	=	(2,870,912)	100.00%
Purchased Services	2,886,254	2,147,753	738,501	34.38%	19,448,979	18,255,774	1,193,205	6.54%
Physician Services	863,295	605,155	258,140	42.66%	7,247,087	5,446,337	1,800,750	33.06%
Pharmaceuticals	1,728,232	1,102,330	625,903	56.78%	14,719,322	10,163,219	4,556,104	44.83%
Medical Supplies	2,180,687	995,125	1,185,562	119.14%	10,497,938	9,100,402	1,397,536	15.36%
Other Supplies	1,027,184	1,814,042	(786,858)	-43.38%	14,904,003	16,332,312	(1,428,309)	-8.75%
Utilities	218,347	371,174	(152,827)	-41.17%	3,083,398	3,339,361	(255,963)	-7.67%
Insurance	190,723	179,231	11,492	6.41%	744,754	1,612,638	(867,884)	-53.82%
Leases	442,059	177,866	264,193	148.53%	2,832,985	1,600,797	1,232,188	76.97%
Other	644,644	466,633	178,011	38.15%	5,221,619	4,199,562	1,022,057	24.34%
Physician Clinic Expense	1,969,262	1,301,440	667,822	51.31%	12,523,601	11,712,960	810,641	6.92%
MUHA Corporate	449,112	791,224	(342,111)	-43.24%	6,197,162	7,121,013	(923,851)	-12.97%
			(= :=/===/				(0.20,00.2)	
Total Operating Expenses	21,581,729	17,915,757	3,665,971	20.46%	177,202,554	- 160,857,310	16,345,244	10.16%
EBIDA	(3,665,123)	1,094,831	(4,759,954)	-434.77%	6,801,205	12,905,728	(6,104,523)	-47.30%
Depreciation	778,998	422,337	356,661	84.45%	2,923,610	3,464,906	(541,296)	-15.62%
Interest	433,402	327,984	105,418	32.14%	3,497,923	3,295,404	202,520	6.15%
interest	433,402	327,364	103,418	32.14/6	3,437,323	3,233,404	202,320	0.13/6
Operating Income (Loss)	(4,877,523)	344,510	(5,222,033)	-1515.78%	379,671	6,145,418	(5,765,747)	-93.82%
Operating Margin	-27.22%	1.81%			0.21%	3.54%		
IT Infrastructure Costs	2,101,253		2,101,253	100.00%	2,101,253		2,101,253	100.00%
Adjusted Operating Income (Loss)	(6,978,776)	344,510	(7,323,286)	-2125.71%	(1,721,582)	6,145,418	(7,867,000)	-128.01%
Adjusted Operating Margin	-38.95%	1.81%			-0.94%	3.54%		
NonOpeating Revenues (Expenses):								
Investment Income	8,364	-	8,364	100.00%	455,602	-	455,602	100.00%
Other NonOperating Expenses	-	(4,691)	4,691	100.00%	(592)	(42,223)	41,631	98.60%
Debt Issuance Costs				-	(811,077)		(811,077)	-100.00%
Total NonOperating Revenues (Expenses)	8,364	(4,691)	13,055	278.28%	(356,068)	(42,223)	(313,845)	-743.30%
Change in Net Position	\$ (6,970,412)	\$ 339,819	\$ (7,310,231)	-2151.21%	\$ (2,077,649)	\$ 6,103,195	\$ (8,180,845)	-134.04%
Margin	-38.90%	1.79%			-1.13%	3.51%		

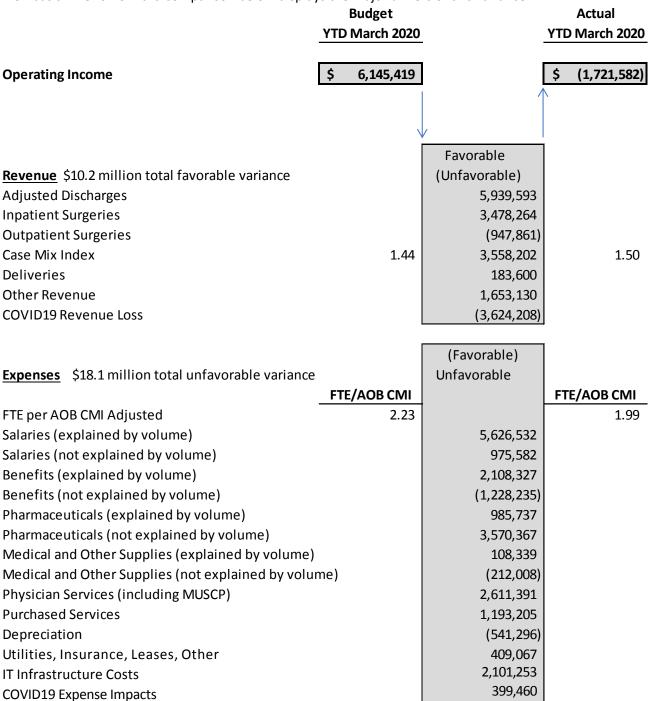
Medical University Hospital Authority - Florence Market

Notes to the Interim Financial Statements

Statement of Revenues, Expenses and Changes in Net Assets: YTD March 31, 2020 (Unaudited)

Actuals Compared to Budget

The Florence Division YTD March 2020 operating income was **unfavorable** to budget by \$7,867,000 on a FASB basis. The rollforward comparison below displays the major drivers of this variance.



Medical University Hospital Authority - Florence Market

Notes to the Interim Financial Statements continued

<u>Revenue Explanation:</u> March year-to-date net patient service revenue is favorable to budget by 5.10% driven by increased prior months' volumes in the market with Admissions favorable by 1,656 and Surgeries unfavorable by 65. Other revenues are favorable to budget due to rental revenue for Florence and Upper Payment Limit Medicaid revenue for the Mullins Nursing Home.

<u>Expense Explanation:</u> FTE per AOB CMI adjusted was favorable. Florence and Marion, hospitals only, are 123 FTE's above budget for the nine months period, due to the increased volume. Additionally, there is a wage rate variance due to overtime and agency usage increasing the amount paid to be higher than expected.

Benefits are higher than expected and currently being evaluated for improvement opportunities. Pension expense is negative due to an allocation of the unfunded pension costs YTD of \$2.9M for the division, based on the recent PEBA actuarial study.

Pharmaceuticals expense is starting to trend favorably related to volume. For the month of March, Pharmaceuticals are \$626K unfavorable for the entire division. Florence became 340B eligible in January 2020 with March actual savings of \$295K. Chemotherapy volume has increased significantly compared to prior year volumes.

Medical and Other supplies were slightly favorable year to date as Vizient rebates are now being allocated on a monthly basis.

Physician clinic expense from MUSCP is unfavorable to budget by \$811K.

Purchased Services is unfavorable to budget by \$1.2M, including \$633K from the Corporate allocation now being charged to appropriate cost centers and subaccounts.

Hospital based services exceeded expectations driven by a change in coverage for the Hospitalist contract of \$32K for the current month and \$230K year to date. In addition, the increased prior months surgical volume leads to additional Anesthesia coverage exceeding budget by \$563K at Florence.

Leases are unfavorable by \$1.2M primarily at Florence due to volume related increase in rentals of patient beds, various biomed equipment, and the Omnicell conversion. Other expense is unfavorable by \$1M mainly due to the accrual of property taxes payable for 2019 on Medical Malls A, B, and C due to their ownership through a for-profit company REIT LLC.

Medical University Hospital Authority - Florence Market

Notes to the Interim Financial Statements continued

A summary of COVID19 expense impacts incurred through March 2020 are shown below:

COVID19 Revenue Loss	
Medical Admissions	\$ 487,494
Surgical Admissions	1,103,301
Outpatient Surgeries	1,259,743
Outpatient Visits	 773,670
	\$ 3,624,208
COVID19 Expense Impacts	
Lab Supplies	\$ 1,178
Pharmacy Supplies	-
Operations/Emergency Preparedness	397,965
Mobile Draw Site	317
Information Technology Connectivity	
	\$ 399,460
Net COVID19 Loss	\$ 4,023,668

Medical University Hospital Authority - Lancaster Market Consolidated (including Edgewater Surgery Center)

Statement of Revenues, Expenses and Change in Net Position For the 9 Month Period Ending March 31, 2020

Actual Operating Revenues:		\$ Variance \$ 85,602	% Variance	Actual	Budget	\$ Variance	% Variance
		\$ 85.602					
, ,		\$ 85.602					
Net Patient Service Revenues \$ 9,243,48	0 453.174		0.93%	\$ 85,003,119	\$ 87,280,124	\$ (2,277,005)	-2.61%
Other Revenue - DSH Revenue 563,67		110,496	24.38%	5,424,548	4,078,564	1,345,985	33.00%
Other Revenues (44,08		(104,031)	-173.54%	1,466,184	341,530	1,124,654	329.30%
Total Operating Revenues 9,763,07	9,671,005	92,067	0.95%	91,893,851	91,700,218	193,633	0.21%
Operating Expenses:							
Salaries Wages 3,883,18	9 3,475,607	407,583	11.73%	32,908,803	31,517,823	1,390,980	4.41%
Benefits 1,523,07		157,043	11.50%	13,162,352	12,497,294	665,058	5.32%
Pension Expense (538,85		(538,851)	0.00%	(1,616,553)	-	(1,616,553)	0.00%
Purchased Services 1,488,55		338,617	29.45%	9,817,336	10,167,237	(349,901)	-3.44%
Physician Services 696,58		46,929	7.22%	6,545,247	5,916,872	628,374	10.62%
Pharmaceuticals 283,33		34,925	14.06%	1,954,321	2,183,802	(229,481)	-10.51%
Medical Supplies 1,179,03		612,962	108.28%	8,408,466	5,195,830	3,212,636	61.83%
• • • • • • • • • • • • • • • • • • • •							
Other Supplies 317,32		(108,934)	-25.56%	2,966,543	3,829,330	(862,787)	-22.53%
Utilities 197,05		(1,076)	-0.54%	1,704,891	1,783,132	(78,241)	-4.39%
Insurance 105,93		81,772	338.37%	337,204	217,498	119,706	55.04%
Leases 225,02		42,274	23.13%	1,717,290	1,678,537	38,753	2.31%
Other 250,04		(2,418)	-0.96%	2,734,231	2,272,205	462,026	20.33%
Physician Clinic Expense 720,41	,	289,460	67.17%	5,164,848	3,878,559	1,286,289	33.16%
MUHA Corporate 133,07	0 321,259	(188,189)	-58.58%	3,028,960	2,891,333	137,627	4.76%
Total Operating Expenses 10,463,78	9,291,692	1,172,096	12.61%	88,833,939	84,029,452	4,804,487	5.72%
EBIDA (700,71	6) 379,313	(1,080,029)	-284.73%	3,059,911	7,670,765	(4,610,854)	-60.11%
Depreciation 502,86	9 304,790	198,079	64.99%	2,879,039	2,694,587	184,452	6.85%
		,		, ,			
Interest 127,76	0 184,998	(57,239)	-30.94% 0.00%	1,088,719	1,858,763	(770,044)	-41.43%
Operating Income (Loss) (1,331,34	5) (110,476)	(1,220,869)	-1105.10%	(907,846)	3,117,415	(4,025,262)	-129.12%
Operating Margin -13.64	% -1.14%			-0.99%	3.40%		
IT Infrastructure Costs 815,93	8 -	815,938	100.0%	815,938		815,938	100.00%
Adjusted Operating Income (Loss) (2,147,28	3) (110,476)	(2,036,807)	-1843.66%	(1,723,784)	3,117,415	(4,841,200)	-155.30%
Adjusted Operating Margin -21.99	% -1.14%			-1.88%	3.40%		
Other NonOperating Expenses (32	9) (8,484)	8,155	96.12%	(10,778)	(76,357)	65,579	85.88%
Debt Issuance Costs	<u> </u>		0.00%	(489,153)		(489,153)	-100.00%
Total NonOperating Revenues (Expenses) 2,91	9 (9,920)	12,839	129.42%	(290,228)	(89,282)	(200,946)	-225.07%
Change in Net Position (2,144,36	5) (120,396)	(2,023,968)	-1681.09%	(2,014,012)	3,028,134	(5,042,146)	-166.51%
Margin -22.0	% -1.2%	-20.7%		-2.2%	3.3%	-5.5%	

Medical University Hospital Authority – Lancaster Market (including Edgewater Surgery Center)

Notes to the Interim Financial Statements

Statement of Revenues, Expenses and Changes in Net Assets: YTD March 31, 2020 (Unaudited)

Actuals Compared to Budget

The Lancaster Division YTD March 2020 operating income was **below** budget by \$4,841,200 on a modified FASB basis. The rollforward comparison below displays the major drivers of this variance.

	Budget YTD March 2020		Actual YTD March 2020
Operating Income	\$ 3,117,415		\$ (1,723,634)
Revenue \$194 thousand total unfavorable variance Adjusted Discharges Inpatient Surgeries Outpatient Surgeries Case Mix Index Other Revenue COVID19 Revenue Loss	1.25	Favorable (Unfavorable) (17,824) (897,373) (703,558) 1,461,493 2,143,618 (2,180,139)	1.29
Expenses \$5.0 million total unfavorable variance	FTE/AOB CMI	(Favorable) Unfavorable	FTE/AOB CMI
Salaries rate variance Benefits rate variance Pharmaceuticals (explained by volume) Pharmaceuticals (not explained by volume) Medical Supplies and Other Supplies (explained by Medical Supplies and Other Supplies (not explaine Physician Services Purchased Services Depreciation Utilities, Insurance, Leases, Other Expenses IT Infrastructure costs COVID19 Expense Impact	0.31	(2,446,832) 3,837,812 (951,495) (198,031) (31,450) (884,783) 3,168,266 1,914,664 (349,901) 184,452 (90,174) 815,938 66,366	0.30

Revenue Explanation: March year-to-date net patient revenue is unfavorable by 2.6%. Adjusted discharges were unfavorable to budget by (9.1%). Inpatient surgeries and outpatient surgeries were unfavorable to budget by (34.5%) and (27.4%) respectively. Other Revenue is favorable \$2.4 million mainly due to Upper Payment Limit Medicaid amounts of \$1.2 million and revenues from the Ambulatory Surgery Center.

Medical University Hospital Authority - Lancaster Market

COVID19 Revenue Loss

Mobile Draw Site

Information Technology Connectivity

Notes to the Interim Financial Statements continued

<u>Expense Explanation:</u> FTE per AOB was favorable by \$2.5 million. Additionally, there is a wage rate variance increasing the amount paid higher than expected and flexing of staff.

Benefits are higher than expected and currently being evaluated for improvement opportunities. Pension expense is negative due to an allocation of the unfunded pension costs in February of \$1.6 million, based on the recent PEBA actuarial study.

Pharmaceuticals are favorable by \$229k and Medical and other supplies are unfavorable by \$2.4 million mainly due to improved surgery volume and acuity at Chester (orthopedic and vascular surgery) and a significant increase in wound care supply usage.

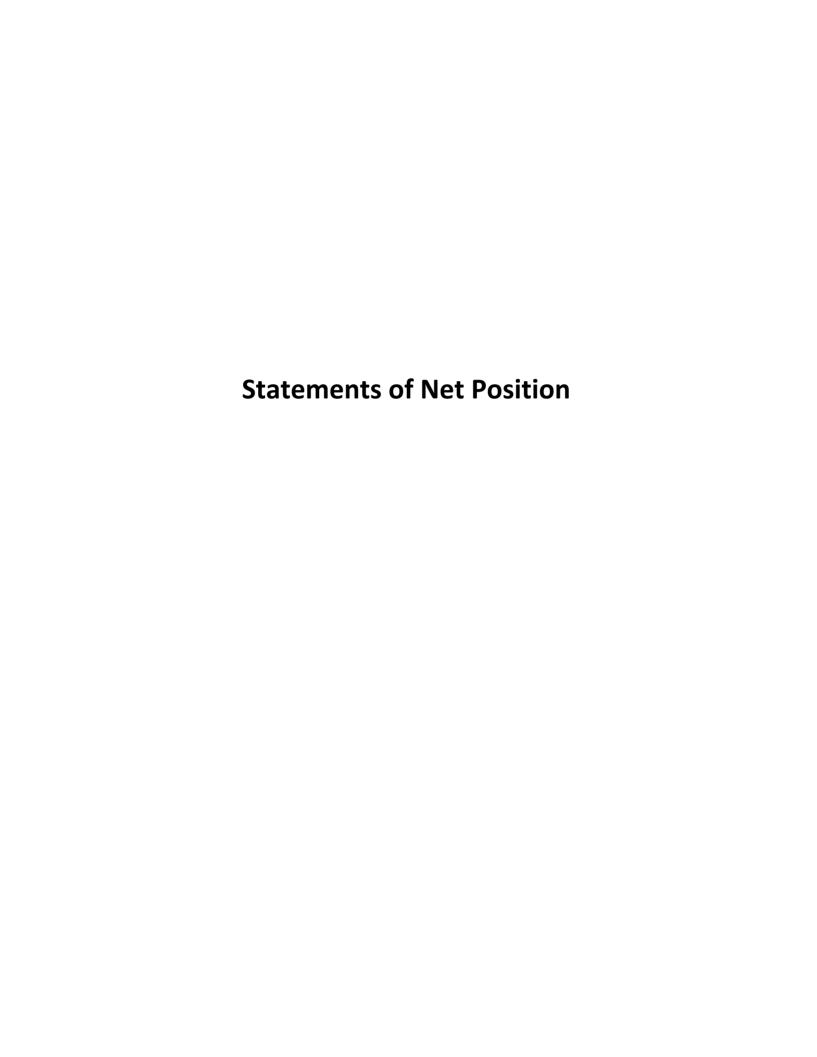
Physician Services are unfavorable by \$1.9 million mainly due to the unfavorable physician clinic expense variance of \$1.3 million. Purchased services are favorable by \$.3 million due to lower than anticipated repair expenses. Utilities, Insurance, Leases and Other are favorable by \$0.1 million, mainly due to lower interest expense than anticipated.

<u>Unusual and non-recurring items impacting current month earnings:</u> A summary of COVID19 impacts incurred through March 2020 are shown below:

Medical Admissions	\$ 218,014
Surgical Admissions	545,035
Outpatient Surgeries	763,048
Outpatient Visits	 654,042
	\$ 2,180,139
COVID19 Expense Impacts	
Lab Supplies	\$ -
Pharmacy Supplies	-
Operations/Emergency Preparedness	16,810

	Y	00,500
Net COVID19 Loss	\$	2,246,505

49,556



Medical University Hospital Authority - Consolidated

Statements of Net Position March 31, 2020 and June 30, 2019

Current Assets:	Assets and Deferred Outflows		At 3/31/2020 (unaudited)	F	YE 06/30/2019 (audited)
Cash Restricted for Capital Projects and Major Programs 1,251,603 Investments Restricted for Capital Projects and Major Programs 22,60,317 40,100,590 Patient Accounts Receivable, Net of Allowance for Uncollecible 296,986,678 283,990,231 Accounts of approximately \$170,000,000 and \$131,300,000 56,27,125 16,611,442 Due from Diont Ventures and Partnerships 25,1113 2,778,192 Due from Diont Ventures and Partnerships 25,1113 2,778,192 Due from Diont Ventures and Partnerships 5,900,780,005 875,673,048 Royal Partnerships 5,900,780,005 875,673,048 Royal Partnerships 1,2570,428 80,212,995 Royal Partnerships 1,2570,428 Royal Partnerships 1,256,791 1,366,791 1,366,791 1,366,791 1,366,791 1,366,791 Royal Partnerships 1,256,791 1,366,791 1,366,791 Royal Partnerships 1,256,791 1,366,791 Royal Partnerships 1,256,791 1,366,791 Royal Partnerships 1,256,791 1,366,791 Royal Partnerships 1,367,911 Royal Partnerships 1,366,791 Royal Partnerships 1,366,791,797 Royal Partnerships 1,366,792,139 Royal Partnerships 1,366,372,139 Royal Partnerships 1,496,199 1,890,331 Royal Partnerships 1,496,199 1,890,331 Royal Partnerships 1,496,199 1,890,331 Royal Partnerships 1,496,199 1,890,331 Royal Partnerships 1,367,397 5,803,000 Royal Partnerships 1,367,397 5,803,000 Royal Partnerships 1,367,397 5,803,000 Royal Partnerships 1,367,397 1,300,000 Royal Partnerships 1,367,397 1,367,397 1,367,397 1,367,397 1,367,397 1,	Current Assets:				
Investments Unrestricted April A	·	\$	319,930,831	\$	
Prestrements Restricted for Capital Projects and Major Programs 22,260,317 283,090,231 Accounts Receivable, Net of Allowance for Uncollectible 296,886,678 283,090,231 Accounts of approximately \$170,800,000 and \$113,300,000 6,627,125 16,611,442 2.778,192 Due from Dinit Ventures and Partnerships 251,113 2.278,192 Due from Dinit Ventures and Partnerships 251,113 2.278,192 Due from Dinit Ventures and Partnerships 8,790,478,095 \$875,673,048 Account Partnerships 1,2570,428 Account Partnerships 1,2570,428 Account Partnerships 1,256,791 1,356,7			2 851 603		-
Patient Accounts Receivable, Net of Allowance for Uncollectible Accounts of approximately \$17,080,000 and \$113,300,000					40 100 590
Due from Third-Party Payors 6,622,125 16,611,426 Due from Joint Ventures and Partnerships 251,113 2,278,192 Due from Joint Ventures and Partnerships - Restricted 121,570,428 80,212,895 Other Current Assets \$790,478,095 \$875,673,048 Investments Held by Trustees Under Indenture Agreements \$1,356,791 1,356,791 Investments In Joint Ventures and Partnerships \$1,556,791 4,933,893 Note Receivable \$6,587,221 7,030,205 Capital Assets \$5,587,221 7,030,205 Capital Assets, Net \$992,750,487 \$58,201,977 Total Assets \$1,852,977,777 \$1,904,018,213 Deferred Outflows \$1,852,977,777 \$1,904,018,213 Current Installments of Long-Term Debt \$1,007,258 \$2,090,390,392 Current Installments of Long-Term Debt \$1,007,258 \$2,604,2560 Current Installments of Capital Lease Obligations \$6,125,552 \$5,06,396 Current Installments of Notes Payable \$1,367,397 \$5,803,000 Due to Joint Ventures and Partnerships \$2,170,425 \$76,26,396 <t< td=""><td>Patient Accounts Receivable, Net of Allowance for Uncollectible</td><td></td><td></td><td></td><td></td></t<>	Patient Accounts Receivable, Net of Allowance for Uncollectible				
Due from Joint Ventures and Partnerships - Restricted 251,113 2,278,192 Other Current Assets 121,570,428 80,212,895 Total Current Assets 790,478,095 \$ 875,673,048 Investments Held by Trustees Under Indenture Agreements \$ 61,805,183 \$ 56,822,214 Investments in Joint Ventures and Partnerships 1,356,791 1,356,791 Note Receivable 4,933,983 Other Non-Current Assets 6,587,221 7,030,205 Capital Assets, Net 992,750,487 958,201,972 Total Assets and Deferred Outflows \$ 1,786,35,857 \$ 1,904,018,213 Deferred Outflows \$ 1,786,35,857 \$ 1,862,71,392 Liabilities. Current Installments of Long-Term Debt \$ 1,007,258 \$ 2,090,390,352 Liabilities. Current Installments of Notes Payable 1,496,159 1,890,331 Current Installments of Notes Payable 1,496,159 1,890,331 Short-Term Debt \$ 1,007,258 \$ 2,604,256 Current Installments of Notes Payable 1,496,159 1,890,331 <tr< td=""><td></td><td></td><td>6 627 125</td><td></td><td>16 611 442</td></tr<>			6 627 125		16 611 442
Due from Joint Ventures and Partnerships - Restricted Other Current Assets					
Other Current Assets 121,570,428 80,212,895 Total Current Assets 790,478,095 \$ 875,673,048 Investments Held by Trustees Under Indenture Agreements \$ 61,805,183 \$ 56,822,214 Investments in Joint Ventures and Partnerships 1,356,791 1,356,791 Note Receivable 4,933,839 Other Non-Current Assets 6,587,221 7,030,005 Capital Assets, Net 992,750,487 958,201,972 Total Assets \$ 1,852,977,777 \$ 1,904,018,213 Deferred Outflows \$ 178,635,857 \$ 186,372,139 Current Installments of Completered Dutflows \$ 2,031,613,634 \$ 2,090,390,352 Current Installments of Copital Lease Obligations \$ 5,12,552 \$ 5,706,396 Current Installments of Copital Lease Obligations \$ 5,512,552 \$ 5,706,396 Current Installments of Notes Payable 1,496,159 1,890,331 Short-Term Debt \$ 31,007,258 \$ 2,604,256 Current Installments of Notes Payable \$ 1,336,7397 \$ 8,800,200 Due to Related Parties \$ 13,367,397 \$ 8,800,200 Due to Related P	·		251,115		
Investments Held by Trustees Under Indenture Agreements \$ 61,805,183 \$ 56,822,214 Investments in Joint Ventures and Partnerships 1,356,791 1,356,791 Note Receivable - 4,933,983 Other Non-Current Assets 6,587,221 7,030,205 Capital Assets, Net 992,750,487 958,201,972 Total Assets \$ 1,852,977,777 \$ 1,904,018,213 Deferred Outflows \$ 178,635,857 \$ 186,372,139 Total Assets and Deferred Outflows \$ 2,031,613,634 \$ 2,090,390,352 Liabilities, Deferred Inflows and Net Position Current Installments of Long-Term Debt \$ 31,007,258 \$ 2,6042,560 Current Installments of Capital Lease Obligations \$ 6,512,552 5,706,396 Current Installments of Notes Payable \$ 1496,159 1,890,331 Short-Term Debt \$ 55,000,000 120,000,000 Due to Related Parties \$ 13,367,397 5,803,020 Due to Joint Ventures and Partnerships \$ 2,170,435 5,803,020 Due to Joint Ventures and Partnerships \$ 99,046,182 150,819,942 Accounts Payable \$ 99,046,182 150,819,942 Accured Payroll, Withholdings and Benefits \$ 937,16,557 98,552,784 Other Accrued Expenses \$ 18,815,950 20,334,212 Unearned Revenue \$ 702,432,548 \$ 678,593,541 Capital Lease Obligations \$ 322,834,121 \$ 429,149,245 Long-Term Debt \$ 702,432,548 \$ 678,593,541 Capital Lease Obligations \$ 69,597,329 69,488,434 Notes Payable \$ 3,114,291 4,241,177 Net Pension Liability \$ 811,561,185 794,610,858 Notes Payable \$ 3,114,291 4,241,177 Net Pension Liability \$ 687,807,370 676,557,370 Total Liabilities and Deferred Inflows \$ 2,659,223,710 \$ 2,713,671,556 Deferred Inflows \$ 6,897,346,844 \$ 2,652,640,625 Deferred Inflows \$ 6,897,346,844 \$ 2,652,640,625 Deferred Inflows \$ 183,002,275 \$ 119,771,430 Restricted \$ 10,402,402,402,402,402,402,402,402,402,40	·		121,570,428		
Note Receivable	Total Current Assets	\$	790,478,095	\$	875,673,048
Note Receivable	Investments Held by Trustees Under Indenture Agreements	Ś	61.805.183	Ś	56.822.214
Note Receivable Other Non-Current Assets Other Non-Current Assets (Sapital Assets, Net 992,750,487 (582,0),972 4,933,983 (582,0),972 Total Assets (Sapital Assets (Sapital Assets (Sapital Assets (Sapital Assets)) \$1,852,977,777 (Sapital) \$1,904,018,213 Deferred Outflows \$1,786,635,857 (Sapital) \$1,863,72,139 Current Liabilities. Current Liabilities. Current Installments of Long-Term Debt \$31,007,258 (Sapital Lease Obligations (Sapital Lease Obligations) \$5,125,552 (Sapital Lease Obligations (Sapital Lease Obligations) \$6,121,552 (Sapital Lease Obligations) \$6,121,552 (Sapital Lease Obligations) \$1,367,397 (Sapital Lease Obligations) \$6,121,552 (Sapital Lease Obligations) \$6,122,154 (Sapital Lease Obligations) \$6,122,154 (Sapital Lease Obligations) \$6,123,145,155 (Sapital Lease Obligations) \$6,123,145,145 (Sapital		Y		7	
Other Non-Current Assets Capital Assets, Net 6,587,221 992,750,487 9958,201,972 7,030,205 958,201,972 Total Assets \$ 1,852,977,777 \$ 1,904,018,213 Deferred Outflows \$ 2,031,613,634 \$ 2,090,390,352 Liabilities, Deferred Inflows and Net Position Current Liabilities: Current Installments of Long-Term Debt \$ 31,007,258 \$ 26,042,569 Current Installments of Capital Lease Obligations 6,512,552 5,706,396 Current Installments of Notes Payable 1,496,159 1,890,310 Current Debt 5,500,000 120,000,000 Due to Related Parties 1,33,67,397 5,803,202 Due to Joint Ventures and Partnerships 2,170,435 150,819,942 Accounts Payable 99,046,182 150,819,942 Accounts Payable 99,046,182 150,819,942 Accounts Payable 93,716,557 98,552,784 Other Accrued Expenses 18,815,950 20,334,212 Unearned Revenue 1,701,631 2,0334,212 Long-Term Debt \$ 702,432,548 \$ 678,593,541 Capital Lease Obligat	•		1,550,751		
Capital Assets, Net 992,750,487 958,201,972 Total Assets \$ 1,852,977,777 \$ 1,904,018,213 Deferred Outflows \$ 178,635,857 \$ 186,372,139 Total Assets and Deferred Outflows \$ 2,031,613,634 \$ 2,090,390,352 Current Liabilities: Current Installments of Long-Term Debt \$ 31,007,258 \$ 26,042,560 Current Installments of Capital Lease Obligations 6,512,552 5,706,393 Current Installments of Notes Payable 1,496,159 1,890,331 Short-Term Debt 55,000,000 120,000,000 Due to Joint Ventures and Partnerships 2,170,435 - Accoult Spayable 99,046,182 150,819,942 Accounts Payable 99,046,182 150,819,942 Accounts Payable 99,046,182 150,819,942 Accounts Payable 99,046,182 150,819,942 Other Accrued Expenses 18,815,950 20,334,211 Unearned Revenue 1,701,631 5 Long-Term Debt 5,702,432,548 678,593,354 Canjtal Liabilities 69,597,329 <td></td> <td></td> <td>6 507 221</td> <td></td> <td></td>			6 507 221		
Total Assets \$ 1,852,977,777 \$ 1,904,018,213					
Total Assets and Deferred Outflows \$ 178,635,857 \$ 186,372,139				_	
Total Assets and Deferred Outflows \$ 2,031,613,634 \$ 2,090,390,352					
Liabilities, Deferred Inflows and Net Position Current Liabilities: Current Installments of Long-Term Debt \$ 31,007,258 \$ 26,042,560 Current Installments of Capital Lease Obligations 6,512,552 5,706,396 Current Installments of Notes Payable 1,496,159 1,890,331 Short-Term Debt 55,000,000 120,000,000 Due to Related Parties 13,367,397 5,803,020 Due to Joint Ventures and Partnerships 2,170,435 - Accounts Payable 99,046,182 150,819,942 Accounts Payable 99,046,182 150,819,942 Accrued Payroll, Withholdings and Benefits 93,716,557 98,552,784 Other Accrued Expenses 18,815,950 20,334,212 Unearned Revenue 1,701,631 - Total Current Liabilities \$ 322,834,121 \$ 429,149,245 Capital Lease Obligations 69,597,329 69,488,434 Notes Payable 3,114,291 4,241,177 Net Pension Liability 811,561,185 794,610,858 Net OPEB Liabilities and Deferred Inflows \$ 61,876,866	Deferred Outflows	\$	1/8,635,85/	<u>\$</u>	186,372,139
Current Liabilities: Current Installments of Long-Term Debt \$ 31,007,258 \$ 26,042,560 Current Installments of Capital Lease Obligations 6,512,552 5,706,396 Current Installments of Notes Payable 1,496,159 1,890,331 Short-Term Debt 55,000,000 120,000,000 Due to Related Parties 13,367,397 5,803,020 Due to Joint Ventures and Partnerships 2,170,435 150,819,942 Accounts Payable 99,046,182 150,819,942 Accrued Payroll, Withholdings and Benefits 93,716,557 98,552,784 Other Accrued Expenses 18,815,950 20,334,212 Unearned Revenue 1,701,631 20,334,212 Total Current Liabilities \$ 322,834,121 \$ 429,149,245 Long-Term Debt \$ 702,432,548 \$ 678,593,541 Capital Lease Obligations 69,597,329 69,488,434 Notes Payable 3,114,291 4,241,177 Net Pension Liability 811,561,185 794,610,858 Net OPEB Liability 687,807,370 676,557,370 Total Liabilities and Deferred Inflows \$ 2,659,223,710<	Total Assets and Deferred Outflows	\$	2,031,613,634	\$	2,090,390,352
Current Installments of Long-Term Debt \$ 31,007,258 \$ 26,042,560 Current Installments of Capital Lease Obligations 6,512,552 5,706,396 Current Installments of Notes Payable 1,496,159 1,890,331 Short-Term Debt 55,000,000 120,000,000 Due to Related Parties 13,367,397 5,803,020 Due to Joint Ventures and Partnerships 2,170,435 150,819,942 Accounts Payable 99,046,182 150,819,942 Accrued Payroll, Withholdings and Benefits 93,716,557 98,552,784 Other Accrued Expenses 18,815,950 20,334,212 Unearned Revenue 1,701,631 - Total Current Liabilities \$ 322,834,121 \$ 429,149,245 Long-Term Debt \$ 702,432,548 \$ 678,593,541 Capital Lease Obligations 69,597,329 69,488,434 Notes Payable 31,14,291 4,241,177 Net Pension Liability 811,561,185 794,610,858 Net OPEB Liabilities \$ 2,597,346,844 \$ 2,652,640,625 Deferred Inflows \$ 61,876,866 \$ 61,030,931	Liabilities, Deferred Inflows and Net Position				
Current Installments of Capital Lease Obligations 6,512,552 5,706,396 Current Installments of Notes Payable 1,496,159 1,890,331 Short-Term Debt 55,000,000 120,000,000 Due to Related Parties 13,367,397 5,803,020 Due to Joint Ventures and Partnerships 2,170,435 - Accounts Payable 99,046,182 150,819,942 Accrued Payroll, Withholdings and Benefits 93,716,557 98,552,784 Other Accrued Expenses 18,815,950 20,334,212 Unearned Revenue 1,701,631 - Total Current Liabilities \$ 322,834,121 \$ 429,149,245 Long-Term Debt \$ 702,432,548 \$ 678,593,541 Capital Lease Obligations 69,597,329 69,488,434 Notes Payable 3,114,291 4,241,177 Net Pension Liability 811,561,185 794,610,858 Net OPEB Liability 687,807,370 676,557,370 Total Liabilities and Deferred Inflows \$ 2,597,346,844 \$ 2,652,640,625 Deferred Inflows \$ 183,002,275 \$ 119,771,430 Restrict	Current Liabilities:				
Current Installments of Capital Lease Obligations 6,512,552 5,706,396 Current Installments of Notes Payable 1,496,159 1,890,331 Short-Term Debt 55,000,000 120,000,000 Due to Related Parties 13,367,397 5,803,020 Due to Joint Ventures and Partnerships 2,170,435 - Accounts Payable 99,046,182 150,819,942 Accrued Payroll, Withholdings and Benefits 93,716,557 98,552,784 Other Accrued Expenses 18,815,950 20,334,212 Unearned Revenue 1,701,631 - Total Current Liabilities \$ 322,834,121 \$ 429,149,245 Long-Term Debt \$ 702,432,548 \$ 678,593,541 Capital Lease Obligations 69,597,329 69,488,434 Notes Payable 3,114,291 4,241,177 Net Pension Liability 811,561,185 794,610,858 Net OPEB Liability 687,807,370 676,557,370 Total Liabilities and Deferred Inflows \$ 2,597,346,844 \$ 2,652,640,625 Deferred Inflows \$ 183,002,275 \$ 119,771,430 Restrict	Current Installments of Long-Term Debt	\$	31,007,258	\$	26,042,560
Current Installments of Notes Payable 1,496,159 1,890,331 Short-Term Debt 55,000,000 120,000,000 Due to Related Parties 13,367,397 5,803,020 Due to Joint Ventures and Partnerships 2,170,435 - Accounts Payable 99,046,182 150,819,942 Accrued Payroll, Withholdings and Benefits 93,716,557 98,552,784 Other Accrued Expenses 18,815,950 20,334,212 Unearned Revenue 1,701,631 - Total Current Liabilities \$ 322,834,121 \$ 429,149,245 Long-Term Debt \$ 702,432,548 \$ 678,593,541 Capital Lease Obligations 69,597,329 69,488,434 Notes Payable 3,114,291 4,241,177 Net Pension Liability 811,561,185 794,610,858 Net OPEB Liabilities \$ 2,597,346,844 \$ 2,652,640,625 Deferred Inflows \$ 61,876,866 \$ 61,030,931 Total Liabilities and Deferred Inflows \$ 2,659,223,710 \$ 2,713,671,556 Net Investment in Capital Assets \$ 183,002,275 \$ 119,771,430 Restricte	=				
Short-Term Debt 55,000,000 120,000,000 Due to Related Parties 13,367,397 5,803,020 Due to Joint Ventures and Partnerships 2,170,435 - Accounts Payable 99,046,182 150,819,942 Accrued Payroll, Withholdings and Benefits 93,716,557 98,552,784 Other Accrued Expenses 18,815,950 20,334,212 Unearned Revenue 1,701,631 - Total Current Liabilities \$ 322,834,121 \$ 429,149,245 Long-Term Debt \$ 702,432,548 \$ 678,593,541 Capital Lease Obligations 69,597,329 69,488,434 Notes Payable 3,114,291 4,241,177 Net Position: 81,561,185 794,610,858 Net OPEB Liability 687,807,370 676,557,370 Total Liabilities and Deferred Inflows \$ 2,597,346,844 \$ 2,652,640,625 Deferred Inflows \$ 61,876,866 \$ 61,030,931 Total Liabilities and Deferred Inflows \$ 2,659,223,710 \$ 2,713,671,556 Net Position: \$ 183,002,275 \$ 119,771,430 Restricted \$ 10,0	· · · · · · · · · · · · · · · · · · ·				
Due to Related Parties 13,367,397 5,803,020 Due to Joint Ventures and Partnerships 2,170,435 - Accounts Payable 99,046,182 150,819,942 Accrued Payroll, Withholdings and Benefits 99,746,557 98,552,784 Other Accrued Expenses 18,815,950 20,334,212 Unearned Revenue 1,701,631 - Total Current Liabilities \$ 322,834,121 \$ 429,149,245 Long-Term Debt \$ 702,432,548 \$ 678,593,541 Capital Lease Obligations 69,597,329 69,488,434 Notes Payable 3,114,291 4,241,177 Net Pension Liability 811,561,185 794,610,858 Net OPEB Liability 687,807,370 676,557,370 Total Liabilities \$ 2,597,346,844 \$ 2,652,640,625 Deferred Inflows \$ 61,876,866 \$ 61,030,931 Total Liabilities and Deferred Inflows \$ 2,659,223,710 \$ 2,713,671,556 Net Investment in Capital Assets \$ 183,002,275 \$ 119,771,430 Restricted Under Indenture Agreements 8,489,635 13,292,166	•				
Due to Joint Ventures and Partnerships 2,170,435 1-2,181,942 Accounts Payable 99,046,182 150,819,942 Accrued Payroll, Withholdings and Benefits 93,716,557 98,552,784 Other Accrued Expenses 18,815,950 20,334,212 Unearned Revenue 1,701,631 - Total Current Liabilities \$ 322,834,121 \$ 429,149,245 Long-Term Debt \$ 702,432,548 \$ 678,593,541 Capital Lease Obligations 69,597,329 69,488,434 Notes Payable 3,114,291 4,241,177 Net Persion Liability 811,561,185 794,610,858 Net OPEB Liability 687,807,370 676,557,370 Total Liabilities \$ 2,597,346,844 \$ 2,652,640,625 Deferred Inflows \$ 61,876,866 \$ 61,030,931 Total Liabilities and Deferred Inflows \$ 2,659,223,710 \$ 2,713,671,556 Net Investment in Capital Assets \$ 183,002,275 \$ 119,771,430 Restricted Under Indenture Agreements 61,805,183 56,822,214 Expendable for: Capital Projects 8,489,635					
Accounts Payable 99,046,182 150,819,942 Accrued Payroll, Withholdings and Benefits 93,716,557 98,552,784 Other Accrued Expenses 1,8,815,950 20,334,212 Unearned Revenue 1,701,631 - Total Current Liabilities \$ 322,834,121 \$ 429,149,245 Long-Term Debt \$ 702,432,548 \$ 678,593,541 Capital Lease Obligations 69,597,329 69,488,434 Notes Payable 3,114,291 4,241,177 Net Pension Liability 811,561,185 794,610,858 Net OPEB Liability 687,807,370 676,557,370 Total Liabilities \$ 2,597,346,844 \$ 2,652,640,625 Deferred Inflows \$ 61,876,866 \$ 61,030,931 Total Liabilities and Deferred Inflows \$ 2,659,223,710 \$ 2,713,671,556 Net Investment in Capital Assets \$ 183,002,275 \$ 119,771,430 Restricted Under Indenture Agreements 61,805,183 56,822,214 Expendable for: Capital Projects 8,489,635 13,292,166 Major Programs 35,789,378 29,285,639 </td <td></td> <td></td> <td></td> <td></td> <td>-</td>					-
Accrued Payroll, Withholdings and Benefits Other Accrued Expenses Other Accrued Expenses Unearned Revenue 93,716,557 18,815,950 20,334,212 20,334,212 1,701,631 Unearned Revenue 1,815,950 20,334,212 1,701,631 2,034,212 1,701,631 Total Current Liabilities \$ 322,834,121 \$ 429,149,245 Long-Term Debt Capital Lease Obligations \$ 702,432,548 5678,593,541 69,597,329 69,488,434 69,597,329 69,488,434 69,597,329 69,488,434 69,597,329 69,488,434 69,581 61,429 61,0858 61,085,888 687,807,370 676,557,370 Net Pension Liability 811,561,185 794,610,858 794,610	·				150.819.942
Other Accrued Expenses Unearned Revenue 18,815,950 1,701,631 20,334,212 Total Current Liabilities \$ 322,834,121 \$ 429,149,245 Long-Term Debt Capital Lease Obligations \$ 702,432,548 \$ 678,593,541 Notes Payable 3,114,291 4,241,177 Net Pension Liability 811,561,185 794,610,858 Net OPEB Liability 687,807,370 676,557,370 Total Liabilities \$ 2,597,346,844 \$ 2,652,640,625 Deferred Inflows \$ 61,876,866 \$ 61,030,931 Total Liabilities and Deferred Inflows \$ 2,659,223,710 \$ 2,713,671,556 Net Investment in Capital Assets \$ 183,002,275 \$ 119,771,430 Restricted Under Indenture Agreements 61,805,183 56,822,214 Expendable for: Capital Projects 8,489,635 13,292,166 Major Programs 35,789,378 29,285,639 Unrestricted (deficit) (916,696,547) (842,452,653) Total Net Position \$ (627,610,076) \$ (623,281,204)	•				
Unearned Revenue 1,701,631 ————————————————————————————————————					
Long-Term Debt \$ 702,432,548 \$ 678,593,541 Capital Lease Obligations 69,597,329 69,488,434 Notes Payable 3,114,291 4,241,177 Net Pension Liability 811,561,185 794,610,858 Net OPEB Liability 687,807,370 676,557,370 Total Liabilities \$ 2,597,346,844 \$ 2,652,640,625 Deferred Inflows \$ 61,876,866 \$ 61,030,931 Total Liabilities and Deferred Inflows Net Position: \$ 2,659,223,710 \$ 2,713,671,556 Net Investment in Capital Assets \$ 183,002,275 \$ 119,771,430 Restricted Under Indenture Agreements 61,805,183 56,822,214 Expendable for: \$ 8,489,635 13,292,166 Major Programs 35,789,378 29,285,639 Unrestricted (deficit) (916,696,547) (842,452,653) Total Net Position \$ (623,281,204)	·				
Capital Lease Obligations 69,597,329 69,488,434 Notes Payable 3,114,291 4,241,177 Net Pension Liability 811,561,185 794,610,858 Net OPEB Liability 687,807,370 676,557,370 Total Liabilities \$ 2,597,346,844 \$ 2,652,640,625 Deferred Inflows \$ 61,876,866 \$ 61,030,931 Total Liabilities and Deferred Inflows \$ 2,659,223,710 \$ 2,713,671,556 Net Position: Net Investment in Capital Assets \$ 183,002,275 \$ 119,771,430 Restricted Under Indenture Agreements 61,805,183 56,822,214 Expendable for: Capital Projects 8,489,635 13,292,166 Major Programs 35,789,378 29,285,639 Unrestricted (deficit) (916,696,547) (842,452,653) Total Net Position \$ (627,610,076) \$ (623,281,204)	Total Current Liabilities	\$	322,834,121	\$	429,149,245
Capital Lease Obligations 69,597,329 69,488,434 Notes Payable 3,114,291 4,241,177 Net Pension Liability 811,561,185 794,610,858 Net OPEB Liability 687,807,370 676,557,370 Total Liabilities \$ 2,597,346,844 \$ 2,652,640,625 Deferred Inflows \$ 61,876,866 \$ 61,030,931 Total Liabilities and Deferred Inflows \$ 2,659,223,710 \$ 2,713,671,556 Net Position: Net Investment in Capital Assets \$ 183,002,275 \$ 119,771,430 Restricted Under Indenture Agreements 61,805,183 56,822,214 Expendable for: Capital Projects 8,489,635 13,292,166 Major Programs 35,789,378 29,285,639 Unrestricted (deficit) (916,696,547) (842,452,653) Total Net Position \$ (627,610,076) \$ (623,281,204)	Long-Term Deht	¢	702 422 548	¢	678 503 5/11
Notes Payable 3,114,291 4,241,177 Net Pension Liability 811,561,185 794,610,858 Net OPEB Liability 687,807,370 676,557,370 Total Liabilities \$ 2,597,346,844 \$ 2,652,640,625 Deferred Inflows \$ 61,876,866 \$ 61,030,931 Total Liabilities and Deferred Inflows \$ 2,659,223,710 \$ 2,713,671,556 Net Position: Net Investment in Capital Assets \$ 183,002,275 \$ 119,771,430 Restricted Under Indenture Agreements 61,805,183 56,822,214 Expendable for: Capital Projects 8,489,635 13,292,166 Major Programs 35,789,378 29,285,639 Unrestricted (deficit) (916,696,547) (842,452,653) Total Net Position \$ (627,610,076) \$ (623,281,204)		ڔ	60 507 330	ڔ	CO 400 434
Net Pension Liability 811,561,185 794,610,858 Net OPEB Liability 687,807,370 676,557,370 Total Liabilities \$ 2,597,346,844 \$ 2,652,640,625 Deferred Inflows \$ 61,876,866 \$ 61,030,931 Total Liabilities and Deferred Inflows \$ 2,659,223,710 \$ 2,713,671,556 Net Position: \$ 183,002,275 \$ 119,771,430 Restricted Under Indenture Agreements 61,805,183 56,822,214 Expendable for: Capital Projects 8,489,635 13,292,166 Major Programs 35,789,378 29,285,639 Unrestricted (deficit) (916,696,547) (842,452,653) Total Net Position \$ (627,610,076) \$ (623,281,204)					
Net OPEB Liability 687,807,370 676,557,370 Total Liabilities \$ 2,597,346,844 \$ 2,652,640,625 Deferred Inflows \$ 61,876,866 \$ 61,030,931 Total Liabilities and Deferred Inflows \$ 2,659,223,710 \$ 2,713,671,556 Net Position: Net Investment in Capital Assets \$ 183,002,275 \$ 119,771,430 Restricted Under Indenture Agreements 61,805,183 56,822,214 Expendable for: Capital Projects 8,489,635 13,292,166 Major Programs 35,789,378 29,285,639 Unrestricted (deficit) (916,696,547) (842,452,653) Total Net Position \$ (627,610,076) \$ (623,281,204)					
Deferred Inflows \$ 61,876,866 \$ 61,030,931 Total Liabilities and Deferred Inflows \$ 2,659,223,710 \$ 2,713,671,556 Net Position: Net Investment in Capital Assets \$ 183,002,275 \$ 119,771,430 Restricted Under Indenture Agreements 61,805,183 56,822,214 Expendable for: Capital Projects 8,489,635 13,292,166 Major Programs 35,789,378 29,285,639 Unrestricted (deficit) (916,696,547) (842,452,653) Total Net Position \$ (627,610,076) \$ (623,281,204)					
Total Liabilities and Deferred Inflows \$ 2,659,223,710 \$ 2,713,671,556 Net Position: Net Investment in Capital Assets \$ 183,002,275 \$ 119,771,430 Restricted Under Indenture Agreements 61,805,183 56,822,214 Expendable for: Capital Projects 8,489,635 13,292,166 Major Programs 35,789,378 29,285,639 Unrestricted (deficit) (916,696,547) (842,452,653) Total Net Position \$ (627,610,076) \$ (623,281,204)	Total Liabilities	\$	2,597,346,844	\$	2,652,640,625
Net Position: Net Investment in Capital Assets \$ 183,002,275 \$ 119,771,430 Restricted Under Indenture Agreements 61,805,183 56,822,214 Expendable for: Capital Projects 8,489,635 13,292,166 Major Programs 35,789,378 29,285,639 Unrestricted (deficit) (916,696,547) (842,452,653) Total Net Position \$ (627,610,076) \$ (623,281,204)	Deferred Inflows	\$	61,876,866	\$	61,030,931
Net Investment in Capital Assets \$ 183,002,275 \$ 119,771,430 Restricted Under Indenture Agreements 61,805,183 56,822,214 Expendable for: Capital Projects 8,489,635 13,292,166 Major Programs 35,789,378 29,285,639 Unrestricted (deficit) (916,696,547) (842,452,653) Total Net Position \$ (627,610,076) \$ (623,281,204)	Total Liabilities and Deferred Inflows	\$	2,659,223,710	\$	2,713,671,556
Net Investment in Capital Assets \$ 183,002,275 \$ 119,771,430 Restricted Under Indenture Agreements 61,805,183 56,822,214 Expendable for: Capital Projects 8,489,635 13,292,166 Major Programs 35,789,378 29,285,639 Unrestricted (deficit) (916,696,547) (842,452,653) Total Net Position \$ (627,610,076) \$ (623,281,204)	Net Position:				
Restricted Under Indenture Agreements 61,805,183 56,822,214 Expendable for: Capital Projects 8,489,635 13,292,166 Major Programs 35,789,378 29,285,639 Unrestricted (deficit) (916,696,547) (842,452,653) Total Net Position \$ (627,610,076) \$ (623,281,204)		Ś	183.002.275	Ś	119.771.430
Under Indenture Agreements 61,805,183 56,822,214 Expendable for: Capital Projects 8,489,635 13,292,166 Major Programs 35,789,378 29,285,639 Unrestricted (deficit) (916,696,547) (842,452,653) Total Net Position \$ (627,610,076) \$ (623,281,204)	•	٧	100,001,170	Ψ.	113),,,1,100
Expendable for: 8,489,635 13,292,166 Capital Projects 8,489,635 13,292,166 Major Programs 35,789,378 29,285,639 Unrestricted (deficit) (916,696,547) (842,452,653) Total Net Position \$ (627,610,076) \$ (623,281,204)			61 805 183		56 822 214
Capital Projects 8,489,635 13,292,166 Major Programs 35,789,378 29,285,639 Unrestricted (deficit) (916,696,547) (842,452,653) Total Net Position \$ (627,610,076) \$ (623,281,204)	•		02,000,100		30,022,21-r
Major Programs 35,789,378 29,285,639 Unrestricted (deficit) (916,696,547) (842,452,653) Total Net Position \$ (627,610,076) \$ (623,281,204)	·		8 489 635		13 292 166
Unrestricted (deficit) (916,696,547) (842,452,653) Total Net Position \$ (627,610,076) \$ (623,281,204)					
	, e				
Total Liabilities, Deferred Inflows and Net Position \$ 2,031,613,634 \$ 2,090,390,352	Total Net Position	\$	(627,610,076)	\$	(623,281,204)
	Total Liabilities, Deferred Inflows and Net Position	\$	2,031,613,634	\$	2,090,390,352

Medical University Hospital Authority - Charleston Market

Statements of Net Position March 31, 2020 and June 30, 2019

Assets and Deferred Outflows		At 3/31/2020 (unaudited)		At 6/30/2019 (audited)
Current Assets:				
Cash and Cash Equivalents Cash Restricted for Capital Projects and Major Programs	\$	318,044,529 -	\$	355,507,358 30,307,132
Investments Unrestricted		2,851,603		
Investments Restricted for Capital Projects and Major Programs		42,260,317		40,100,590
Patient Accounts Receivable, Net of Allowance for Uncollectible Accounts of approximately \$74,500,000 and \$63,800,000		229,480,049		224,393,311
Due from Third-Party Payors		4,955,562		16,621,844
Due from Joint Ventures and Partnerships		-		1,799,497
Due from Joint Ventures and Partnerships - Restricted		_		2,938,815
Start-up Investment in RHN		43,418,914		-
Other Current Assets		101,220,718		60,807,305
Total Current Assets	\$	742,231,692	\$	732,475,852
Investments Held by Trustees Under Indenture Agreements	\$	61,805,183	\$	56,822,214
Investments in Joint Ventures and Partnerships		1,356,791		1,356,791
Note Receivable		-		4,933,983
Other Non-Current Assets		6,587,221		7,030,205
Capital Assets, Net		850,613,130		809,285,673
Total Assets	\$	1,662,594,017	\$	1,611,904,718
Deferred Outflows	\$	168,524,823	\$	180,748,570
Total Assets and Deferred Outflows	\$	1,831,118,840	\$	1,792,653,288
Liabilities, Deferred Inflows and Net Position				
Current Liabilities:				
Current Installments of Long-Term Debt	\$	27,530,323	\$	26,042,560
Current Installments of Capital Lease Obligations		5,929,434		5,575,746
Current Installments of Notes Payable		1,496,159		1,890,331
Due to Related Parties Due to Joint Ventures and Partnerships		12,286,443 2,170,435		5,804,059
Accounts Payable		94,892,355		117,786,198
Accrued Payroll, Withholdings and Benefits		78,613,369		77,283,796
Other Accrued Expenses		17,619,281		18,531,208
Unearned Revenue		1,701,631		
Total Current Liabilities	\$	242,239,430	\$	252,913,898
Long-Term Debt	\$	579,652,746	\$	559,059,823
Capital Lease Obligations	Ψ.	59,914,573	Ψ.	59,684,411
Notes Payable		3,114,291		4,241,177
Net Pension Liability		811,561,185		794,610,858
Net OPEB Liability		687,807,370		676,557,370
Total Liabilities	\$	2,384,289,595	\$	2,347,067,537
Deferred Inflows	\$	61,876,866	\$	61,030,931
Total Liabilities and Deferred Inflows	\$	2,446,166,461	\$	2,408,098,468
Net Position:				
Net Investment in Capital Assets	\$	177,387,529	\$	116,486,540
Restricted				
Under Indenture Agreements Expendable for:		61,805,183		56,822,214
Capital Projects		8,489,635		13,292,166
Major Programs		35,789,378		29,285,639
Unrestricted (deficit)		(898,519,346)		(831,331,739)
Total Net Position	\$	(615,047,621)	\$	(615,445,180)
Total Liabilities, Deferred Inflows and Net Position	\$	1,831,118,840	\$	1,792,653,288

MEDICAL UNIVERSITY HOSPITAL AUTHORITY – Charleston Market

Balance Sheet: As of 03/31/20 and 6/30/19

Cash and Cash Equivalents

Cash and Cash Equivalents decreased by \$62.7 million from June 30, 2019 primarily driven by \$43.4 million of RHN start-up expenses, a reallocation of \$33.0 million of cash collections to the RHN, and a net outflow of \$7.5 million for West Campus construction. Favorable impacts include collections from hospital patient receivables being greater than forecasted by \$11.0 million, receipt of \$7.0 million more than projected related to the DSH program, \$5.3 million of innovation funds, \$5.0 million related to debt restructure of Edgewater ASC, and \$3.2 million of affiliate payments.

Net Accounts Receivable

Net patient accounts receivable increased \$5.1 million from June 30, 2019. Net accounts receivable days decreased to 52 days in March 2020 compared to June 2019's result of 53 days.

Other Current Assets

Other current assets increased \$40.4 million from June 30, 2019, mainly due to increases related to prepaid maintenance contracts, insurance (payroll and general), inventories, and prepayments for COVID19 supplies.

Accounts Payable

Accounts Payable decreased by \$22.9 million from June 30, 2019, mainly due to \$22.4 million in major moveable equipment and construction projects that were accrued at June 30.

Other Accrued Expenses

Other accrued expenses decreased by \$0.9 million from June 30, 2019, mainly due to the value sharing payment.

Long Term Debt

As of March 2020, Current Installments of Long-Term Debt relates to HUD debt for ART and the Central Energy Plant. Current Installments of Notes Payable relate to the note payable for the Sabin St. energy plant. A table of outstanding balances by major issuance is listed below:

	03/31/2020		
	Balance		
CEP	\$	34,387,081	
ART		257,578,629	
SJCH		272,992,572	
Edgewater	6,529,585		
Nexton and CSC		35,695,201	
Sabin Street		4,610,450	
Capital Leases		65,844,007	
	\$	677,637,525	

Pension and Other Post Employment Benefit (OPEB) Liabilities

As of March 31, 2020, the net pension liability increased by \$16.9 million from June 30, 2019.

As of March 31, 2020, the net other post-employment benefit liability increased \$11.3 million from June 30, 2019.

Unearned Revenues

Unearned Revenues increased by \$1.7 million from June 30, 2019 primarily due to quarterly DSH payments and State Appropriations.

Medical University Hospital Authority - RHN Consolidated

Statements of Net Position March 31, 2020 and June 30, 2019

Assets and Deferred Outflows		at 3/31/2020 (unaudited)	At 6/30/2019 (audited)		
Current Assets:					
Cash and Cash Equivalents	\$	1,886,302	\$	64,626,393	
Patient Accounts Receivable, Net of Allowance for Uncollectible		67,506,629		58,696,920	
Accounts of approximately \$96,300,000 Due from Related Parties					
Due from Third-Party Payors		1,671,563		(10,402)	
Due from Joint Ventures and Partnerships		251,113		478,695	
Other Current Assets		20,349,710		•	
Other Current Assets		20,349,710		19,405,590	
Total Current Assets	\$	91,665,317	\$	143,197,196	
Capital Assets, Net	\$	142,137,357	\$	148,916,299	
Total Assets	\$	233,802,674	\$	292,113,495	
Deferred Outflows	\$	10,111,034	\$	5,623,569	
Total Assets and Deferred Outflows	\$	243,913,708	\$	297,737,064	
Liabilities, Deferred Inflows and Net Position					
Current Liabilities:					
Current Installments of Long-Term Debt	\$	3,476,935	\$	-	
Current Installments of Capital Lease Obligations	\$	583,118	\$	130,650	
Short-Term Debt		55,000,000		120,000,000	
Due to Related Parties		1,080,954		(1,039)	
Accounts Payable		4,153,827		33,033,744	
Accrued Payroll, Withholdings and Benefits		15,103,188		21,268,988	
Start-up Investment in RHN		43,418,914		-	
Other Accrued Expenses		1,196,669		1,803,004	
Total Current Liabilities	\$	124,013,605	\$	176,235,347	
Long-Term Debt	\$	122,779,802	\$	119,533,718	
Capital Lease Obligations		9,682,756		9,804,023	
Total Liabilities	\$	256,476,163	\$	305,573,088	
Total Liabilities and Deferred Inflows	\$	256,476,163	\$	305,573,088	
Net Position:					
Net Investment in Capital Assets	\$	5,614,746	\$	3,284,890	
Restricted	-				
Under Indenture Agreements		-		-	
Expendable for:					
Capital Projects		-		-	
Major Programs		-		-	
Unrestricted (deficit)		(18,177,201)		(11,120,914)	
Total Net Position	\$	(12,562,455)	\$	(7,836,024)	
Total Liabilities, Deferred Inflows and Net Position	\$	243,913,708	\$	297,737,064	

Medical University Hospital Authority - Regional Health Network Consolidated

Balance Sheet: As of 03/31/2020 and 6/30/2019

Cash and Cash Equivalents

Cash and Cash Equivalents decreased by approximately \$62.7 million primarily due to the payoff of Revenue Anticipation Notes B and C for \$35 million and \$30 million, respectively.

Net Accounts Receivable

Net patient account receivable increased by \$8.8 million. On August 16, 2019, the regional hospitals converted to EPIC. The legacy accounts receivable was transferred to Parathon for collection and follow-up.

Due from Third-Party Payors

Due from third-party payors increased \$1.7 million mainly due to the accrual for the Medicare cost report settlement in the current year.

Other Current Assets

Other current assets increased by \$0.9 million, mainly due to prepayments for insurance and mortgage insurance premiums on the loan refinancing (see Long-Term debt note below).

Deferred Outflows

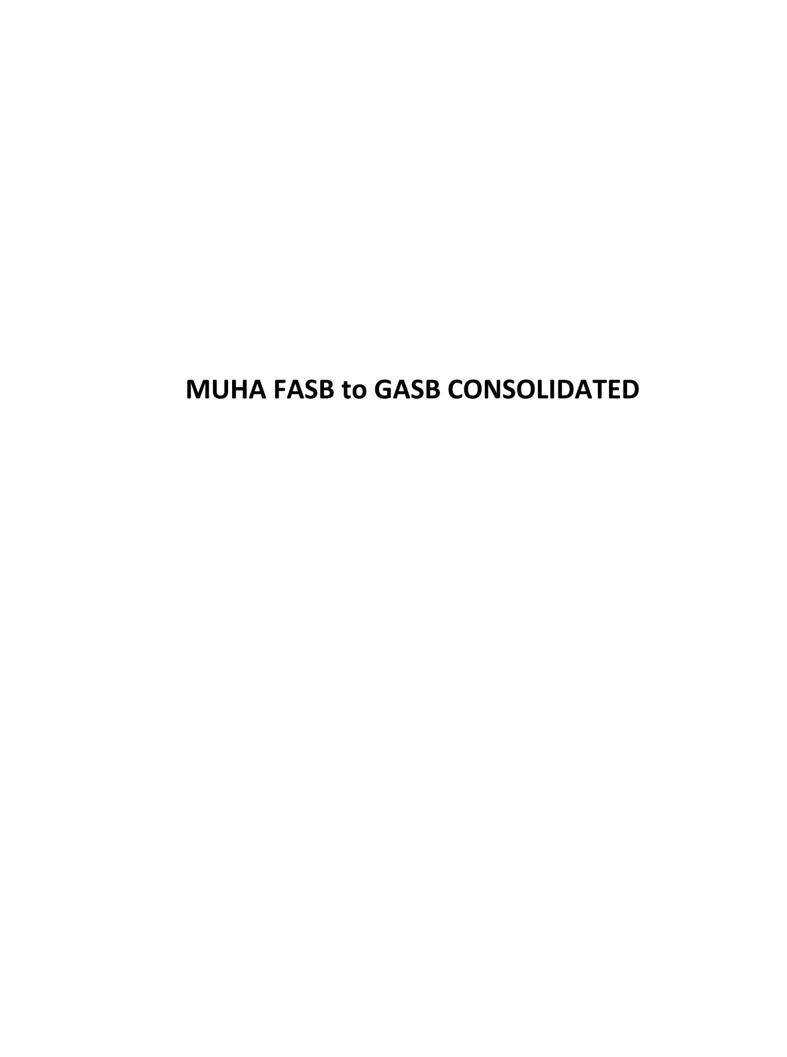
Deferred outflows increased by \$4.5 million, mainly due to pension accruals related to the most recent actuarial study from PEBA.

Current Liabilities

Current liabilities decreased by \$48.4 million, mainly due to the payoff of \$65 million of Revenue Anticipation Notes noted in the cash section above.

Long-Term Debt

Long-term debt increased by \$3.2 million. On December 12, 2019, the bridge loan used for the acquisition of the four regional hospitals was refinanced through HUD. The total loan amount was \$133,385,200 bearing an interest rate of 3.0%, which is lower than the bridge loan's interest rate of 3.21%. The loan is fully amortized over a 25 year term.



Medical University Hospital Authority - Consolidated

Statement of Revenues, Expenses and Change in Net Position For the 9 Month Period Ending March 31, 2020 Modified FASB Basis

			illieu r	ASD Dasis			
Crosswalk from FASB to GASB	-	FASB			GASB Fiscal Year To Date		
-	Actual	iscal Year To Date Budget	Variance	-	Actual	Budget	Variance
		_				_	
Operating Revenues:				Operating Revenues:			
	\$ 1,481,847,177	\$ 1,459,482,585	1.53%	Net Patient Service Revenues	\$ 1,481,847,177	\$ 1,459,482,585	1.53%
Other Revenues - DHS Revenue	40,753,937	38,514,217	5.82%	Other Revenues - DSH Revenue	40,753,937	38,514,217	5.82%
Other Revenues	44,703,852	54,741,586	-18.34%	Other Revenues	44,703,852	54,741,586	-18.34%
State Appropriations	20,927,709	21,277,556	-1.64%	-			
Total Operating Revenues	1,588,232,675	1,574,015,944	0.90%	Total Operating Revenues	1,567,304,966	1,552,738,388	0.94%
Operating Expenses:				Operating Expenses:			
Salaries Wages	466,735,598	466,218,438	0.11%	Salaries Wages	466,735,598	466,218,438	0.11%
Benefits	173,588,136	175,088,150	-0.86%	Benefits	173,588,136	175,088,150	-0.86%
Pension Expense	24,760,792	26,347,257	-6.02%	Pension Expense	24,760,792	26,347,257	-6.02%
Other Postemployment Benefits	11,250,000	11,250,000	0.00%	Other Postemployment Benefits	11,250,000	11,250,000	0.00%
Purchased Services	222,771,193	220,242,724	1.15%	Purchased Services	222,771,193	220,242,724	1.15%
Physician Services	97,481,055	93,928,057	3.78%	Physician Services	97,481,055	93,928,057	3.78%
Pharmaceuticals	182,611,129	141,836,023	28.75%	Pharmaceuticals	182,611,129	141,836,023	28.75%
Medical Supplies	182,930,049	170,571,894	7.25%	Medical Supplies	182,930,049	170,571,894	7.25%
Other Supplies	54,931,309	54,282,043	1.20%	Other Supplies	54,931,309	54,282,043	1.20%
Utilities	16,743,729	19,841,574	-15.61%	Utilities	16,743,729	19,841,574	-15.61%
Insurance	4,458,117	4,396,351	1.40%	Insurance	4,458,117	4,396,351	1.40%
Leases	25,158,396	23,629,412	6.47%	Leases	25,158,396	23,629,412	6.47%
Other	20,183,158	21,805,140	-7.44%	Other	20,183,158	21,805,140	-7.44%
Physician Clinic Expense	17,688,450	15,591,519	13.45%	Physician Clinic Expense	17,688,450	15,591,519	13.45%
MUHA Corporate	9,226,123	10,012,346	-7.85%	MUHA Corporate	9,226,123	10,012,346	-7.85%
·							
Total Operating Expenses	1,510,517,235	1,455,040,928	3.81%	Total Operating Expenses	1,510,517,235	1,455,040,927	3.81%
EBIDA	77,715,440	118,975,016	-34.68%	EBIDA	56,787,731	97,697,461	-41.87%
Depreciation	59,738,381	67,176,836	-11.07%	Depreciation	59,738,381	67,176,836	-11.07%
Interest Expense	22,100,502	26,167,476	-15.54%				
Operating Income (Loss)	(4,123,442)	25,630,704	-116.09%	Operating Income (Loss)	(2,950,650)	30,520,625	-109.67%
Operating Margin	-0.26%	1.63%		Operating Margin	-0.19%	1.97%	
IT Infrastructure Costs	2,917,191		100%	IT Infrastructure Costs	2,917,191		100%
Adjusted Operating Income (Loss)	(7,040,633)	25,630,704	-127.47%	Adjusted Operating Income (Loss)	(5,867,841)	30,520,625	-119.23%
Adjusted Operating Margin	-0.44%	1.63%		Adjusted Operating Margin	-0.37%	1.97%	
NonOperating Revenues (Expenses):				NonOperating Revenues (Expenses):			
Tronoperating nevertaes (Expenses).				State Appropriations	20,927,709	21,277,556	-1.64%
Gifts and Grants	7,454,329	3,974,999	87.53%	Gifts and Grants	7,454,329	3,974,999	87.53%
Investment Income	8,489,318	2,709,972	213.26%	Investment Income	8,489,318	2,709,972	213.26%
investment income	0,403,310	2,709,972	213.20%	Interest Expense			-15.54%
Loss on Disposal of Capital Assats	(400.247)	(505.247)	40.450/	•	(22,100,502)	(26,167,476)	
Loss on Disposal of Capital Assets	(489,347)	(605,217)	19.15%	Loss on Disposal of Capital Assets	(489,347)	(605,217)	19.15%
Other NonOperating Expenses	(11,370)	(977,819)	98.84%	Other NonOperating Expenses	(11,370)	(977,819)	98.84%
Debt Issuance Costs	(1,445,768)		-100.00%	Debt Issuance Costs	(1,445,768)	-	-100.00%
Total NonOperating Revenues (Expenses)	13,997,162	5,101,936	174.35%	Total NonOperating Revenues (Expenses)	12,824,369	212,015	5948.80%
Income (Loss) Before NonOperating Payments to MUSC Entities	6,956,529	30,732,639	-77.36%	Income (Loss) Before NonOperating Payments to MUSC Entiti	6,956,529	30,732,639	-77.36%
NonOperating Payments to MUSC Entities	(11,285,402)	(11,250,000)	-0.31%	NonOperating Payments to MUSC Entities	\$ (11,285,402)	\$ (11,250,000)	-0.31%
Change in Net Position	(4,328,873)	19,482,639	-122.22%	Change in Net Position	(4,328,873)	19,482,639	-122.22%
- Margin	-0.27%	1.24%		- Margin	-0.28%	1.25%	
Margin	-0.27/0	1.24/0		murgin	-0.20/0	1.23/0	

MUSC	Strategic Ver	ntures and	MSV Health,	, Inc.

MUSC Strategic Ventures and MSV Health, Inc. - Consolidated

Statement of Revenues, Expenses and Changes in Net Position For the Nine-Month Period Ending March 31, 2020

	Current Month			Fiscal Year to Date				
	Actual	Budget	\$ Variance	% Variance	Actual	Budget	\$ Variance	% Variance
Revenues								
Net Clinical Service Revenue	\$ 382,905 \$	640,279 \$	(257,374)	-40.2%	\$ 10,484,687 \$	6,606,839 \$	3,877,848	58.7%
Interest income	170,140	262,141	(92,002)	-35.1%	1,558,936	2,359,272	(800,336)	-33.9%
Investment income	77,740	122,739	(44,999)	-36.7%	360,866	1,104,651	(743,785)	-67.3%
Management income	25,109	131,706	(106,597)	-80.9%	643,211	1,185,353	(542,142)	-45.7%
Reimbursement from East Cooper		18,388	(18,388)	-100.0%		165,132	(165,132)	-100.0%
Other revenue	23,294	40	23,254	58134.4%	(4,045)	360	(4,405)	-1223.6%
Total revenues	679,188	1,175,294	(496,106)	-42.2%	13,043,655	11,421,607	1,622,048	14.2%
Expenses								
Salaries & Benefits	8,598	98,799	(90,201)	-91.3%	730,076	889,194	(159,119)	-17.9%
Contractual Services	302,794	397,467	(94,673)	-23.8%	3,844,329	3,806,365	37,963	1.0%
Pharmaceutical	9,048	7,954	1,094	13.8%	172,135	86,099	86,036	99.9%
Medical Supplies	171,919	157,457	14,463	9.2%	3,584,013	1,672,722	1,911,290	114.3%
Other supplies	202,491	87,821	114,670	130.6%	499,989	950,004	(450,015)	-47.4%
Accounting & legal	225	19,583	(19,358)	-98.9%	167,307	176,250	(8,943)	-5.1%
Insurance	9,507	20,062	(10,555)	-52.6%	129,832	180,559	(50,727)	-28.1%
Property & Equipment Leases	22,312	19,035	3,277	17.2%	242,107	171,311	70,797	41.3%
Utilities	9,437	10,108	(671)	-6.6%	100,890	90,972	9,918	10.9%
Taxes & Interest Expense	61,200	126,598	(65,397)	-51.7%	1,137,865	1,139,378	(1,512)	-0.1%
Depreciation	26,707	122,684	(95,977)	-78.2%	239,169	1,104,155	(864,985)	-78.3%
Other operating expenses	19,940	41,274	(21,334)	-51.7%	289,807	371,577	(81,770)	-22.0%
Total expenses	844,180	1,108,841	(264,661)	-23.9%	11,137,520	10,638,586	498,934	4.7%
Operating Income (Loss)	(164,992)	66,453	(231,444)	-348.3%	1,906,135	783,021	1,123,115	143.4%
(Gain to MUHA)/ Loss from MUHA	-	22,658	(22,658)	-100%	49,647	203,924	(154,277)	-76%
Minority Interest Representation	(160,285)	4,446	(164,731)	-3705%	(681,269)	(71,341)	(609,928)	855%
Edgewater Interest transfer to MUHA		(12,459)	12,459	-100%	(634,915)	(13,790)	(621,125)	4504%
Change in Net Position	\$ (4,707) \$	81,097 \$	(85,804)	-105.8%	\$ 639,598 \$	901,813 \$	(262,215)	-29.1%

^{*} Edgewater ASC is included in this view of the Statement of Revenues, Expenes, and Changes in Net Position. MSV's majority interest is reflected as a transfer to MUHA.

MUSC Strategic Ventures and MSV Health, Inc. Consolidated

Notes to the Interim Financial Statements

Statement of Revenues, Expenses and Changes in Net Assets: YTD March 31, 2020 (Unaudited)

Actuals Compared to Budget

MSV's March 2020 operating income was **above** budget by \$1.1 million on a modified FASB basis. The roll-forward comparison below displays the major drivers of this favorable variance.

	Budget		Actual
	YTD March 2020	_	YTD March 2020
Operating Income	\$ 783,021		\$ 1,906,135
		Favorable	
Revenue \$1.6 million total favorable variance		(Unfavorable)	
Clinical Services		\$ 4,327,848	
Interest Income		(800,336)
Investment Income		(743,785)
Management Income		(542,142)
Reimbursement from East Cooper		(165,132)
Other Revenue		(4,405)
COVID-19 Revenue Loss		(450,000)
			_
		(Favorable)	
Expenses \$498,934 total unfavorable variance		Unfavorable	
Salaries and Benefits		\$ (44,573	
Pharmaceuticals		86,036	
Medical and other supplies		1,461,276	
Insurance		(50,727	
Leases		70,797	
Depreciation		(864,985	
Other expenses		(44,344	
COVID-19 Expense Impact		(114,545)

Revenue Explanation: March year-to-date clinical revenue was above budget by 58.7%. Edgewater Ambulatory Surgery Center (ASC)'s year-to-date surgical volume is 1,039 surgeries above budget. Investment Income was below budget by 67.3% due to the Bayada Health at Home joint venture losses. Management income was below budget by 45.7% due to changes in employee leasing services effective December 31, 2019.

Expense Explanation: Salaries and benefits are under budget by 17.9%, mainly due to East Cooper Radiology management services. Pharmaceuticals and medical supplies are over budget through March 31, 2020 due to the increased volume at the ASC. Property leases are over budget \$70,797 due to the addition of the Summerville property lease for Free Standing Emergency Department. Depreciation is under budget by 78.3% due to the Summey Medical Pavilion lease classification as a capital lease instead of an operating lease.

MUSC Strategic Ventures and MSV Health, Inc. Consolidated

Notes to the Interim Financial Statements

<u>Unusual and non-recurring items impacting current month earnings:</u> The COVID-19 pandemic began impacting MSV's joint venture operations in March. The Edgewater ASC stopped all surgeries as of March 18, 2020 due to the Governor's order. The Edgewater ASC's net revenue estimated losses are \$450,000. This is 12.9% of lost gross charges. Staffing costs incurred after the closing of the Edgewater ASC resulted in an expense impact of \$114, 545.

MUSC Strategic Ventures and MSV Health, Inc. - Consolidated

Statement of Net Position March 31, 2020 and June 30, 2019

14141611 51, 2	March 31, 2020	
ACCETC	March 31, 2020	June 30, 2019
ASSETS	(unaudited)	(audited)
Current assets:	ć 4.010.0C2	Ć F.001.480
Operating cash	\$ 4,018,863	\$ 5,901,480
Cash - Strategic Reserves	3,247,367	4,279,367
Cash - Restricted	1,699,312	7,848,981
Patient Receivables, Net	912,282	869,588
Prepaids and other current assets	124,460	86,086
Inventory	433,215	524,517
Due from Related Parties	3,399,687	542,372
Accounts Receivable	48,821	48,821
Total current assets	13,884,007	20,101,212
Noncurrent assets:		
Land	871,642	871,642
Buildings, Net of Accum Depreciation	3,713,845	3,737,559
Equipment, Net of Accum Depreciation	346,661	554,185
Capitalized Leased Equipment	35,337	-
Construction in Progress	2,352,881	4,686,747
Investment in Capital Lease	45,814,277	46,802,355
Investment in Joint Ventures	3,532,212	2,629,346
Deferred outflow	671,528	695,229
Other non current assets	250	250
Total assets	\$ 71,222,639	\$ 80,078,525
LIABILITIES		
Current liabilities:		
Accounts Payable	1,671,618	7,138,585
Prepaid Rent	4,488,371	4,661,001
Due to Related Parties	1,405,174	5,128,622
Patient Refunds	(2,410)	-
Other current liabilities	5,242	56,409
Lease Obligation Payable	42,478	
Current Portion of Bonds Payable	450,000	450,000
Total current liabilities	8,060,473	17,434,617
Noncurrent liabilities		
Long-term note payable to related party	782,046	5,716,966
Note payable	6,116,693	1,224,651
Bond payable	44,205,000	45,550,000
Total liabilities	59,164,211	69,926,234
NET POSITION		
Strategic Reserves	3,247,367	4,279,367
Non-controlling interest	1,028,962	347,693
Unrestricted	7,782,098	5,525,231
Total net position	12,058,428	10,152,291
Total Liabilities and Net Position	\$ 71,222,639	\$ 80,078,525

^{*} Edgewater ASC is included in this view of the Statement of Net Position.

MUSC Strategic Ventures and MSV Health, Inc. Consolidated

Notes to the Interim Financial Statements

Statement of Net Position: As of 3/31/2020 and 6/30/2019

Current Assets

Cash and Cash Equivalents had a net decrease by \$2.9 million from June 30, 2019, mainly due to capital contributions to the Bayada Home Health and the South of Broad joint ventures, and Edgewater reducing outstanding accounts payable balances.

Restricted cash decreased \$6.1 million due to funds being withdrawn to pay for the construction of the Summey Medical Pavilion.

Due from related parties increased \$2.8 million from June 30, 2019, mainly due to Summey Medical Pavilion lease receivable due from MUHA.

Noncurrent Assets

Construction in Progress decreased \$2.3 million from June 30, 2019 due to payments made to MUHA for equipment placed in the Summey Medical Pavilion.

Buildings and Equipment decreased by \$24,753 due to depreciation and amortization.

Investments in Capital Lease Receivable decreased by \$998,078 for the payments due from MUHA on the Summey Medical Pavilion.

Investments in Joint Ventures increased by \$902,866, due to the capital contributions to Bayada Home Health and South of Broad joint ventures and a gain on the Cancer Care Network investment.

Current Liabilities

Accounts Payable decreased by \$5.5 million from June 30, 2019 mainly due to payments to MUHA for the Summey Medical Pavilion bond draws and equipment reimbursement.

Due to related parties decreased by \$3.7 due to payments to MUHA for the Edgewater ASC management agreements covering payroll and AP expenses.

Long Term Debt

Long-term notes payable to related parties includes debt due to MUHA by MSV for the purchase of the Edgewater ASC (\$782,046).

Notes Payable of \$6.1 million is Edgewater ASC's new loan with South State Bank. The proceeds were used to pay off a mortgage note and long-term debt due to MUHA (\$4.9 million reported as Long-term note payable as of June30, 2019.)

MSV has \$44.6 million in JEDA revenue bonds for the construction of the Summey Medical Pavilion. Principal payments are secured by the lease payments due from MUHA. A principal payment for \$445,000 will be made on April 1, 2020.

FACILITIES ACADEMIC REPLACEMENT LEASE FOR APPROVAL

MAY 15, 2020

DESCRIPTION OF REPLACEMENT LEASE: This lease replacement request is for a total of 3,280 square feet of office space located in the Roper Medical Office Building at 125 Doughty Street, Suite 300. The purpose of this lease is to provide space necessary to accommodate the Department of Psychiatry and Behavioral Sciences' Addiction Sciences Division (ASD). The cost per square foot shall be \$30.90 which is comprised of \$16.17 a square foot base rent and \$14.73 a square foot for operating cost. The total monthly rental rate will be \$8,446.00, resulting in a total initial annual lease amount of \$101,352.00. Base rent shall increase annually 3% and operating cost shall increase each year based on actual expenses with a 5% annual cap.

The current lease agreement for ASD at Charleston Center is not being renewed by Charleston County and we have been asked to vacate at the end of the current lease term. ASD's requirement to be on campus is driven by the need to access various on-campus testing resources immediately; collaboration with the Department of Veterans Affairs; and quick access to Institute of Psychiatry and VA emergency rooms for hospitalization that is needed for vulnerable patents. The current annual lease payment for Charleston Center is \$67,221.12 / \$24.92 sf.

RENEWAL LEASE AGREEMENT
LANDLORD: Roper MOB, LLC
LANDLORD CONTACT: Teresa Wall, Lillibridge Healthcare Services, 843-722-3003
TENANT CONTACT: Dr. Craig Crosson, Senior Associate Dean for Research
SOURCE OF FUNDS: Department of Psychiatry and Behavioral Sciences
LEASE TERMS: TERM: Five (5) years AMOUNT PER SQUARE FOOT: \$30.90 TOTAL ANNUALIZED LEASE AMOUNT: Estimated with capped increases Year 1 \$101,352.00 Year 2 \$105,358.85 Year 3 \$109,534.22 Year 4 \$113,885.57 Year 5 \$118,420.74 TOTAL AMOUNT OF INITIAL TERM: \$548,551.38
EXTENDED TERM(S): To be negotiated
OPERATING COSTS: FULL SERVICE X NET

MEDICAL UNIVERSITY OF SOUTH CAROLINA (MUSC) REGULAR AGENDA

Board of Trustees Meeting May 15, 2020 101 Colcock Hall/Via Teleconference

Members of the Board of Trustees

	Members of the Board of Trustees					
	Mr. Charles W. Schulze, Chairman	Dr. Richard M. Christian, Jr.				
	Dr. James Lemon, Vice-Chairman	Dr. Paul T. Davis				
	Ms. Terri R. Barnes	Dr. Donald R. Johnson II				
	The Honorable James A. Battle, Jr.	Ms. Barbara Johnson-Williams				
	Mr. William H. Bingham, Sr.	Dr. G. Murrell Smith, Sr.				
	Dr. W. Melvin Brown III Mr. Michael E. Stavrinakis					
	Dr. Henry F. Butehorn III	Thomas L. Stephenson, Esq.				
	Dr. C. Guy Castles III	Dr. Bartlett J. Witherspoon, Jr.				
Trustees Emeriti						
	Mrs. Margaret M. Addison Dr. Charles B. Thomas, Jr.					
	Dr. Thomas C. Rowland, Jr.	Dr. James E. Wiseman, Jr.				
	Mr. Allan E. Stalvey	Dr. James E. Wischian, Jr.				
	Will Allum E. Stalvey					
Item 1.	Call to Order					
		Chairman				
Item 2.	Roll Call	Jane Scutt				
		Assistant Board Secretary				
		,				
Item 3.	Date of Next Meeting – June 26, 2020 (Columbia, SC) .	Jane Scutt				
		Assistant Board Secretary				
Item 4.	Approval of Minutes	Charles Schulze				
		Chairman				
	Approval of the minutes of the Medical Universi	ty Hospital Authority (MUHA) and the				
	Approval of the minutes of the Medical University Hospital Authority (MUHA) and the Medical University of South Carolina (MUSC) Board of Trustees regular meeting of April 2, 2020 and the MUHA and MUSC Facilities Subcommittee meeting of March 31, 2020 will be requested.					
	22 . 24 023 22 01					
Recommendations and Informational Report of the President Dr. David Cole						
Item 5.	Other Business	Dr. David Cole				

President

Research and Institutional Advancement Committee Ms. Terri Barnes, Chair

Item 6.	6. Development Update	Kate Azizi		
	Vice President f	for Institutional Advancement		
Item 7.	7. Research Update	Dr. Kathleen Brady		
		Vice President for Research		
Item 8.	8. Other Committee Business			
		Committee Chair		
	Education, Faculty & Student Affairs Committee			
	Ms. Barbara Johnson-Williams, Chair			
Item 9.	G	Dr. Lisa Saladin Academic Affairs and Provost		
	Dr. Lisa Saladin will present a new certificate, Innovation in Teat Education, for approval.	aching in Healthcare		
Item 10.	10. Provost Report	Dr.LisaSaladin		
	Executive Vice President for	Academic Affairs and Provost		
Finance and Administration Committee Mr. Jim Battle, Chair				
Item 11.	11. MUSC Financial Status Report	Patrick Wamsley		
		Chief Financial Officer, MUSC		
Item 12.	12. MUSC Physicians Financial Status Report			
	Chief Finan	ncial Officer, MUSC Physicians		
Item 13.	13. Other Committee Business			
		Committee Chair		
Other Business for the Board of Trustees Mr. Charles Schulze, Chair				
Item 14.	14. Approval of Consent Agenda	Charles Schulze Chairman		
Item 15.	15. Executive Session	Charles Schulze Chairman		

Upon proper motion and vote, the Board of Trustees may convene a closed session pursuant to SC Code Ann. §30-4-70. Although the Board will not vote on any items discussed in closed session, the Board may return to public session to vote on items discussed.

Item 16.	New Business for the Board of Trustees	Charles Schulze
		Chairman
Item 17.	Report from the Chairman	Charles Schulze Chairman

DEVELOPMENT AND ALUMNI AFFAIRS UPDATE BOARD OF TRUSTEES MEETING May 15, 2020

As of April 22, 2020, we have secured over \$78,689,226.25 in new gifts and pledges compared to \$49,219,382 at this time last year. Our annual goal is \$63,143,000. I am pleased to report new gifts, pledges, and activity received since the last meeting.

MUSC COVID-19 Response Efforts

- We have received \$1,573,395 for COVID-19 related projects from 286 gifts.
- Gifts have been directed in the following ways:
 - COVID-19 Emergency Response Fund (for areas of greatest need)
 - COVID-19 Serologic Testing Fund
 - COVID-19 Care Team Support Fund
 - COVID-19 Equipment and Reagent Support Fund
 - COVID-19 Florence Region Emergency Response Fund
 - COVID-19 Lancaster Region Emergency Response Fund
 - Several college-specific COVID-19 Emergency Response Funds
- Hundreds of in-kind donations of PPE (face shields, goggles, masks, respirators, surgical gowns, gloves, rubbing alcohol, etc.), laboratory supplies, food, and other items needed by our care team have been made.

MUSC SHAWN JENKINS CHILDREN'S HOSPITAL

- We received \$237,185 from various Children's Miracle Network campaigns.
- As of April 8, the campaign for the MUSC Shawn Jenkins Children's Hospital has raised \$149,693,130.
- We received a \$60,000 pledge payment to the MUSC Shawn Jenkins Children's Hospital Building Fund from BB&T whose total commitment is \$300,000.
- Nucor Steel provided \$56,000 in gifts for the Nucor Steel 20th Annual Golf Tournament which has been rescheduled for September.
- We received \$25,000 from Robert Mason for the volunteer program.
- Charleston Tennis, LLC, gave \$16,500 from the proceeds of its annual tennis tournament in December.

DEPARTMENT OF SURGERY

- CareDx committed to the \$15,000 title sponsorship of the MUSC Living Donor Institute's "2nd Chance Showcase."
- Dr. Dhru Girard, 1999 MUSC CT Surgery alumnus, made a \$10,000 gift to the Fred Crawford Endowed Chair in CT Surgery.
- Russell Carson, chair emeritus of the Rockefeller University's Board of Trustees and brother-in-law of transplant patient and donor Bob Richards, made a \$10,000 gift to the Roseann Richards-Hines Living Donor Fund in honor of Bob and his niece, Roseann Richards-Hines.

• The Curtis P. Artz MUSC Surgical Society held a Zoom cocktail gathering for board members and retired surgical faculty on April 18.

MUSC STORM EYE INSTITUTE

- Ms. Sarah Meyer pledged \$50,000 toward the Better Vision 2020 Campaign. Her pledge will allow her to have an exam room named after her on the institute's fourth floor.
- Mr. Steve Barker, III, gave a one-time gift of \$40,000 to support Storm Eye Institute's new glaucoma fellow for 2020-2021.
- Mr. David Wallace pledged \$12,500 to support Dr. Rupil Trivdi's research position under Dr. Ed Wilson.
- Mr. Frank Cassidy gave a gift \$10,000.00 to support the Better Vision 2020 Campaign. He also gave a gift of \$5,000 to support the Swing Fore Sight Golf Benefit.

MUSC HEALTH HEART & VASCULAR CENTER

- Three matching gifts have been received from the Benevity Community Impact Fund totaling \$30,000 for the MUSC Health Heart & Vascular Center.
- Mr. and Mrs. David G. Wallace made a \$7,500 gift to the MUSC Health Heart & Vascular Center. The GE Foundation will match the Wallace's contribution with a \$5,000 gift. They have also a verbal commitment for \$7,500 later this calendar year.

UNIVERSITY HOSPITAL

- The S.C. Stingrays made a \$10,000 gift in support of the MUSC Arts in Healing Program.
- The Dalton Family Foundation has made an unrestricted gift of \$25,000.
- Mr. and Mrs. Mike Riccione made an unrestricted gift in the amount of \$15,000.

MUSC HOLLINGS CANCER CENTER

- The MUSC Hollings Cancer Center Mobile Health Unit received \$19,500 from a luncheon hosted at the Southeastern Wildlife Exposition by Suzette Hodges of Norton and Hodges.
- Mr. and Mrs. Max Hellman made a donation of \$10,000 to the Discovery and Innovation Fund in honor of their son, Scott Hellman, who recently joined the HCC Advisory Board.
- HCC Advisory Board member Harvey Glick made a gift of \$7,000 to support the College of Medicine COVID-19 Research Fund and pledged to support matching gifts from the HCC Advisory Board in support of this effort.

NEUROSCIENCES DEPARTMENT

- Mr. Thomas Conklin contributed \$50,000 through the Mary Langham Charitable Trust to facilitate Alzheimer's research, specifically targeted toward biomarker research conducted by Dr. Anya Benitez.
- Mr. and Mrs. Charles Barmore donated \$50,000 to the Murray Center for Parkinson's Research.

- A gift of \$15,000 was received from Mrs. Walker Buxton to support the Zucker Institute for Applied Neurosciences (ZIAN) and its COVID-19 initiatives.
- Kay Bachmann continues to support ZIAN's COVID-19 efforts with a \$10,000 gift.
- Thomas Little donated \$10,000 to continue research and clinical trials within the Murray Center for Parkinson's Research.
- Anita Zucker contributed \$10,000 to support ZIAN and its COVID-19 initiatives.
- Judith Green, in honor of her grandson, contributed \$10,000 to support Dr. Ramin Eskandari's research lab.
- Bill Baker made a gift of \$5,000 to support ZIAN and its COVID-19 efforts.
- MUSC employee Debbie McCravy has left a generous gift in her estate plans to benefit the ALS Clinic.

COLLEGE OF MEDICINE

- College of Medicine alumni have recently contributed over \$200,000 to their respective class scholarship endowments.
- Don and Susie Pinosky d'Adesky established the David G. Pinosky, M.D. and Elsie P. Pinosky Endowed Scholarship with a gift of \$50,000. Dr. Pinosky is a 1959 graduate of the College of Medicine.
- Ms. Sabine Lang has contributed over \$35,000 to the Institute of Psychiatry's Hope Fund.
- Dr. Bobby Livingston (COM '65) and Mrs. Georgette Livingston contributed \$32,000 to the Robert A. Livingston, Jr., M.D. and Pauline Livingston Endowed Scholarship Fund. The fund balance now exceeds \$100,000.
- Over \$15,000 has been raised for the College of Medicine COVID-19 Research Fund.

MUSC COLLEGE OF NURSING

- Dr. Phyllis Bonham made a \$100,000 pledge to begin the Phyllis A. Bonham Doctoral Award to support doctoral students and research focusing on innovations in wound care.
- Dr. Christopher Clare pledged \$100,000 from the David Clare and Margaret Clare Foundation to continue his support of the college's new DNP and Certificate Program in Palliative Care. The MUSC College of Nursing is the first in the nation to offer this specialization in palliative care.
- Linda Wilkens '81 made a \$10,000 pledge to begin the Captain Robert Wilkens Nursing Scholarship in honor of her late husband. The scholarship will support students specializing in palliative care.
- Maureen Hamilton made a \$10,000 planned gift in addition to her recent \$50,000 pledge to endow the Olivette Garr Smith Scholarship in her late mother's name.

JAMES B. EDWARDS COLLEGE OF DENTAL MEDICINE

• Dentsply Sirona has verbally committed to give our Division of Prosthodontics one Primescan Intraoral scanner valued at \$65,000.

- Orthodontic supply company ORMCO contributed a variety of consumable patient products with a total value of \$21,812 to our Orthodontic Residency Program.
- Dental air and vacuum system company, Air Techniques, contributed two Scan X Duo Units with Scan X PSP flexible plate technology to our radiology clinic for our student curriculum. The value of the donation is \$21,390.
- Acteon, North America donated nearly \$17,000 worth of kits for bone surgery, sinus lift, intra lift, extraction, and crest splitting to our Division of Graduate Periodontics.

MUSC COLLEGE OF PHARMACY

- In response to the COVID crisis, the College of Pharmacy has shifted its Awards and Hooding Ceremony to a virtual ceremony. To celebrate the MUSC College of Pharmacy Class of 2020 the college has reached out to the entire MUSC pharmacy family, alumni, donors, faculty, staff and students to assist in the "20 Days of Celebrating the Class of 2020" social media campaign which takes place April 20-May 16.
- To thank and encourage our MUSC Pharmacy family, the college has reached out to alumni and donors to gather stories of how pharmacists are impacting the COVID- 19 crisis. Highlights have been posted on the college's social media, both Facebook and Instagram, and the college's blog, https://pharmacy.musc.edu/

OFFICE OF ALUMNI AFFAIRS

College of Dental Medicine

- The annual JBE CODM Homecoming weekend was held Feb. 21-23. More than 225 attended the Saturday evening class reunion celebrations and oyster roast. Also hosted that weekend was the Dean's Welcome Reception, continuing education and a student sponsored golf tournament.
- The DSAC hosted a specialty seminar for all dental students. The panel consisted of local alumni in various specialties; designed to give the students a look at the specialties and the day to day of running a practice. This annual seminar is always well-received.

Planning continues for alumni receptions in Greenville and Charleston.

S.C. Commission on Higher Education Notification of Change – New Certificate Program Proposal

(One Program per Form)

Name of Institution: Medical University of South Carolina									
Name of Certificate Program: Certificate in Innov Teaching in Healthcare Educ									
Certificate Program Designation: Undergraduate	□ Post-baccalaureate	☑ Post-master's							
Proposed Date of Implementation:									
CIP Code:									
Delivery Site(s):									
Delivery Mode: Traditional/face-to-face *select if less than 25% online	_	e ybrid (50% or more online) ybrid (25-49% online)							
	Other dista	nnce education (explain if selected)							
Submission Date:									
Institutional Approvals and Dates of Approved College of Graduate Studies: Approved Education Advisory Council: If Approved Provost's Council: DATE Approved Board of Trustees: DATE	March 3, 2020								

Purpose

State the nature and purpose of the proposed program, including program objectives, target audience, and centrality to institutional mission.

Purpose of the Proposed Program

The purpose of the online Certificate in Innov Teaching in Healthcare Educ is to provide opportunities for participants to gain conceptual knowledge and skills needed to serve as outstanding teachers and effective leaders in healthcare education. Many healthcare professionals have focused their careers on becoming experts in their chosen fields of study, not necessarily on how to teach in their area of expertise. However, we ask these scientists and healthcare professionals to teach and to do so well, without the benefit of sufficient instruction or support in effective teaching methods. The way healthcare professionals have been educated has changed very little in the past 100 years despite the

dramatic changes in the world of healthcare. These rapid changes in the science of healthcare and the need for future practitioners to remain competent as the healthcare environment evolves is a major challenge this Certificate aims to resolve. This Certificate will prepare healthcare professionals to teach so that today's healthcare student will learn in meaningful and integrated ways.

Admission to this 12-credit program will occur each Fall semester. The program will consist of three consecutive courses. Each course will be 4 credit-hours and the first course in the sequence will be offered during the Fall semester, the second during the Spring semester, and the third during the Summer semester. The format is designed to provide a curriculum that focuses on innovative and evidence-based teaching methods, scholarship and educational technology.

Program Objectives

The Certificate prepares participants to be effective and innovative teachers in the healthcare professions.

Graduates will leave the program:

- Understanding how adults learn
- Able to effectively integrate technology and innovative teaching methods in all types of learning experiences
- With skills to design curriculum, conduct assessments and carry out educational research

Target Audience

This program is designed to accommodate a broad audience including healthcare professionals that teach students, residents, fellows and working healthcare professionals in traditional and clinical environments, as well as staff that are involved in teaching efforts.

Centrality to the Institutional Mission

The Medical University of South Carolina focuses on delivering high quality, innovative education to all of its learners. MUSC's mission is to preserve and optimize human life in South Carolina and beyond. One of the five goals for the MUSC Imagine 2020 initiative is to foster innovative education and learning. MUSC aims to evolve learning methods and translate educational principles to foster a lifelong learning environment for students, staff, and faculty. MUSC provides an interprofessional environment for learning, discovery, and healing through (1) education of health care professionals and biomedical scientists, (2) research in the health sciences, and (3) provision of comprehensive health care. To most effectively educate health care professionals, educators would benefit from the competencies they will gain through this Certificate. Interprofessionalism, team building, and technology serves as the foundation to enhance the value of educational initiatives, which extend to patients and the communities served. The proposed Certificate program hits at the heart of MUSC's focus on innovative education by giving participants the opportunity to practice a variety of teaching methods, expand their understanding of how to effectively integrate new technologies into teaching and learning, and prepare students to implement emerging technologies into practice.

Assessment of Need

Provide an assessment of the need for the program for the institution, the state, the region, and beyond, if applicable.

Currently, there are no programs in the state of South Carolina that are significantly similar to this proposed Certificate. Recognizing the gap between the current state of teaching and the different teaching methods needed to encourage lifelong learning, the Medical University of South Carolina surveyed their faculty and staff in 2014, 2016, and 2018 to determine interest in earning a Certificate online focused on effective teaching in the healthcare professions. Each year there was significant interest from faculty and staff in different roles and at various points in their career.

Market analyses by outside firms also identified potential for growth for an online graduate-level program focused on teaching in the healthcare professions (EAB 2018; Wiley Education Services, 2018). The Wiley report indicated that while, "MUSC is uniquely positioned to do well in this market because of the depth and breadth of their health-related catalog", they recommended that MUSC test the market by offering a Certificate rather than a Master's, due to the small scale of the market. This supported the market analysis findings by EAB (formerly known as the Education Advisory Board). Based on the recommendations from two market analyses and the 2018 survey, it was decided to conduct further research prior to offering a Certificate. Three institutions offering similar programs were contacted. All indicated that their programs were successful because once they reached saturation within their own institutions, they began recruiting participants outside their institutions, both nationally and internationally. Through our analysis we identified interest, need, the unique position for growth potential in this market, and the fact that qualified faculty at MUSC expressed a desire to teach in the program.

In the surrounding region, there is a need for strong training of healthcare professional educators. EAB (2018) found that "Regional employer demand for graduate-level health professions education professionals grew 32 percent from July 2013 to December 2017 (i.e., from 580 to 768 postings). Regional demand for graduate-level health professions education professionals grew more than national demand for graduate level health professions education professionals in this period (i.e., 32 percent regionally compared to 18 percent growth nationwide)." The online Certificate in Innov Teaching in Healthcare Educ is in a position to support the growing need to train healthcare professionals in the surrounding region, as well.

Curriculum

List the courses required for the certificate (prefix, number, title, and credit hours). If new courses are being developed, provide the course descriptions for these courses and the plan and timeline for developing them.

Prefix	Number	Title	Credit Hour	Description	Development Timeline
		Foundations in Teaching	4 credit hours	The "Foundations in Teaching" course will examine historical, philosophical, legal and curricular factors that influence education and how this impacts student learning. Theories and frameworks related to teaching and the importance of designing instruction for all learners will be explored. Participants will analyze educational philosophies and develop a personal educational philosophy.	Fall 2020 – Spring 2021 with first delivery Fall 2021
		Innovation in Curriculum Design and Teaching Methods	4 credit hours	The "Innovation in Curriculum Design and Teaching Methods" course will focus on applying best practices for curriculum design, instructional strategies and innovative teaching technologies. Participants will analyze practical applications of curriculum design and how to apply these designs to teaching methods, incorporating technology when appropriate. Participants will also identify methods to prepare students o implement emerging technologies into their own practice.	Spring 2021 – Fall 2021 with first delivery Spring 2022
		Assessment and Educational Research	4 credit hours	The "Assessment and Educational Research" course will focus on developing required skills for effectively assessing adult learners and examining opportunities for action research components within an educational setting. Special attention will be given to exploring and applying a variety of assessment techniques and	Fall 2021 – Spring 2022 with first delivery Summer 2022

		investigating research methods	
		and opportunities.	

Projected Enrollment

Year	Fall Headcount	Spring Headcount	Summer Headcount
2021	10	10	10
2022	11	11	11
2023	12	12	12
2024	13	13	13
2025	14	14	14

Faculty

State whether new faculty, staff or administrative personnel are needed to implement the program; if so, discuss the plan and timeline for hiring the personnel. Provide a brief explanation of any personnel reassignment as a result of the proposed program modification.

The Certificate in Innov Teaching in Healthcare Educ does not require any new faculty, staff, or administrative personnel. The program will utilize existing faculty and staff from MUSC to develop the program, design the courses, facilitate the courses, and administer the program. MUSC current employs several doctorate and masters prepared education technology and education specialists who are qualified to facilitate courses in this program. Current personnel who have a significant time commitment in the program will have position adjustments to secure adequate time is spent on ensuring the success of the program.

Resources

Identify any library, instructional equipment and facilities needed to support the modified program. For facilities, identify new facilities or modifications to existing facilities needed to support the program. If the certificate will be delivered at a site not previously approved by the Commission, provide assurances that the facilities are adequate to support the proposed instruction.

Library Resources: The MUSC Libraries has adequate online databases and a Library Liaison program to support participants in their research.

Equipment: MUSC classrooms and conference rooms are equipped with technology to host synchronous online meetings without additional hardware or software to be installed on individual computers. Additionally, MUSC has a state-of-the-art recording studio and media group to assist faculty with developing high-quality online videos to engage participants in content.

Facilities: With the program being 100% online, no new facilities or modifications to existing facilities are needed.

Financial Support*

Sources of Financing by Year										
Category 1 st 2 nd 3 rd Total										
Tuition Funding	\$72,000	\$80,784	\$89,891	\$242,675						
Other Funding	\$7,684	\$8,622	\$9,593	\$25,899						
Total	\$79,684	\$89,406	\$99,484	\$268,574						
	Estimated Costs Assoc	iated with Implementing th	ne Program by Year							
Category	1 st	2 nd	3 rd	Total						
Program Administration and Faculty and Staff Salaries	\$41,903	\$42,702	\$43,516	\$128,121						
Facilities, Equipment, Supplies, and Materials	0	0	0							
Library Resources	0	0	0							
Other (specify) A&S	\$37,204	\$40,674	\$44,145	\$122,023						
Total	\$79,107	\$83,376	\$87,661	\$250,114						
Net Total (i.e., Sources of Financing Minus Estimated Costs)	\$578	\$6,030	\$11,823	\$81,431						

^{*}Based on Projected Enrollment of:

Year 1 – 10 participants

Year 2 – 11 participants

Year 3 – 12 participants

Budget Justification

Provide a brief explanation for all of the costs and sources of financing identified in the Financial Support table.

YEAR 1

Tuition and Student Fees

The cost of one semester hour toward the Certificate is \$600 for a total of \$2,400 for each 4-hour course. A "student fee" of \$861 per semester is also required. With tuition and fees included, each semester/module for the first year will total \$3,261 per participant.

Year 1 Enrollment and Revenue:

The goal for the first year of the program is to enroll 10 participants. Based on total tuition, student fees and 10 participants, the program would generate a **total tuition of \$72,000**.

Year 1 Associated Costs:

Faculty Salary plus Fringe Benefits	\$ 24,840
Course Director plus Fringe Benefits	\$ 12,972
Administrative Support plus Fringe Benefits	\$ 2,070
Activity & Service Fee (A&S)	\$ 37,204
Total Associated Costs	\$ 79,107
Total Tuition	\$ 72,000
Other Program Revenues	\$ 7,684
Total Program Revenues	\$ 79,684
Minus Total Associated Costs	\$ 79,107
Net Profit**	\$ 587

YEAR 2

Year 2 Enrollment and Revenue:

The goal for the second year of the program is to enroll 11 participants. Based on total tuition, student fees and 11 participants, the program would generate a **total tuition of \$80,784**.

Year 2 Associated Costs:

Faculty Salary plus Fringe Benefits Course Director plus Fringe Benefits Administrative Support plus Fringe Benefits Activity & Service Fee (A&S)	\$ 25,337 \$ 13,231 \$ 2,111 \$ 40,674
Total Associated Costs	\$ 83,376
Total Tuition Other Program Revenues	\$ 80,784 \$ 8,622
Total Program Revenues Minus Total Associate Costs	\$ 79,684 \$ 83,376
Net Profit	\$ 6,030

YEAR 3

Year 3 Enrollment and Revenue:

The goal for the second year of the program is to enroll 12 participants. Based on total tuition, student fees and 12 participants, the program would generate a **total tuition of \$89,891**.

Year 2 Associated Costs:

Faculty Salary plus Fringe Benefits	\$ 25,844
Course Director plus Fringe Benefits	\$ 13,496
Administrative Support plus Fringe Benefits	\$ 2,154
Activity & Service Fee (A&S)	\$ 44,145
Total Associated Costs	\$ 87,661
Total Tuition	\$ 89,891
Other Program Revenues	\$ 9,593
Total Program Revenues	\$ 79,684
Minus Associate Costs	\$ 87,661
Net Profit	\$ 11,823

There is no other funding identified at this time.

**Since this Certificate program will be 100% online, there are also no additional costs for facilities, equipment, supplies, materials, and/or library resources.

THE MEDICAL UNIVERSITY OF SOUTH CAROLINA

Monthly Financial Reports

Table of Contents

For the Nine (9) Month Period Ended March 31, 2020

	<u>Page</u>
Statement of Net Position	1
University Budgeted Funds Comparison to Budget	2
Direct Expenditures on Federal Grants and Contracts (By Responsibility Center)	3
Notes to the Financial Statements	4-5
Summary of Current Debt Obligations and Analysis of Available Bonded Debt Capacity	6
Statement of Revenues, Expenses and Changes in Net Position For Affiliated Organizations	7

As of March 31, 2020		University	1	Area Health Education Consortium	CHS Development Company	
Assets & Deferred Outflows						
Cash and Cash Equivalents	\$	315,292,752	\$	9,076,742	\$	_
Cash and Cash Equivalents - Restricted	Ψ	36,653,239	Ψ	3,010,142	Ψ	613,987
State Appropriation Receivable		35,147,194		2,807,869		013,907
Student Tuition and Fees Receivable		906,426		2,007,009		_
Student Loan Receivable				-		_
		11,554,155		45 407		-
Grants and Contracts Receivable		45,573,285		15,127		-
Capital I assa Bassinahla		-		-		0 000 700
Capital Lease Receivable		-		-		8,293,782
Other Receivables		3,239,624		-		-
Investments		-		-		463,278
Prepaid Items		18,021,265		-		590,848
Capital Assets, net of Accumulated Depreciation		392,836,746		-		-
Due from Hospital Authority		8,046,253		-		-
Due from Other Funds		109,139,607		-		-
Bond Issue Costs		-		-		-
Derivative Instruments Fair Value / Deferred Outflows		-		-		-
Deferred loss on Debt Refinancing		63,029		-		114,727
Deferred Outflows-Pensions		76,178,199		-		-
Deferred Outflows-OPEB		34,741,704				
Other Assets	_					-
Total Assets & Deferred Outflows	\$	1,087,393,478	\$	11,899,738	\$	10,076,622
Liabilities & Deferred Inflows						
Accounts Payable	\$	11,904,293	\$	-	\$	-
Accrued Payroll and Other Payroll Liabilities		16,321,905		-		-
Accrued Compensated Absences		28,325,177		156,397		-
Deferred Revenue		58,307,054		2,791,114		-
Retainages Payable		-		-		-
Long-Term Debt		142,432,995		-		8,840,000
Interest Payable		1,365,858		-		49,726
Deposits Held for Others		4,097,359		84,044		-
Due to Hospital Authority		-		-		-
Due to Other Funds		1,493,427		-		-
Federal Loan Program Liability		11,936,698		-		-
Derivative Instruments Fair Value / Deferred Inflows		-		-		-
Net Pension Liability		500,817,500		-		-
Net OPEB Liability		470,918,641				
Deferred Inflows-Pensions		3,735,240		_		_
Deterred Inflows-OPEB		34.371.909				
Deferred Inflows-OPEB Other Liabilities		34,371,909 29,957,238		-		-
	\$		\$	3,031,555	\$	8,889,726
Other Liabilities	\$	29,957,238	\$	3,031,555 8,868,183	\$	8,889,726 1,186,896

			Budget	Pro	orated Budget (Note)		Actual		Variance	
Revenues			<u> </u>		•					
Federal Grants & Contracts		\$	146,990,810	\$	110,243,108	\$	103,466,417	\$	(6,776,691)	U
Federal Grants Indirect Cost Recoveries			44,616,339		33,462,254		28,748,433		(4,713,821)	U
State Grants & Contracts			8,695,448		6,521,586		7,519,417		997,831	F
Private Grants & Contracts			27,067,189		20,300,392		23,151,733		2,851,341	F
Private Grants Indirect Cost Recoveries			4,893,753		3,670,315		4,629,951		959,636	F
Total Grants & Contracts			232,263,539		174,197,655		167,515,951		(6,681,704)	
State Appropriations			83,176,177		62,382,133		62,649,758		267,625	
Tuition and Fees			105,430,198		79,072,649		79,131,840		59,191	F
Pass-Through Revenues			85,328,707		63,996,530		69,673,414		5,676,884	F
Gifts			19,666,634		14,749,976		12,849,379		(1,900,597)	U
Transfers from (to) MUSC Physicians			82,735,959		62,051,969		59,236,494		(2,815,475)	
Sales and Services of Educational Departments			17,914,157		13,435,618		14,472,000		1,036,382	
Sales and Services of Auxiliary Enterprises			16,342,505		12,256,879		11,805,755		(451,124)	U
Interest and Investment Income			22,191		16,643		92,145		75,502	F
Endowment Income			4,098,052		3,073,539		3,246,017		172,478	F
Miscellaneous			11,888,926		8,916,695		10,878,342		1,961,647	F
Miscellaneous - Residents			7,800,000		5,850,000		6,376,864		526,864	F
Authority Revenue			81,725,359		61,294,019		57,058,319		(4,235,700)	U
Authority Revenue - Residents			58,146,923		43,610,192		42,111,160		(1,499,032)	U
Intra-Institutional Sales			41,930,074		31,447,556		30,658,276		(789,280)	U
Total Other			616,205,862		462,154,398		460,239,763		(1,914,635)	U
То	tal Revenues		848,469,401		636,352,053		627,755,714		(8,596,339)	U
Expenditures									, , , ,	
Salaries		\$	321,508,699	\$	241,131,526	\$	231,952,042	\$	9,179,484	F
Miscellaneous Personnel Expenditures			5,709,819		4,282,364		5,410,105		(1,127,741)	U
Fringe Benefits			118,937,808		89,203,356		88,716,542		486,814	F
Total Personnel		\$	446,156,326	\$	334,617,246	\$	326,078,689	\$	8,538,557	F
Contractual Services		\$	164,767,692	\$	123,575,770	\$	111,445,607	\$	12,130,163	F
Pass-through Expenditures		Ψ	85,328,707	Ψ	63,996,530	Ψ	69,673,414	Ψ	(5,676,884)	
Supplies			52,883,165		39,662,374		42,705,290		(3,042,916)	
Fixed Charges			43,269,649		32,452,237		33,699,967		(1,247,730)	
Equipment			12,286,193		9,214,645		5,580,356		3,634,289	
Travel			4,861,699		3,646,274		3,126,701		519,573	
Trainee / Scholarships			20,450,611		15,337,958		16,707,723		(1,369,765)	
Other Expenses			4,175,187		3,131,390		2,199,097		932,293	
Debt Service			6,545,371		4,909,028		4,909,028			F
Total Other		\$	394,568,274	\$	295,926,206	\$	290,047,183	\$	5,879,023	
	Expenditures	\$	840,724,600	Þ	630,543,452	Þ	616,125,872	Þ	14,417,580	
Other Additions (Deductions)			(14 452 042)		(10.920.792)		(11.050.201)		(210 F10)	
Transfers from(to) Plant Funds			(14,453,042)		(10,839,782)		(11,059,301)		(219,519)	
Other Transfers			(36,016)		(27,012)		(393,496)		(366,484)	
Prior Year Fund Balance Usage	(Dl(!)	_	15,888,982	•	11,916,737	•	10,413,549	•	(1,503,188)	
Total Other Additions	(Deductions)		1,399,924		1,049,943		(1,039,248)		(2,089,191)	
NET INCREASE (DECREASE) in Fund Balance		\$	9,144,725	\$	6,858,544	\$	10,590,594	\$	3,732,050	F
Non-Budgeted Items										
Net Unfunded Pension Expense							(22,433,367)			
Net Unfunded OPEB Expense							(4,539,568)			
Depreciation							(27,397,135)			
Endowment Gains/Losses							680,845			
Endowment Gains/2033e3										
Gain (Loss) on Disposition of Property							(356,579)			
							(356,579) (926,730)			

The Medical University of South Carolina

Direct Expenditures on Federal Grants and Contracts (By Responsibility Center) For the 9 Month Period Ending March 31, 2020

Administration	831,870
College of Dental Medicine	1,160,967
College of Graduate Studies	1,721,394
College of Health Professions	4,476,911
College of Medicine	78,583,371
College of Nursing	4,351,333
College of Pharmacy	670,285
Hollings Cancer Center	1,879,604
Library	486,763
Office of Sponsored Programs	25,412
	\$94,187,910

NOTE: The federal direct expenditures shown above were incurred by the University.

The federal grant and contract revenue earned to cover these direct expenditures.

was \$94,187,910 .

In addition to this federal grant and contract revenue, the University received \$28,748,433 in federal monies to reimburse it for Facilites and Administration (F+A) costs incurred to administer the above federal grants and contracts. \$28,502,796 of the F+A recoveries received is unrestricted which means the University can use it for any of its operating needs. The remaining \$245,637 represents the F+A recoveries on non-research federal grants and contracts. This amount is required to be remitted to the State.

University direct federal expenditures	\$94,187,910
Facilites and Administration costs	\$28,748,433
Federal operating grants and contracts	\$122,936,344

THE MEDICAL UNIVERSITY OF SOUTH CAROLINA

NOTES TO THE FINANCIAL STATEMENTS

March 31, 2020

Note 1. Basis of Presentation

This financial statement provides summarized information for The Medical University of South Carolina (MUSC) and its affiliated organizations in discrete columns on the same page. The purpose of this financial report is to provide information that will be helpful to those who must make decisions about MUSC.

Note 2. State Appropriations

State appropriations revenue is prorated evenly over the twelve month period for which the funds are to be spent.

Note 3. Cash and Cash Equivalents - Restricted

Cash and cash equivalents - restricted include bond proceeds, the debt service reserve accounts, and the debt service fund accounts.

Note 4. Capital Assets, Net of Accumulated Depreciation

The University's capital assets, net of accumulated depreciation consists of the following:

Construction in progress	\$ 8,743,690
Land/Bldgs/Equipment/Accumulated depreciation	384,093,056
Capital Assets, Net of Accumulated Depreciation	\$ 392,836,746

Note 5. Construction in Progress

Construction in progress consists of the following projects and expenditures to date and is included in Capital Assets, Net of Accumulated Depreciation on the Statement of Net Position.

	Ju	ın 30, 2019	Fiscal Ye	ar 2	019	M	ar 31, 2020	
		Balance	Added		Capitalized	Balance		
Energy Performance Contract	\$	222,401	\$	5,868,420	\$	-	\$	6,090,821
Courtenay Dr. Garage		400,485		1,980,574		-		2,381,059
New College of Pharmacy Addition		301,771		2,390,255		-		2,692,026
Others less than \$1,000,000 (ending balance)		713,905		(2,902,179)		(231,942)		(2,420,216)
Total construction in progress	\$	1,638,562	\$	7,337,070	\$	(231,942)	\$	8,743,690

Note 6. Deferred Revenue

The University's deferred revenue consists of the following:

State appropriations	\$ 29,349,427
Grants and contracts	8,898,316
Student tuition and fees	13,216,088
Other	6,843,223
Total Deferred Revenue	\$ 58,307,054

THE MEDICAL UNIVERSITY OF SOUTH CAROLINA

NOTES TO THE FINANCIAL STATEMENTS March 31, 2020

Note 7. Long Term Liabilities

The University's long term liabilities consist of the following:

Obligations under capital leases	\$ 48,515,538
Higher Ed Refunded Revenue bond payable	20,965,000
State Institution bonds payable	38,495,000
Energy Performance Note Payable	30,881,657
Premium on State Institution bonds payable	2,170,545
Premium on Refunding Revenue Bonds	1,405,255
Total Long Term Liabilities	\$ 142,432,995

Note 8. Summary of Net Position

The University implemented GASB Statement No. 68, *Accounting and Financial Reporting for Pensions* in fiscal year 2015 and GASB Statement No. 75, *Accounting and Financial Reporting for Post Employment Benefits Other Than Pensions (OPEB)* in fiscal year 2018. These statements require participating employers to report their proportionate share of the plans' net pension liability and OPEB liabilities, pension and OPEB expense and deferred outflows and inflows. In fiscal year 2019, excluding the GASB 68 and GASB 75 impact, the University's unrestricted net position increased \$28.2 million for a total of \$165.4 million. In fiscal year 2018, excluding the GASB 68 and GASB 75 impact, the University's net position increased \$0.6 million for a total of \$137.2 million. In fiscal year 2017, excluding the GASB 68 and GASB 75 impact, the University's unrestricted net position increased \$10.5 million for at total of \$136.7 million. In fiscal year 2016, excluding the GASB 68 impact, the University's unrestricted net position increased \$25.4 million for a total of \$126.2 million.

	Per annual CAFR								
		FY2019 FY2018			FY2017		FY2016		
Net investment in capital assets	\$	290,960,785	\$	318,787,398	\$ 335,952,501	\$	350,908,685		
Restricted									
Nonexpendable		91,997,286		91,314,812	90,977,372		90,351,534		
Expendable		113,211,622		99,701,424	93,054,368		83,504,525		
Unrestricted (exclusive of GASB 68 and 75 liabilities)		165,423,830		137,210,133	136,658,030		126,194,356		
Unrestricted (including GASB 68 and 75 liabilities)		(841,631,771)		(812,662,227)	(346,845,010)		(340,496,507)		
Total net position	\$	(180,038,248)	\$	(165,648,460)	\$ 309,797,261	\$	310,462,593		

Medical University of South Carolina Summary of Current Debt Obligations

(\$\$ in thousands)

		Original Issue	Purpose	Autho	standing & orized as of Mar-2020
State Institution Bonds (SIB)					
2005 Refunding	\$	19,045	Advance refunding on SIB2000A	\$	-
SI BAN 2012		30,000	College of Dental Medicine Building		-
SIB 2011D		18,950	Deferred maintenance projects		12,005
SIB 2012B refunding		12,645	Refunding SIB 2001C, 2003D, & 2003J		3,845
SIB 2016D		30,095	Refunding SIB 2005A & convert BAN		22,645
	\$	122,735			
Current SIB Debt Authorized a	nd Issue	d		\$	38,495
Notes Payable - JEDA	\$	32,985	Construction of College Health Health Profession facilities	<u>\$</u>	8,840
Lease Revenue Bonds LRB 1995 A & B	\$	13,201	Thurmond Biomedical Center	\$	<u>-</u>
Refunding Revenue Bonds, Se 2017	ries 2011 \$	7 25,115	Refunding of Higher Ed Revenue Bonds	\$	20,965
Energy Performance Note Paya EPNP 02-27-19	able _ <u>\$</u>	30,000	Energy Savings	\$	30,882

MUSC Affiliated Organizations Statement of Revenues, Expenses and Changes in Net Position For the Nine (9) Month Period Ending March 31, 2020

To the Nine (3) Month Fellod Ending March 31, 2020	Area Health Education Consortium	CHS Development Company			
Operating Revenues					
Student Tuition and Fees	\$ -	\$ -			
Federal Grants and Contracts	311,174	-			
State Grants and Contracts	50,646	-			
Local Government Grants and Contracts	-	-			
Nongovernmental Grants and Contracts	-	-			
Sales and Services to Hospital Authority	130,000	-			
Sales and Services of Educational and Other Activities	600	-			
Sales and Services of Auxiliary Enterprises	-	-			
Interest Income	-	322,700			
Other Operating Revenues	29,657				
Total Operating Revenues	522,077	322,700			
Operating Expenses					
Compensation and Employee Benefits	2,147,168	-			
Pension Benefits					
OPEB Expense					
Services and Supplies	2,060,994	6,569			
Utilities	-	-			
Scholarships and Fellowships	-	-			
Refunds to Grantors	-	-			
Interest Expense	-	200,603			
Depreciation and Amortization		117,262			
Total Operating Expenses	4,208,162	324,434			
Operating Income (Loss)	(3,686,085)	(1,734)			
Nonoperating Revenues (Expenses)					
State Appropriations	8,373,342	-			
State Appropriations - MUHA	-	-			
Gifts and Grants Received	-	-			
Investment Income	7,631	-			
Interest Expense	-	-			
Gain (Loss) on Disposal of Capital Assets	-	-			
Transfers From (To) Other State Agencies	-	-			
Other Nonoperating Revenues (Expenses), net					
Net Nonoperating Revenues (Expenses)	8,380,973				
Income (Loss) Before Other Revenues, Expenses, Gains, Losses and Transfers	4,694,888	(1,734)			
Capital Appropriations	-	-			
Capital Grants and Gifts	-	-			
Additions to Permanent Endowments	-	-			
Transfers From (To) MUSC Physicians (UMA)	-	-			
Transfers From (To) AHEC	1,667	-			
Transfers From (To) CHS Development	-	(13,083)			
Transfers From (To) Facilities Corporation					
Increase (Decrease) In Net Position	\$ 4,696,555	\$ (14,817)			

MUSC Physicians and Carolina Family Care

Interim Financial Statements For the nine month period ending March 31, 2020

MUSCP Executive Summary	1
MUSCP Actual to Budget Variance	2
MUSCP Statement of Net Position	3-4
CFC Executive Summary	5
CFC Actual to Budget Variance	6
CFC Statement of Net Position	7-8
CFC Statement of Revenues, Expenses, and	9
Changes in Net Position - detailed	
CFC Statement of Revenues, Expenses, and	10-14
Changes in Net Position - RHN	
Consolidated Due To and Due From	15

Medical University of South Carolina Physicians

Executive Summary As of March 31, 2020

Charges:

- YTD-7% over budget and 8% over last year
- Month of March: 6% under budget and 2% under last year
- Top 5 clinical departments: Ophthalmology, Psychiatry, Medicine, Neurology, Radiology
- Bottom 5 clinical departments: Radiation Oncology, Urology, Neurosurgery, Otolaryngology Emergency Medicine

Payments

- YTD-6% over budget and 6% over last year
- Month of March: 9% over budget and 9% over last year
- Strong revenue cycle performance in 33 Days in AR days and \$89 per wRVU

Income/(Loss):

- \$22.6M Operating Income; 5.6% operating margin
 - o \$24.3M favorable variance to budget
 - \$16.8M favorable in net clinical service revenue
 - \$9.6M favorable in purchased services reimbursement
 - \$1.7M Value Bonus Program
 - \$1.3M ELC/ICCE Bonuses
 - \$875K Transplant support added after budget
 - \$975K Coverage model increases
 - \$2.3M other COM increases: Medical Director, Hospital Leadership, SMP
 - \$4.7M unfavorable in salaries, wages and benefits
 - \$4.6M Z incentive accruals unbudgeted, being reversed by June
 - \$1.1M unfavorable MUSCP Reimb. for Education & Research timing difference
 - \$2.4M unfavorable Contractual services
 - \$450K HCC Bike Race
 - \$434K COM invoices unbudgeted
 - \$172K Bank charges over budget
 - \$156K Non-compete litigation
 - \$426K Collection fees over budget
 - \$77K Software purchases over budget
- \$3.6M Net Income; .9% net margin
 - o \$1.2M unfavorable variance to budget
 - \$25M Unrealized loss on investments

Balance Sheet:

- Days cash on hand: 274 days; increased from 256 days in March 2019
- Current ratio: 6.5
- Net Position: \$341.8M; increased by \$22.6M compared to March 2019

Pension:

• YTD expense: \$28M; increased by 4% compared to YTD March 2019

MUSC Physicians

(A Component Unit of MUSC)

Statement of Revenues, Expenses and Changes in Net Position For the Nine Month Periods Ending March 2020

	Ma	arch 2020 YTD			Ma	arch 2020 YTD	
		Actual	_	Budget		Variance	%
Operating revenues							
Net clinical service revenue	\$	272,803,077	\$	255,953,080	\$	16,849,997	7%
Supplemental medicaid		37,665,152		36,225,000		1,440,152	4%
Other operating revenue		8,228,831		6,497,454		1,731,377	27%
MUHA reimbursement for ambulatory and revenue cycle		3,890,320		3,765,096		125,224	3%
Purchased services		72,767,345		63,136,767		9,630,578	15%
Grant salary reimbursement from MUSC		11,635,914		9,363,426		2,272,488	24%
Total operating revenues	\$	406,990,639	\$	374,940,823	\$	32,049,816	9%
Operating expenses							
Salaries, wages and benefits		268,371,430		263,711,100		(4,660,330)	(2%)
MUSCP reimbursement for education and research		59,362,280		58,262,680		(1,099,600)	(2%)
Supplies		27,222,968		26,136,023		(1,086,945)	(4%)
Contractual services		11,850,832		9,461,079		(2,389,753)	(25%)
Facility cost and equipment		6,037,677		6,842,606		804,929	12%
Professional liability insurance		4,511,146		3,936,370		(574,776)	(15%)
Depreciation		3,145,806		3,908,209		762,403	20%
Meals and travel		2,159,029		2,287,732		128,703	6%
Other expenses		352,040		574,935		222,895	39%
Faculty and staff recruitment		719,820		590,384		(129,436)	(22%)
Donations - transfer to MUSC Foundation and others		620,941		852,747		231,806	27%
Total operating expenses		384,353,969		376,563,865		(7,790,104)	(2%)
Operating income (loss)	\$	22,636,670	\$	(1,623,042)	\$	24,259,712	1495%
Nonoperating revenue (expenses)							
MUHA reimbursement for equipment - GRTC		113,491		825,000		(711,509)	(86%)
Investment income		(20,744,741)		4,314,641		(25,059,382)	(581%)
Interest expense		(2,562,983)		(2,451,837)		(111,146)	(5%)
Rental income		5,170,070		5,286,540		(116,470)	(2%)
Rent expense		(1,218,777)		(1,218,777)		-	0%
Gain (loss) on disposal of assets		175,101		(398,483)		573,584	144%
Total nonoperating revenue (expenses)	\$	(19,067,839)	\$	6,357,084	\$	(25,424,923)	(400%)
Change in net position	\$	3,568,831	\$	4,734,042	\$	(1,165,211)	(25%)

Notes:

Net Clinical service revenue: Charges and Collections over budget

Other operating revenue includes Board of Trustees Reimbursement 2016-2019 & \$700K in CMMI Program deposits

Purchased services over budget due to \$1.3M ELC bonuses, Transplant Support added after budget, Coverage model increases after budget, Value Based Program payment

Purchased services and Grant salary reimbursment previously shown netted against expenses

Salaries, wages and benefits over budget: Z accruals over budget (\$4.6M for 9 months)

R Transfers to University previously shown as non-operating; to transfer budgeted amount by year end

Contractual Services: \$1.6 million in unbudgeted purchased outside services, \$426K collection fees over budget, \$143K legal bills

for non-compete litigation unbudgeted, \$172K bank charges over budget, \$77K software over budget

 $Professional\ liability\ insurance: 30\%\ increase\ charged\ by\ the\ South\ Carolina\ Insurance\ Reserve\ Fund$

Recruitment increase is due to unbudgeted Division Director, which will be reimursed through Purchased Services

MUSC Foundation transfers previously shown as non-operating

MUHA reimbursement for GRTC equipment - budget included purchase of 2nd Linac which has not occurred

Investment income loss includes unrealized losses on investment of \$25M

Consolidated Statement of Net Position

ASSETS

Current assets:	М	arch 31, 2019	М	arch 31, 2020	Variance
Cash and cash equivalents	\$	67,067,822	\$	101,461,707	\$ 34,393,885
Investments		151,103,751		132,999,664	(18,104,087)
Receivables:					
Patient services - net of allowances for					
contractual adjustments of \$107,469,625					
bad debts of \$14,793,884		36,893,137		35,457,095	(1,436,042)
Due from the Medical University of South Carolina		5,729,268		1,880,642	(3,848,626)
Due from the Medical University Hospital Authority		3,608,537		3,110,557	(497,980)
Due from the Medical University Foundation		443,324		913,024	469,700
Due from MUSC Health Alliance		5,000		608,658	603,658
Due from Carolina Family Care, Inc.		8,197,779		11,082,806	2,885,027
Note receivable UMA/MHP		-		166,859	166,859
Investment / Advancements consolidated CFC		32,270,000		32,270,000	-
Due from Comprehensive Psychiatric Services		166,685		121,444	(45,241)
Prepaid rent - MUSC Foundation		338,226		338,226	-
Other current assets		4,004,969		24,352,332	 20,347,363
Total Current Assets	\$	309,828,498	\$	344,763,014	\$ 34,934,516
Noncurrent assets:					
Capital assets:					
Land		26,188,287		22,902,423	(3,285,864)
Buildings		49,509,671		50,904,456	1,394,785
Furniture and equipment		17,507,344		18,447,587	940,243
Leasehold improvements		51,809,202		55,373,485	3,564,283
Rental buildings under capital lease		13,989,600		13,989,600	-
Computer software		13,587,128		13,593,123	5,995
Less: accumulated depreciation and amortization		(78,248,399)		(82,361,545)	(4,113,146)
Prepaid rent - MUSC Foundation		6,227,498		5,528,193	(699,305)
Other assets		3,000,000		8,930,000	5,930,000
Investment in partnerships		4,229,689	-	3,833,215	 (396,474)
Total noncurrent assets	\$	107,800,020	\$	111,140,537	\$ 3,340,517
Total Assets	\$	417,628,518	\$	455,903,551	\$ 38,275,033
Deferred outflows of resources					
Deferred refunding cost		11,261,268		9,607,396	(1,653,872)
Deferred outflows-OPEB		242,371		-	(242,371)
Total deferred outflows	\$	11,503,639	\$	9,607,396	\$ (1,896,243)
Total Assets and Deferred Outflows	\$	429,132,157	\$	465,510,947	\$ 36,378,790
					 <u> </u>

Consolidated Statement of Net Position

LIABILITIES

	March 31, 2019		М	arch 31, 2020	Variance		
Current Liabilities		·	-	·	-		
Accounts payable	\$	3,677,647	\$	4,113,319	\$	(435,672)	
Accrued payroll		17,255,016		25,121,235		(7,866,219)	
Accrued payroll withholdings		5,839,622		6,731,028		(891,406)	
Accrued pension contribution		2,328,563		2,247,461		81,102	
Other accrued liabilities		2,216,482		2,370,664		(154,182)	
Due to Medical University Hospital Authority		4,056,031		5,954,232		(1,898,201)	
Due to MSV		(82,221)		(456,413)		374,192	
Accrued compensated absences		1,650,905		1,913,639		(262,734)	
Capital leases		389,779		54,832		334,947	
Bonds payable		3,055,000		4,890,000		(1,835,000)	
Total current liabilities	\$	40,386,824	\$	52,939,997	\$	(12,553,173)	
Noncurrent liabilities:							
Accrued compensated absences		1,454,484		1,648,002		(193,518)	
Capital leases		5,938		-		5,938	
Bonds payable		66,695,000		59,980,000		6,715,000	
Interest rate swap liability		-		18,606		(18,606)	
Deferred inflows-OPEB		75,381		85,799		(10,418)	
Fair value of derivative instruments		1,223,038		8,990,553		(7,767,515)	
Total noncurrent liabilities	\$	69,453,841	\$	70,722,960	\$	(1,269,119)	
Total liabilities	\$	109,840,665	\$	123,662,957	\$	(13,822,292)	
NET POSITION							
Invested in capital assets, net of related debt		52,983,421		58,712,466		(5,729,045)	
Unrestricted (deficit)		266,308,071		283,135,524		(16,827,453)	
Total Net Position	\$	319,291,492	\$	341,847,990	\$	(22,556,498)	
Total Liabilities, Inflows, & Net Position	\$	429,132,157		465,510,947		(36,378,790)	

Notes:

Cash, cash equivalents, and investments have increased due to Supplemental Medicaid FY18 received in FY19 Investments - market value adjustments

Due from MUSC decrease due to earlier collection of Supplemental Medicaid funds

Other current assets increase due to Supplemental Medicaid accrual

Other Assets - (Noncurrent) increase in collateral deposit for Swap

Land decreased due the sale of Porcher's Bluff

Accounts payable includes \$2M Infusion Drug accrual (also accrued last year)

 $Accrued\ payroll\ includes\ \$8.4M\ Y\ Incentive\ accrued\ (also\ accrued\ Y\ incentive\ last\ year),\ \$9.9\ Z\ Incentive\ accrual\ (also\ accrued\ Y\ incentive\ last\ year),\ \$9.9\ Z\ Incentive\ accrual\ (also\ accrued\ Y\ incentive\ last\ year),\ \$9.9\ Z\ Incentive\ accrual\ (also\ accrued\ Y\ incentive\ last\ year),\ \$9.9\ Z\ Incentive\ accrual\ (also\ accrued\ Y\ incentive\ last\ year),\ \$9.9\ Z\ Incentive\ accrual\ (also\ accrued\ Y\ incentive\ last\ year),\ \$9.9\ Z\ Incentive\ accrual\ (also\ accrued\ Y\ incentive\ last\ year),\ \$9.9\ Z\ Incentive\ accrual\ (also\ accrued\ Y\ incentive\ last\ year),\ \$9.9\ Z\ Incentive\ accrual\ (also\ accrued\ Y\ incentive\ last\ year),\ \$9.9\ Z\ Incentive\ accrual\ (also\ accrued\ Y\ incentive\ accrual\ year),\ \$9.9\ Z\ incentive\ accrual\ year)$

Fair value of derivative instruments are adjusted to actuals quarterly

Including Carolina Primary Care Physicians & MUSC Health Partners

Executive Summary

For the nine month period ending March 31, 2020

Charges:

Year to Date: 12.8% over budgetMonth to Date: 1.7% under budget

Payment:

Year to Date: 5.8% over budget
Month to Date: 3.4% over budget
43 Days in AR days and \$68 per wRVU

Income/(Loss):

- Year to Date: (\$4.2M) operating loss; (5.4%) operating margin
 - o (\$3.5M) unfavorable variance to budget
 - (\$1.5M) Self-insured health plan deficit
 - (\$2.1M) unfavorable in MUSCP corporate shared services
 - \$158K CMMI program funds received

Balance Sheet:

- Current ratio: .67
- Net Position: (\$2.8M) decreased by \$1.8M compared to March 2019
- Assets increased \$5.0M since March 2019
 - o \$6.5M increase in Cash and cash equivalents
 - o \$600K increase in Patient receivables
 - o \$2M increase in Investment in partnerships due to sale of Lowcountry Real Property
 - (\$3.2M) decrease in other current assets including deferred revenue for Supplemental Medicaid received early
- Liabilities decreased \$6.8M since March 2019
 - \$2.3M increase in Due to MUHA-RHN; \$2.0M due to FY19 and FY20 RHN management fee reversal
 - o \$4.4M owed to UMA for payments made to RHN

(Including Carolina Primary Care Physicians and MUSC Health Partners) Statement of Revenues, Expenses and Changes in Net Position For the Nine Month Periods Ending March 2020

	Ma	rch 2020 YTD Actual	Ma	rch 2020 YTD Budget	Ma	rch 2020 YTD Variance	%
Operating revenues		Actual		buuget		variance	
Net clinical service revenue	\$	50,643,326	\$	51,615,572	\$	(972,246)	(2%)
Supplemental medicaid		2,400,000		2,400,000		-	0%
Other operating revenue		1,929,285		2,762,175		(832,890)	(30%)
RHN provider practice strategic support		18,031,124		18,040,275		(9,151)	0%
Salary reimbursment for RHCs		2,051,199		2,949,269		(898,070)	(30%)
Purchased services		3,050,634		2,720,053		330,581	12%
Total operating revenues	\$	78,105,568	\$	80,487,344	\$	(2,381,776)	(3%)
Operating expenses							
Salaries, wages and benefits		63,310,540		62,705,031		(605,509)	(1%)
Supplies		3,823,597		3,894,185		70,588	2%
Contractual services		3,138,554		2,849,414		(289,140)	(10%)
Depreciation		262,112		242,373		(19,739)	(8%)
Facility cost and equipment		5,499,164		5,325,041		(174,123)	(3%)
Professional liability insurance		1,553,027		1,665,040		112,013	7%
Meals and travel		124,580		123,993		(587)	0%
Faculty and staff recruitment		162,153		5,676		(156,477)	(2757%)
MUSCP corporate shared services		2,901,692		2,784,428		(117,264)	(4%)
Purchased Services		1,375,626		925,932		(449,694)	(49%)
Other expenses		167,892		650,029		482,137	74%
Total operating expenses		82,318,937		81,171,142		(1,147,795)	(1%)
Operating income (loss)	\$	(4,213,369)	\$	(683,798)	\$	(3,529,571)	(516%)
Nonoperating revenue (expenses)							
Investment income		(471)		-		(471)	(100%)
Rental income		23,088		23,221		(133)	(1%)
Total nonoperating revenue (expenses)	\$	22,616	\$	23,221	\$	(605)	(3%)
Change in net position	\$	(4,190,753)	\$	(660,577)	\$	(3,530,176)	(534%)

Notes:

Other operating revenue includes \$726K write off of 2019 RHN Corporate Shared Services

Other operating revenue includes 1st & 2nd Quarter of New Provider Support \$778K; under budget \$262K

Other operating revenue includes unbudgeted CMMI program funds of \$158K

Salaries and benefits variance caused by unusually high claims in self-insured health plan. Total deficit of health insurance plan is (\$1.5M).

Contractual services includes budget overages:Legal fees (\$251K) bank charges (\$127K)

Consolidated Statement of Net Position

ASSETS

Current assets:	Ma	rch 31, 2019	Ma	rch 31, 2020	Variance
Cash and cash equivalents	\$	1,429,255	\$	7,925,515	\$ 6,496,260
Receivables:					
Patient services - net of allowances for					
contractual adjustments of \$25,071,331					
bad debts of \$3,968,426		4,888,089		5,504,703	616,614
Due from the Medical University of South Carolina		78,209		84,792	6,583
Due from the Medical University Hospital Authority		75,235		182,830	107,595
Due from MUSC Health Alliance		-		46,804	46,804
Other current assets		3,371,922		203,628	(3,168,294)
Total Current Assets	\$	9,842,710	\$	13,948,272	\$ 4,105,562
Noncurrent assets:					
Capital assets:					-
Furniture and equipment		1,696,432		1,361,934	(334,498)
Leasehold improvements		3,768,526		2,862,009	(906,517)
Computer software		46,563		46,563	-
Less: accumulated depreciation and amortization		(2,563,404)		(2,386,911)	176,493
Investment in partnerships	-	(1,242,139)		739,083	 1,981,222
Total noncurrent assets	\$	1,705,978	\$	2,622,678	\$ 916,700
Total Assets	\$	11,548,688	\$	16,570,950	\$ 5,022,262

Consolidated Statement of Net Position

LIABILITIES

	March 31, 2019			arch 31, 2020	Variance		
Current Liabilities							
Accounts payable	\$	350,762	\$	378,372	\$	(27,610)	
Accrued payroll		3,074,487		712,779		2,361,708	
Accrued payroll withholdings		390,040		231,113		158,927	
Accrued pension contribution		40,328		-		40,328	
Other accrued liabilities		826,067		4,548,692		(3,722,625)	
Due to Medical University Hospital Authority		57,497		91,832		(34,335)	
Due to UMA		8,197,779		11,082,806		(2,885,027)	
Note Payable UMA/MHP		-		166,859		(166,859)	
Due from MSV		565,064		190,016		375,048	
Due to MUHA - RHN / RHN Settlement		588,270		2,872,084		(2,283,814)	
Accrued compensated absences		156,772		475,629		(318,857)	
Total current liabilities	\$	14,247,066	\$	20,750,182	\$	(6,503,116)	
Noncurrent liabilities:							
Accrued compensated absences		143,542		451,540		(307,998)	
Total noncurrent liabilities	\$	143,542	\$	451,540	\$	(307,998)	
Total liabilities	\$	14,390,608	\$	21,201,722	\$	(6,811,114)	
NET POSITION							
Capital stock and Additional paid-in capital		32,270,000		32,270,000		-	
Invested in capital assets, net of related debt		2,314,867		2,145,707		(169,160)	
Unrestricted (deficit)		(37,426,787)		(39,046,479)		(1,619,692)	
Total Net Position	\$	(2,841,920)	\$	(4,630,772)	\$	(1,788,852)	
Total Liabilities & Net Position	\$	11,548,688	\$	16,570,950	\$	5,022,262	

Notes:

 $\textit{Cash-CFC}\ \textit{owes}\ \textit{UMA}\ \textit{for}\ \textit{payment}\ \textit{of}\ \textit{RHN}\ \textit{collections}\ \$4.4M$

Other current assets includes deferred revenue for Supplemental Medicaid \$3.2M

In FY19 RHN payroll accruals were housed in Accrued payroll, in FY20 all RHN accruals are housed in region specific accounts in Other accrued liabilities Due to MUHA - RHN includes the net advance from MUHA for RHN expenses and write-off of FY19 RHN shared services

Carolina Family Care, Inc. (Including Carolina Primary Care Physicians and MUSC Health Partners) For the Nine Month Periods Ending March 2020

Operating revenues		ast Cooper Radiology FY 2020 (1)		GRTC FY 2020 (2)		FY 2020	Re	gional Health Network FY 2020 (4)	N	Other 1HP entities FY 2020 (5)	Carolina amily Care FY 2020 (6)	CFC Total FY 2020 sum of (1)-(6)
Net clinical service revenue	Ś	1,250,570	Ś	_	Ś	535,911	Ś	34,347,644	\$	8,473	14,740,022	\$ 50,882,620
Supplemental medicaid	Ą	1,230,370	Ą	-	Ą	-	Ą	34,347,044	Ą	-	2,400,000	2,400,000
Other operating revenue		_		_		_		_		(725,551)	2,654,836	1,929,285
RHN provider practice strategic support		_		_		_		18,031,124		(723,331)	-	18,031,124
Salary reimbursment for RHCs		_		_		_		2,051,124		_	_	2,051,199
Purchased services		49,647		654,343		363,272		768,142		344,260	870,970	3,050,634
r di cilasca sci vices		43,647		051,515		303,272		700,242		311,200	 0,0,5,0	3,030,034
Total operating revenues		1,300,217		654,343		899,183		55,198,109		(372,818)	20,665,828	78,344,862
Operating expenses												
Salaries, wages and benefits		671,260		392,247		762,597		45,679,555		1,890,528	13,914,353	63,310,540
Supplies		-		-		3,362		2,112,461		8,597	1,699,177	3,823,597
Contractual services		494,711		2,561		999		1,616,128		7,215	1,016,940	3,138,554
Depreciation		-		-		-		-		-	262,112	262,112
Facility cost and equipment		-		-		43,494		3,775,047		14,697	1,665,926	5,499,164
Professional liability insurance		74,931		9,435		46,688		1,231,080		7,382	183,511	1,553,027
Meals and travel		-		1,109		2,118		66,929		38,746	15,678	124,580
Faculty and staff recruitment		-		-		-		159,013		499	2,641	162,153
MUSCP corporate shared services		-		-		-		393,627		1,342,986	1,165,079	2,901,692
Purchased services		-		90,000		-		105,564		-	1,180,062	1,375,626
Allocation of integrated costs		-		-		-		-		-	-	-
Other expenses		59,315		6,408		39,925		58,705		7,289	(3,750)	167,892
Total operating expenses		1,300,217		501,760		899,183		55,198,109		3,317,939	21,101,729	82,318,937
Operating income (loss) excl. AR accruals		-		152,583		-		-		(3,690,757)	(435,901)	(3,974,075)
AR accruals		4,685		-		-		-		-	(243,979)	(239,294)
Operating income (loss)	\$	4,685	\$	152,583	\$	-	\$	-	\$	(3,690,757)	\$ (679,880)	\$ (4,213,369)
Nonoperating revenues (expenses)											 22,616	22,616
Change in net position	\$	4,685	\$	152,583	\$		\$	-	\$	(3,690,757)	\$ (657,264)	\$ (4,190,753)

Notes

- (1) East Cooper Radiology income/losses are transferred to MSV where billings are made to East Cooper Hospital (\$220,176 per year) and MUHA. \$50K in reimbursement from MSV YTD.
- (2) Georgetown Hospital pays 18.5% of total collections to cover operating expenses of provider at GRTC
- (3) MUHA and Tidelands have each been billed 50% of FY20 losses related to Tidelands Neurosciences. Total loss YTD is \$363K.
- (4) MUHA funds 100% of deficit related to Regional Health Network
- (5) Other non-Primary Care entities:
 - (\$17K) Manager of Occupational Safety and Health MUHA, MUSC and UMA provide support
 - (\$1K) Skilled Nursing Facilities Specialist/Palliative Care MUHA will reimburse up to \$216K annually
 - (\$69K) Institutional Advancement lobbying costs
 - (\$1.5M) Group Health Insurance.
 - (\$17K) Charleston Cardiology
 - (\$13K) Modern Minds
 - (\$2.1M) Write-off of FY19 and FY20 RHN Shared Services
- (6) Q1 & 2 New Provider support from MUHA for is \$778K

Carolina Family Care, Inc. (Including Carolina Primary Care Physicians and MUSC Health Partners) Regional Health Network For the Nine Month Periods Ending March 2020

Operating revenues Net clinical service revenue Purchased services Other operating revenue	\$ Florence Actual (1) 23,039,338 256,685	\$ Marion Actual (2) 1,775,890 316,779	\$ Chester Actual (3) 4,309,600	\$ Lancaster Actual (4) 5,222,816 194,678	\$ Costs Actual (5)	 RHN Consol. Actual im of (1) - (5) 34,347,644 768,142	\$ RHN Consol. Budget 34,936,633 - 369	HN Consol. Variance (588,989) 768,142 (369)
Total operating revenues	\$ 23,296,023	\$ 2,092,669	\$ 4,309,600	\$ 5,417,494	\$ -	\$ 35,115,786	\$ 34,937,002	\$ 178,784
Operating expenses								
Salaries, wages and benefits	\$ 29,164,766	\$ 4,557,691	\$ 4,620,834	\$ 6,884,818	\$ 451,446	45,679,555	45,462,803	(216,752)
Supplies	1,097,095	167,087	378,380	469,434	465	2,112,461	1,997,256	(115,205)
Contractual services	696,879	92,073	197,782	397,519	231,875	1,616,128	1,525,947	(90,181)
Facility cost and equipment	2,251,688	206,188	409,484	907,687	-	3,775,047	3,527,200	(247,847)
Professional liability insurance	708,063	148,276	103,267	271,474	-	1,231,080	1,258,198	27,118
Meals and travel	36,994	6,508	3,597	12,446	7,384	66,929	43,928	(23,001)
Faculty and staff recruitment	118,867	2,114	765	13,901	23,366	159,013	81	(158,932)
MUSCP corporate shared services	240,112	43,299	43,299	66,917	-	393,627	1,867,003	1,473,376
Other expenses	35,229	6,478	2,718	14,250	30	58,705	244,130	185,425
Purchased services	63,805	9,668	18,557	13,534	-	105,564	-	(105,564)
Allocation of integrated costs	 471,614	 71,457	 71,457	100,038	 (714,566)	 -	 	
Total operating expenses	34,885,112	5,310,839	5,850,140	9,152,018	-	55,198,109	55,926,546	728,437
Operating income (loss)	\$ (11,589,089)	\$ (3,218,170)	\$ (1,540,540)	\$ (3,734,524)	\$ -	\$ (20,082,323)	\$ (20,989,544)	\$ 907,221
RHN provider practice strategic support	11,589,089	1,166,971	1,540,540	3,734,524	-	18,031,124	18,040,275	(9,151)
Salary reimbursment for RHCs	 <u>-</u>	 2,051,199	 	 <u>-</u>	 -	 2,051,199	 2,949,269	 (898,070)
Change in net position	\$ 	\$ -	\$ -	\$ -	\$ 	\$ 	\$ _	\$ -

Notes:

 $Purchased\ services\ in\ operating\ revenues\ includes\ Medical\ Directorships,\ FCALL\ payments,\ other\ salary\ reimbursements$

Salary Reimbursement for RHCs: 4 Regional Health Clinics in the Marion region are fully reimbursed for salaries and other expenses by MUHA. Income is not recognized but reimbursed directly to MUHA.

(Including Carolina Primary Care Physicians and MUSC Health Partners) Florence

Statement of Revenues, Expenses and Changes in Net Position

For the Nine Month Periods Ending March 2020

	Ma	arch 2020 YTD	Ma	arch 2020 YTD		ch 2020 YTD	
		Actual		Budget		/ariance	%
Operating revenues							
Net clinical service revenue	\$	23,039,338	\$	22,654,380	\$	384,958	2%
Purchased services		256,685		-		256,685	100%
Total operating revenues	\$	23,296,023	\$	22,654,380	\$	641,643	3%
Operating expenses							
Salaries, wages and benefits		29,164,766		29,326,516		161,750	1%
Facility cost and equipment		2,251,688		2,056,475		(195,213)	(9%)
MUSCP corporate shared services		240,112		1,132,573		892,461	79%
Supplies		1,097,095		1,136,521		39,426	3%
Professional liability insurance		708,063		708,075		12	0%
Contractual services		696,879		385,571		(311,308)	(81%)
Faculty and staff recruitment		118,867		-		(118,867)	(100%)
Other expenses		35,229		16,424		(18,805)	(114%)
Purchased Outside Services		63,805		-		(63,805)	(100%)
Meals and travel		36,994		15,443		(21,551)	(140%)
Allocation of integrated costs		471,614				(471,614)	(100%)
Total operating expenses		34,885,112		34,777,598	-	(107,514)	0%
Operating income (loss)	\$	(11,589,089)	\$	(12,123,218)	\$	534,129	4%
RHN provider practice strategic support		11,589,089		12,123,218		(534,129)	(4%)
Change in net position	\$		\$	_	\$		

(Including Carolina Primary Care Physicians and MUSC Health Partners) Marion

Statement of Revenues, Expenses and Changes in Net Position For the Nine Month Periods Ending March 2020

	Ma	rch 2020 YTD Actual	Ma	rch 2020 YTD Budget	rch 2020 YTD Variance	%
Operating revenues						
Net clinical service revenue	\$	1,775,890	\$	1,456,311	\$ 319,579	22%
Purchased services		316,779		-	316,779	100%
Total operating revenues	\$	2,092,669	\$	1,456,311	\$ 636,358	44%
Operating expenses						
Salaries, wages and benefits		4,557,691		4,815,986	258,295	5%
Facility cost and equipment		206,188		313,612	107,424	34%
MUSCP corporate shared services		43,299		197,129	153,830	78%
Professional liability insurance		148,276		173,713	25,437	15%
Supplies		167,087		130,849	(36,238)	(28%)
Contractual services		92,073		70,750	(21,323)	(30%)
Other expenses		6,478		8,625	2,147	25%
Meals and travel		6,508		2,025	(4,483)	(221%)
Faculty and staff recruitment		2,114		-	(2,114)	(100%)
Purchased services		9,668		-	(9,668)	(100%)
Allocation of integrated expenses		71,457		-	 (71,457)	(100%)
Total operating expenses		5,310,839		5,712,689	 401,850	7%
Operating income (loss)	\$	(3,218,170)	\$	(4,256,378)	\$ 1,038,208	24%
RHN provider practice strategic support		1,166,971		1,307,109	(140,138)	(11%)
Salary reimbursment for RHCs		2,051,199		2,949,269	 (898,070)	(30%)
Change in net position	\$	-	\$	-	\$ 	

(Including Carolina Primary Care Physicians and MUSC Health Partners) Chester

Statement of Revenues, Expenses and Changes in Net Position For the Nine Month Periods Ending March 2020

	Ma	rch 2020 YTD Actual	Ma	rch 2020 YTD Budget	Mar	%	
Operating revenues							
Net clinical service revenue	\$	4,309,600	\$	4,268,314	\$	41,286	1%
Other operating revenue		-		369		(369)	(100%)
Total operating revenues	\$	4,309,600	\$	4,268,683	\$	40,917	1%
Operating expenses							
Salaries, wages and benefits		4,620,834		4,516,376		(104,458)	(2%)
Facility cost and equipment		409,484		435,906		26,422	6%
Supplies		378,380		311,233		(67,147)	(22%)
MUSCP corporate shared services		43,299		211,973		168,674	80%
Contractual services		197,782		502,620		304,838	61%
Professional liability insurance		103,267		107,517		4,250	4%
Other expenses		2,718		23,067		20,349	88%
Meals and travel		3,597		9,108		5,511	61%
Faculty and staff recruitment		765		81		(684)	(844%)
Purchased services		18,557		-		(18,557)	(100%)
Allocation of integrated expenses		71,457		-		(71,457)	(100%)
Total operating expenses		5,850,140		6,117,881		267,741	4%
Operating income (loss)	\$	(1,540,540)	\$	(1,849,198)	\$	308,658	17%
RHN provider practice strategic support		1,540,540		1,849,198		(308,658)	(17%)
Change in net position	\$	_	\$		\$	<u>-</u>	

(Including Carolina Primary Care Physicians and MUSC Health Partners) Lancaster

Statement of Revenues, Expenses and Changes in Net Position For the Nine Month Periods Ending March 2020

	Ma	rch 2020 YTD Actual	Ma	rch 2020 YTD Budget	Ma	%	
Operating revenues							
Net clinical service revenue	\$	5,222,816	\$	6,557,628	\$	(1,334,812)	(20%)
Purchased services		194,678		-		194,678	100%
Total operating revenues	\$	5,417,494	\$	6,557,628	\$	(1,140,134)	(17%)
Operating expenses							
Salaries, wages and benefits		6,884,818		6,803,925		(80,893)	(1%)
Facility cost and equipment		907,687		721,207		(186,480)	(26%)
Supplies		469,434		418,653		(50,781)	(12%)
MUSCP corporate shared services		66,917		325,328		258,411	79%
Professional liability insurance		271,474		268,893		(2,581)	(1%)
Contractual services		397,519		567,006		169,487	30%
Other expenses		14,250		196,014		181,764	93%
Purchased services		13,534		-		(13,534)	(100%)
Faculty and staff recruitment		13,901		-		(13,901)	(100%)
Meals and travel		12,446		17,352		4,906	28%
Allocation of integrated expenses		100,038		-		(100,038)	(100%)
Total operating expenses		9,152,018		9,318,378		166,360	2%
Operating income (loss)	\$	(3,734,524)	\$	(2,760,750)	\$	(973,774)	(35%)
RHN provider practice strategic support		3,734,524		2,760,750		973,774	35%
Change in net position	\$	_	\$		\$	<u>-</u>	

FY2020 MUSCP Due to/Due From As of 3/31/20

	Outstanding	
. MUSCP/MUHA	Balance	Notes
MUSCP is due to pay MUHA	5 255 576	Balance consists of monthly recurring activity
MUHA is due to pay MUSCP	\$3,110,557	
Net: MUSCP is due to pay MUHA	\$2,145,019	Balance consists of monthly recarring activity
. MUSCP/MUSC		
MUSC is due to pay MUSCP	\$1,845,168	Balance consists of monthly recurring activity
MUSCP is due to pay MUSC		\$50k agency funds offset by monthly recurring activity
Net: MUSC is due to pay MUSCP	\$1,880,643	
. CFC/MUHA		
CFC is due to pay MUHA		Balance consists of monthly recurring activity
MUHA is due to pay CFC	· · · · · · · · · · · · · · · · · · ·	Balance consists of monthly recurring activity.
Net: MUHA is due to pay CFC	(\$20,041)	
. CFC/MUHA - RHN		
Total RHN accounts-Due to MUHA	\$2,872,084	Net Advance from MUHA for RHN expenses. Also includes AR, salary, AP accruals (non-cash); rent agreements
. CFC/MUSC		,,,,,,,,,,,,,,,,,,,,,,,,,,,,,,,,,,,,,,,
MUSC is due to pay CFC	\$84,792	Occupational Practice Manager Salary Reimbursement
. МНР/МИНА		
MUHA is due to pay MHP	\$8,090	Balance consists of monthly recurring activity
MHP is due to pay MUHA		Balance consists of monthly recurring activity
Net: MUHA is due to pay MHP	\$3,970	
. MSV		
MSV is due to pay CFC	84,043	

MEDICAL UNIVERSITY HOSPITAL AUTHORITY (MUHA) CONSENT AGENDA

Board of Trustees Meeting May 15, 2020 101 Colcock Hall/Via Teleconference

Authority Operations, Quality and Finance Committee Dr. Murrell Smith, Chair

Consent Agenda for Approval	
Item 21. Appointments, Reappointments and Delineation of Privileges	Dr. Phillip Warr Chief Medical Officer, MUHA
Consent Agenda for Information	
Item 22. Contracts and Agreements	David McLean Director, MUHA Legal Affairs
MUHA and MUSC Physical Facilities Committee Mr. Bill Bingham, Chair	
•	
Mr. Bill Bingham, Chair	Greg Weigle Chief Facilities Officer, MUSC

Board of Trustees Credentialing Subcommittee April 2020

The Medical Executive Committee reviewed the following applicants on April 15, 2020 and recommends approval by the Board of Trustees Credentialing Subcommittee effective 4.28.20

	Medical Staff Initial Appointment and Clin	nical Privileges	
Kelsey Wilson Allen, M.D.	Active Provisional	Pediatrics	
Saeed Elojeimy, M.D.,Ph.D.	Active Provisional	Radiology	
Jessica Jordan Hund, M.D.	Provisional Affiliate CFC - Colleague	Family Medicine	
Fernando A Navarro, M.D.	Provisional Affiliate- Colleague- Other	Surgery	Lancaster
Robert Pearce Turner, M.D.	Provisional Affiliate	Pediatrics	
	Medical Staff Reappointment and Clinic	cal Privileges	
Scott MacMillan Bradley, M.D.	Active	Surgery	
Frank Joseph Brescia, M.D.	Active	Medicine	
Andrew Sam Brock, M.D.	Active	Medicine	
Evelyn T. Bruner, M.D.	Active	Pathology & Lab.	
Ernest Ramsay Camp, M.D.	Active	Surgery	
Denise Carneiro-Pla, M.D.	Active	Surgery	
Shahryar Chowdhury, M.D.	Active	Pediatrics	
Carlee Ann Clark, M.D.	Active	Anesthesiology	
Ernest Benjamin Clyburn, M.D.	Active	Medicine	
Deborah Jo Conway, M.D.	Provisional Affiliate - Colleague	Radiology	
Harry Andrew Demos, M.D.	Active	Orthopaedics	
Chadrick Evan Denlinger, M.D.	Active	Surgery	
Terry Carlyle Dixon, M.D., Ph.D.	Active	Pediatrics	
Dirk Michael Elston, M.D.	Active	Dermatology	
Dee Walker Ford, M.D.	Active	Medicine	
Michael Duane Frye, M.D.	Active	Medicine	
Andrew James Goodwin, M.D.	Active	Medicine	
Eric Matthew Graham, M.D.	Active	Pediatrics	
Kevin Michael Gray, M.D.	Active	Psychiatry	
Faye Naomi Hant, D.O.	Active	Medicine	
Marc Hassid, M.D.	Active	Anesthesiology	
Mark Jeffrey Hoy, M.D.	Active	Otolaryngology	
Benjamin Felder Jackson, M.D.	Active	Pediatrics	
Diane Leigh Kamen, M.D.	Active	Medicine	
Brad Albert Keith, M.D.	Active	Medicine	
Frances Rowinsky Koch, M.D.	Active	Pediatrics	
Asha Kumar-Veeraswamy, M.D.	Active	Pediatrics	
Rebecca Joann Leddy, M.D.	Active	Radiology	
Kay Denise Spong Lozano, M.D.	Provisional Affiliate - Colleague	Radiology	
Timothy J. Lyons, M.D.	Active	Medicine	
Sarah Harper Mennito, M.D.	Active	Pediatrics	
Donald Lahugh Myrick, M.D.	Affiliate - Colleague	Psychiatry	
Christine Marie Pelic, M.D.	Active	Psychiatry	
David William Ploth, M.D.	Active	Medicine	
John Travis Pritchett, M.D.	Active	Psychiatry	
Mary Richardson, D.D.S., M.D.	Active	Pathology & Lab.	
Don Chase Rockey, M.D.	Active	Medicine	
Luke William Schroeder, M.D.	Active	Pediatrics	
Ruth Mary Weber, M.D.	Active	Family Medicine	
Sinai Choi Zyblewski, M.D.	Active	Pediatrics	
Andre Uflacker, M.D.	Active Active Provisional	Radiology	
	Medical Staff Reappointment and Change in		
Elisha Lynn Brownfield, M.D.	Active	Medicine	Add Telemedicine
Ensure Lynn Brownincia, W.D.	Medical Staff Change in Privile		nau reiemeuleme
Timothy Lukenbill, M.D.	Active Provisional	Pediatrics	Add Circumcision Priv
innocity Euremoni, Wi.D.	ACTIVE I TOVISIONAL	i Culatiles	Add Circumcision File

	Professional Staff Initial Appointment and	Clinical Privileges	
Lindsey Leigh Bilger, P.A.	Provisional Allied Health	Medicine	
Ashley Brown Bullock, Ph.D.	Provisional Allied Health	Psychiatry	
Cassandra Nicole Calloway, N.P.	Provisional Allied Health- Colleague-	Family Medicine	Lancaster
Karen D Doll, M.S.N., A.N.P.	Provisional Allied Health	Family Medicine	
Frederick Thomas Fehl, CPO	Provisional Allied Health	Orthopaedics	
Shannon Lynn Fitzpatrick, A.D.N	Provisional Allied Health	Neurosurgery	
Ramona Alicia Frazier, N.N.P.	Provisional Allied Health- Colleague-	Medicine	Lancaster
Jennifer Hirchert, MSN	Provisional Allied Health	Obstetrics &	
Martha J Krauss, M.S.N., C.N.M.	Provisional Allied Health	Obstetrics &	
Kathryn Adele Lanter, MSN	Provisional Allied Health	Medicine	
Jaclyn A Makovich, R.D.	Provisional Allied Health	MUHA Dietetic	
Lara Ashley Marshall, C.N.M.	Provisional Allied Health	Obstetrics &	
Jessica Lynn McBride, FNP	Provisional Allied Health	Family Medicine	
Daniel Michalski, A.G.N.PC	Provisional Allied Health	Neurosurgery	
Hannah Ponder Nester, F.N.P.	Provisional Allied Health	Family Medicine	
Lesley Beth Rathbun, C.N.M.	Provisional Allied Health	Obstetrics &	
Elise Marcela Rodriguez, R.D.	Provisional Allied Health	MUHA Dietetic	
Erin Marie Stein, C.N.M.	Provisional Allied Health	Obstetrics &	
Mary Jo Turner, R.D.	Provisional Allied Health	MUHA Dietetic	
	Professional Staff Reappointment and Cl	linical Privileges	
Tatiana M. Davidson, Ph.D.	Allied Health	Psychiatry	
Cassondra Lyn DeLuce, LMSW	Provisional Allied Health	Psychiatry	
Larisa Elayne Diffley, P.A.	Allied Health	Surgery	
Julie Ann Eastman, C.R.N.A.	Allied Health	Anesthesiology	
Amy Marie Frattaroli, C.R.N.A.	Allied Health	Anesthesiology	
Rochelle Fishman Hanson, Ph.D.	Allied Health	Psychiatry	
Christopher Hensley, C.R.N.A.	Provisional Allied Health	Anesthesiology	
Leanne Patricia Hewit, P.A.C.	Allied Health	Surgery	
Candace A. Jaruzel, C.R.N.A.	Allied Health	Anesthesiology	
Larry Marmo, CSFA, CST	Provisional Allied Health	Surgery	
Monica M McCole, LISW-CP	Allied Health	Psychiatry	
Danielle Paquette, A.C.N.P	Provisional Allied Health	Surgery	
Eva R. Serber, Ph.D.	Allied Health	Psychiatry	
Cephus E Simmons, Sr. Ph.D.	Allied Health	Radiology	
Regan W. Stewart, Ph.D.	Allied Health	Psychiatry	
Zachary Wade Sutton, P.A.C.	Provisional Allied Health	Surgery	
Brandie J. Taylor, A.N.P.	Allied Health	Medicine	
Christina Marie Tepatti, A.P.R.N.	Provisional Allied Health	Medicine	
Ryan Wills Uberman, P.A.C.	Provisional Allied Health	Emergency Medicine	
Tamara Jean Weis, C.R.N.A.	Allied Health	Anesthesiology	
Karen Lode Motley, C.R.N.A.	Professional Staff Reappointment and Cha Allied Health	Anesthesiology	Add Telemedicine
	Professional Staff Change in Pri	e,	
			chg from Neph to
Lee A. Erbe, FNP	Allied Health	Medicine	Endocrine
END			

AGREEMENTS ENTERED INTO BY THE MEDICAL UNIVERSITY HOSPITAL AUTHORITY SINCE APRIL 2020 MEETING OF THE BOARD OF TRUSTEES

Hospital Services - Any contract involving the exchange of Hospital services either for money or other services.

Managed Care - The Medical Center has entered a Managed Care Agreement with the following:

Blue Cross and Blue Shield of South Carolina

Transplant Agreements - For the institution(s) listed below, the Medical Center Transplant Unit agrees to provide tissue typing and transplantation to those patients who are medically suitable and to follow those patients in the transplant clinic at MUSC.

Transfer Agreements - MUHA agrees to accept the admission of individuals requiring specialized care and meet certain criteria from the following facilities:

Affiliation Agreements -

University of North Carolina at Charlotte

Shared Services Agreements –

MUHA FY20	/IUHA FY20 Active Capital Project List > \$250,000 - MAY 2020								
Project #	Description	Estimated Total Project Budget	FY20 Approved Funding	FY 20 Invoiced to Date	FY20 Balance	A/E	Contractor	Status	Projected Final Completion
Existing FY20 C	apital Budget Approved Projects								
170047	ART ECRP Phase 2 + holding	\$575,000	\$600,000	\$0	\$600,000	Compass 5		Hold	TBD
180094	ART OR 9 Renovation for Hybrid	\$1,750,000	\$1,625,000	\$650,606	\$974,394	Abrams	Stenstrom	Construction	March 2020
180112	UH 4th Floor Little STICU (Burn Unit) Renovation	\$5,000	\$500,000	\$2,001	\$497,999	Compass 5	Redan	Construction	June 2020
180156	ART Nuclear Med Relocation	\$2,050,000	\$800,000	\$1,054,498	-\$254,498	MPS	Stenstrom	Construction	Complete
190020	ART Path Lab Expansion	\$2,750,000	\$1,275,000	\$1,229,063	\$45,937	GMC	MBK	Construction	March 2020
190050	ART Dialysis Bay Addition	\$200,000	\$200,000	\$19,684	\$180,316	Compass 5	Stenstrom	Construction	April 2020
190064	ART Chest Pain Center Expansion	\$3,000,000	\$2,700,000	\$787,130	\$1,912,870	MPS	CSG	Construction	June 2020
190067	Parkshore 3rd Floor Renovation	\$120,000	\$6,800	\$6,858	-\$58			Hold	TBD
190071	UH H377D MRI Replacement	\$600,000	\$540,000	\$55,227	\$484,773	Compass 5		Bidding	June 2020
190085	ART EP Lab #6 & #7	\$900,000	\$810,000	\$96,287	\$713,713	Liollio	Medpro	Construction	May 2020
200033	CH 6th floor Cath Lab	\$700,000	\$700,000	\$4,302	\$695,698			Hold	
200035	CH Special Chemistry Phase 2 Lab Renovations	\$1,500,000	\$885,000	\$74,500	\$810,500	GMC	Stenstrom	Construction	June 2020
200040	Westedge	\$2,250,000	\$2,250,000	\$105,235	\$2,144,765	S&W	Trident	Construction	May 2020
	TOTAL FY 20 Capital		\$12,891,800						
MUHA FY20	Active Expense Project List > \$250,000 - MA	AY 2020							
Project #	Description	Estimated Total Project Budget	FY20 Approved Funding	FY 20 Invoiced to Date	FY20 Balance	A/E	Contractor	Status	Projected Final Completion
200039	UH - Roof Replacement	\$2,000,000	\$1,000,000	\$12,500	\$987,500	BEE		Bidding	December 2020
190065	Bravo Street Utility Vault Repairs	\$1,400,000	\$1,400,000	\$0	\$1,400,000	RMF	B&F	Construction	Complete
160494	ART Patient Toilet Floor Replacement	\$2,652,000	\$180,000	\$0	\$180,000			Ongoing	
160175	ART - Seal Exterior Building Envelope	\$300,000	\$175,000	\$0	\$175,000			Ongoing	
190036	Parkshore Exterior Sealing	\$350,000	\$175,000	\$0	\$175,000	ADC	Mint Hill	Construction	June 2020

Univer	sity Active Project List > \$250,000 - MAY 202	.0						
Project #	Description	MUSC Approved Budget	Funds Committed to Date	Balance to Finish	A/E	Contractor	Status	Projected Final Completion
Approve	ed Projects							
9834	IOP Chiller # 2 Replacement	\$2,500,000	\$281,775	\$2,218,225	MECA		Bidding	December
	Energy Performance Contract	\$30,000,000	\$28,331,133	\$1,668,867	Ameresco	Ameresco	Construction	February
9840	BSB Envelope Repairs (Roof)	\$7,000,000	\$2,598,000	\$4,402,000	REI	Bone Dry	Construction	July 2020
9841	SEI Chiller Replacement	\$2,500,000	\$2,326,000	\$174,000	MECA	McCarter	Construction	June 2020
9842	CSB HRID Unit	\$2,500,000	\$2,400,000	\$100,000	MPS	Chastain	Construction	March 2020
9843	Courtenay Garage Upgrades	\$2,749,000	\$2,721,882	\$27,118	Liollio	IPW	Construction	March 2020
9844	HCC 3rd Floor Renovation	\$4,500,000	\$67,500	\$4,432,500	MPS		Hold for Phase 2 Funding	TBD
9845	BSB Replace AHU 5 and 3 with new AHU	\$1,200,000	\$1,150,000	\$50,000	RMF	Triad	Construction	August 2020
9846	Pharmacy Addition/Innov Instruc Classroom Renov	\$58,000,000	\$5,188,000	\$52,812,000	Compass 5	Whiting Turner	Design	August 2021
9847	HCC Mechanical Systems Replacement	\$3,500,000	\$171,000	\$3,329,000	RMF		Bidding	December
9848	BSB Replace AHU #4 and #4A (serve animal area)	\$1,200,000	\$45,000	\$1,155,000	RMF		Bidding	June 2020
9849	CSB Primary Transformer Replacement	\$1,300,000	\$56,200	\$1,243,800	TBD		Phase 1 Schematic	December
9851	BSB AHU #1 Replacement	\$4,500,000	\$17,500	\$4,482,500	TBD		Phase 2 State Approval	June 2021
50069	Kitchen House Repairs	\$998,387	\$973,000	\$25,387	ADC	Huss	Construction	April 2020
50077	DDB Exterior Envelope Repairs	\$650,000	\$31,000	\$619,000	BEE	Watts	Contract Pends	June 2020
50082	PG2 Elevator Renovation	\$750,000	\$475,000	\$275,000	E&F in house	American	Construction	June 2020
50084	SEI 6 Air Handlers 1 - 6 Replacement	\$750,000	\$700,000	\$50,000	DWG	Rivers	Construction	June 2020
50085	Misc Roof Replace/Repairs	\$400,000	\$40,000	\$360,000	BEE		Design	December
50086	UH to Quad F & HCC CW Connection (Item 5)	\$921,452	\$48,750	\$872,702	MECA		Design	December
50087	CSB & UH 10 " CW Connection (Item 12)	\$814,252	\$28,500	\$785,752	MECA		Design	December
50095	T-G Humidifier Replacement	\$700,000	\$33,000	\$667,000	RMF		Bidding	December
50096	Walton ATS Replacement	\$600,000	\$40,000	\$560,000	RMF		Design	August 2020
50099	Wellness Center Roof West & East Ends	\$350,000	\$325,000	\$25,000	BEE	Watts	Construction	April 2020
50100	IOP Sleep Lab	\$990,000	74,595	\$915,405	Liollio		Design	June 2020
50101	CHP A Acoustical Renovations	\$360,000	\$244,000	\$116,000		Chastain	Construction	July 2020
50111	BEB Exterior Envelope Repairs	\$850,000	\$0	\$850,000	BEE	Watts	Contract Pends	June 2020
50112	T-G Replace Boiler DA Tank	\$800,000	\$40,000	\$760,000	RMF	McCarter	Contract Pends	June 2020
50114	Wellness Center Downstairs Locker & Free Weight	\$750,317	\$35,000	\$715,317	Coe	Satchel	Contract Pends	June 2020

MEDICAL UNIVERSITY OF SOUTH CAROLINA CONSTRUCTION CONTRACTS FOR REPORTING MAY 15, 2020

MUSC General Construction Projects:

American Elevator Co. \$428,629.00

President Street Garage Elevator Modernization

McCarter Mechanical Inc. \$111,979.00

Storm Eye Institute Chiller Replacement-Phase II

MEDICAL UNIVERSITY OF SOUTH CAROLINA (MUSC) **CONSENT AGENDA**

Board of Trustees Meeting May 15, 2020 101 Colcock Hall

Research and Institutional Advancement Committee Ms. Terri Barnes, Chair

Consent Agenda for Information Item 18. MUSC Foundation ReportStuart Ames Chief Executive Officer, MUSC Foundation **Education, Faculty and Student Affairs Committee** Ms. Barbara Johnson-Williams, Chair **Consent Agenda for Approval** Executive Vice President for Academic Affairs and Provost Approval is requested to confer degrees upon those candidates who, pending successful completion of all requirements for their degrees by the conclusion of the spring semester, have the recommendation of their college dean and faculty. Item 20. Policies and Procedures for Employee Involvement in Entrepreneurial Activities............ Dr. Lisa Saladin Executive Vice President for Academic Affairs and Provost Executive Vice President for Academic Affairs and Provost Executive Vice President for Academic Affairs and Provost Sophie Paczesny, M.D., Ph.D., Chair of the Dept. of Microbiology and Immunology, effective July 1, 2020. Executive Vice President for Academic Affairs and Provost

College of Medicine

Angela Dempsey, MD, MPH, as the William M. Bristow Endowed Chair in Contraceptive Technology, effective May 15, 2020.

Matthew Kohler, MD, as the William T. Creasman Endowed Chair in Gynecology Oncology, effective May 15, 2020.

Sophie Paczesny, M.D., Ph.D., as the Sally Abney Rose Endowed Chair in Cancer Stem Cell Biology, effective July 1, 2020.

College of Nursing

Kathleen O. Lindell, Ph.D., RN, ATSF, FAAN, as the Mary Swain Endowed Chair in Palliative Care Health, effective November 15, 2020.

College of Medicine

Kelly A. Holes-Lewis, M.D., from Associate Professor to Affiliate Associate Professor, Dept. of Psychiatry and Behavioral Sciences, effective to July 1, 2020

Bei Liu, M.D., M.P.H. from Associate Professor, to Adjunct Associate Professor, Dept. of Microbiology and Immunology, effective April 1, 2020.

Michael R. McCart, Ph.D., from Associate Professor to Adjunct Associate Professor, Dept. of Psychiatry and Behavioral Sciences, effective May 1, 2020

Chrystal M. Paulos, Ph.D. from Associate Professor to Adjunct Associate Professor, Dept. of Microbiology and Immunology, effective April 1, 2020

Akos Varga-Szemes, M.D., Ph.D., from Research Associate Professor to Associate Professor, Academic Investigator track, Dept. of Radiology and Radiological Science, effective February 1, 2020.

Carole L. Wilson, M.D., from Research Associate Professor to Adjunct Associate Professor, Dept. of Medicine, Div. of Pulmonary and Critical Care, effective May 2, 2020.

Claudio Schonholz, M.D., from Professor to Professor Emeritus, Dept. of Radiology and Radiological Science, effective July 1, 2020.

College of Dental Medicine

Ildeu Andrade, Jr., DDS, MS, Ph.D., as Associate Professor, Academic Clinician track, Dept. of Orthodontics, effective July 1, 2020.

Chin-Lo (Ellen) Hahn, DDS, MS, Ph.D., as Associate Professor, Academic Clinician track, Dept. of Oral Rehabilitation, effective July 1, 2020.

College of Medicine

Russell W. Chapin, M.D., dual appointment, as Associate Professor, Dept. of Orthopaedics and Physical Medicine, effective to July 1, 2020. Dr. Chapin's primary appointment rests in the Dept. of Radiology and Radiological Science.

Sophie Paczesny, M.D., Ph.D., as Professor, Academic Investigator track, Dept. of Microbiology and Immunology, with dual appointment, as Professor, Dept. of Pediatrics, Div. of Hematology/Oncology, effective July 1, 2020. Dr. Paczesny's primary appointment will rest in the Dept. of Microbiology and Immunology. Dr. Paczesny will also serve as Chair of the Dept. of Microbiology and Immunology.

Robert P. Turner, M.D., as Clinical Associate Professor, Dept. of Pediatrics, Div. of Pediatric Neurology, effective March 12, 2020.

College of Nursing

Kathleen O. Lindell, Ph.D., RN, ATSF,m FAAN, Associate Professor, Educator/ Researcher track, and the Mary Swain Endowed Chair in Palliative Care Health, effective November 15, 2020.

Academic Affairs Faculty

Associate Professor to Professor

Heather Holmes, MLIS, Academic Affairs Faculty

College of Health Professions

Associate Professor to Professor, Academic Researcher, Tenured

Heather Bonilha, Ph.D., Dept. of Health Professions, Division of Speech, Language and Pathology

Associate Professor to Professor, Academic Educator, Tenure TracK

Nancy Carson, Ph.D., Dept. of Health Professions, Div. of Occupational Therapy

Assistant Professor to Associate Professor, Academic Educator, Tenure Track

Clint Blankenship, PharmD, PA-C, RPh, DFAAPA, Dept. of Health Professions, Div. of Physician Assistant Studies

Helen Martin, DHSC, PA-C, DFAAPA, Dept. of Health Professions, Div. of Physician Assistant Studies

Assistant Professor to Associate Professor, Academic Educator, Non-Tenure Track

Amanda Giles, OTD, OTR/L, Dept. of Health Professions, Div. of Occupational Therapy **Dusti Annan-Coultas, Ed.D,** Dept. of Health Studies, MUSC Office of Interprofessional Initiatives

Candace Jaruzel, PhD, CRNA, Dept. of Health Professions, Div. of Anesthesia for Nurses

College of Medicine

<u>From Associate Professor to Professor, Academic Investigator track</u>

Carl Atkinson, PhD., Dept. of Microbiology and Immunology; Dual, Dept. of Surgery/Transplant

Hainan Lang, MD, PhD, (already tenured), Dept. of Pathology and Laboratory Sciences **Stephane M. Meystre, MD, PhD**, Dept. of Psychiatry and Behavioral Sciences; Dual, Dept. of Public Health Sciences

Patrick J. Mulholland, Jr., PhD, Dept. of Neuroscience, Dual, Psychiatry and Behavioral Sciences

Chenthamarakshan Vasu, PhD, Dept. of Microbiology and Immunology; Dual, Dept. of Surgery/General

From Associate Professor to Professor, Clinician Educator track

Evert A. Eriksson, MD, (already tenured), Dept. of Surgery, Div. of General Surgery David G. Koch, MD, Dept. of Medicine, Div. of Gastroenterology & Hepatology Lee R. Leddy, MD, Dept. of Orthopaedics and Physical Medicine Madelene Carroll Lewis, MD, Dept. of Radiology and Radiological Science Eva R. Serber, PhD, Dept. of Psychiatry and Behavioral Sciences Carolyn L. Taylor, MD, Dept. of Pediatrics, Div. of Pediatric Cardiology Ryan J. Tedford, MD, Dept. of Medicine, Div. of Cardiology

Sameer V. Tipnis, PhD, Dept. of Radiology and Radiological Science **Sylvia H. Wilson, MD**, Dept. of Anesthesia and Perioperative Medicine

Shane K. Woolf, MD, Dept. of Orthopaedics and Physical Medicine

From Research Associate Professor to Research Professor, Modified Research track

Susan C. Sonne, PharmD, Dept. of Psychiatry and Behavioral Sciences **Sharon D. Yeatts, PhD**, Dept. of Public Health Sciences

From Affiliate Associate Professor to Affiliate Professor, Affiliate track

Nathan Bradford, MD, Dept. of Medicine, Div. of General Internal Medicine (AnMed Anderson)

Marcelo L. Hochman, MD, Dept. of Otolaryngology – Head and Neck Surgery

From Assistant Professor to Associate Professor, Academic Investigator track

Meng Liu, MD, PhD, Dept. of Psychiatry and Behavioral Sciences David T. Long, PhD, Dept. of Biochemistry and Molecular Biology Erin A. McClure, PhD, Dept. of Psychiatry and Behavioral Sciences

From Assistant Professor to Associate Professor, Academic Clinician track

David M. Neskey, MD, MSCR, Dept. of Otolaryngology-Head and Neck Surgery; Dual in Cell and Molecular Pharmacology and Experimental Therapeutics
Brandon M. Welch, PhD, Dept. of Public Health Sciences
Lara Wine Lee, MD, PhD, Dept. of Dermatology
John M. Wrangle, MD, MPH, Dept. of Medicine, Div. of Hematology/Oncology

From Assistant Professor to Associate Professor, Clinician Educator track

Andrea M. Abbott, MD, MSCR, Dept. of Surgery, Div. of Oncologic & Endocrine Surgery Kathryn H. Bridges, M.D., Dept. of Anesthesia and Perioperative Medicine Olga Suzanne Chajewski, MD, Dept. of Pathology and Laboratory Medicine

Christopher G. Goodier, MD, Dept. of Obstetrics & Gynecology, Div. of Maternal Fetal Medicine

Gregory A. Hall, MD, MHA, Dept. of Emergency Medicine **Marc Hassid, MD,** Dept. of Anesthesia and Perioperative Medicine **Libby Kosnik Infinger, MD, MPH**, Dept. of Neurosurgery; Dual: Dept. of Surgery, Div. of

Plastic Surgery **Kathryn Grace Lindsey, MD**, Dept. of Pathology and Laboratory Medicine **Robert F. Murphy, MD**, Dept. of Orthopaedics and Physical Medicine

Anita M. Ramsetty, MD, Dept. of Family Medicine

Julie Roach Ross, MD, Dept. of Pediatrics, Div. of Neonatology

Alicia Renee Privette, MD, Dept. of Surgery, Div. of General Surgery

Nicoleta D. Sora, MD, Dept. of Medicine, Div. of Endocrinology

M. Lance Tavana, MD, Dept. of Surgery, Div. of Plastic Surgery

Jason P. Ulm, MD, Dept. of Surgery, Div. of Plastic Surgery; Dual, Neurosurgery

Zeke J. Walton, MD, Dept. of Orthopaedics and Physical Medicine

Milad Yazdani, MD, Dept. of Radiology and Radiological Science

From Clinical Assistant Professor to Clinical Associate Professor, Modified Clinical track Emily A. Darr, MD, Dept. of Orthopaedics and Physical Medicine Cephus E. Simmons, Ph.D., Dept. of Radiology and Radiological Science

<u>From Affiliate Assistant Professor to Affiliate Associate Professor, Affiliate track</u> **Abhijil A Raval, MD**, Dept. of Medicine, Div. of Pulmonary and Critical Care Medicine (AnMed Anderson)

Sophie Paczesny, M.D., Ph.D., as Professor with Tenure, on the Academic Investigator track, in the Dept. of Microbiology & Immunology, with dual appointment, as Professor, in the Dept. of Pediatrics, Div. of Hematology/Oncology, effective July 1, 2020. Dr. Paczesny's primary appointment will rest in the Dept. of Microbiology & Immunology. Dr. Paczesny will also serve as Chair of the Dept of Microbiology & Immunology.

Finance and Administration Committee Mr. Jim Battle, Chair

Consent Agenda for Information

 TO: MUSC BOARD OF TRUSTEES

FROM: STUART AMES, CEO MUSC FOUNDATION

DATE: 4/27/20

SUBJECT: MUSC FOUNDATION INVESTMENT PORTFOLIO UPDATE

PORTFOLIO UPDATE

Covid-19 has wreaked havoc on the world's physical and fiscal health. As the pandemic spread from China to rest of the world, the Virus Crisis roiled global stock markets. The ensuing flight to safety and strong responses from central banks drove interest rates dramatically lower.

The MUSC Foundation's Long Term Portfolio was also down significantly during this time period: -17.5% for the first three months of 2020 and underperformed its policy benchmark by 160 bps. Each asset category – Equity, Fixed Income, and Diversifying Strategies – and most of the managers underperformed their respective benchmarks.

The Short Term Portfolio fell by less, but was still down for the quarter. Its small allocation to high dividend equity outperformed the S&P 500, but the short-term bond managers underperformed as interest rates fell.

	QTR	FYTD
Long Term Portfolio	-17.4%	-11.7%
MSCI All Country World Index	-21.4%	-14.3%
Policy Benchmark	-15.8%	-10.7%
Short Term Portfolio	-4.0%	-1.7%
Policy Benchmark	-2.6%	0.4%

April has been a kinder month to markets as investors have been encouraged by government stimulus programs and the flattening of the Covid-19 curve. Through 4/27/20, the MSCI All Country World Index is up +8.7%. Several of the managers have outperformed their benchmarks month to date.

Because of the market dislocation, some top tier investment managers have opened their funds to new investors after being closed for many years. We have actively taken advantage of this opportunity and feel that our portfolio has been upgraded for the future.

FOUNDATION OPERATIONS

Through the shelter in place instructions from government officials and the remote work protocols implemented by MUSC and the Foundation, the Foundation staff has continued to diligently process gifts and open new funds. From January through March 2020, Foundation staff accepted 4,469 gifts and opened 37 new funds. This is an increase of over 600 gifts compared to the same period last year.

FINANCIAL IMPACT ON FY 2021

Annual endowment payments are based on 12/31 asset levels averaged over the last three years. Endowment assets were at a record high on 12/31/19, so fortunately, the Foundation's endowment support to MUSC in FY2021 will be greater than ever before. We are pleased that these payouts to support scholarships, research programs, teaching positions, and clinical areas will be larger in a time of other budgetary challenges. If markets continue to recover, it is possible that endowment payouts in future fiscal years will not be affected much by this market correction. However, it is likely that endowment support in FY 2022 will be lower than in FY 2021.

One of our managers is Oaktree Capital, which is led by the legendary Howard Marks. Talking about current markets on March 11th, he simply stated, "There is no reliable way to invest for the short-term." His words remind us to maintain our perspective and to keep our focus on creating and maintaining portfolio structures designed to achieve our long-term objectives.

Medical University of South Carolina May 2020 Graduates

Master in Health Administration

Victor Araujo Julia Anne Nardone Sanica Bendre Jessica Marie Odom

Evelyn Ann Borucki Abby Corinne Pendergrass

Sean Patrick Campbell Kayla Kendall Pope Meagan Nicole DeGree Lane S. Poston

Jacqueline Denham

Emily DiBona

Lila Talaat Elshazly

Jahel Ines Estrada

Haines Marie Fleshman

David Christopher Redden

Julianne Nicole Robertson

Paul Baxter Rodgers IV

Camila Romero Maya

Julia Elizabeth Seiden

Niles Lynward Goodfellow
Mary Elizabeth Hanna
Caroline Tyler Simonsen
Prathik Harikrishnan
Charles Monroe Sprinkle III
Samuel Louis Henke
Daniel Eugene Sterner

Kelly Krajeck Cameron Hunter Thomas

Madeleine Eliza Lee Vincent Joseph Tranchitella II

Hanna Katherine Maghsoud

Echo Mae McAlhany

Kyra McDonald

Reid W Tribble Jr

Shelley White

Ali Waters Worthy

Lauren Elizabeth Morgan

Master of Science in Cardiovascular Perfusion

Kali Begum Jacob P. Krause

Lauren Olivia Burch

Lauren Elizabeth Carey

Willow Ingrid Carmody

Tyrone L. Crews Jr.

Benjamin Paskon Lamar

Emilianna Y. Landry

Joseph D. Lenihan

Adam William Murphy

Laura Elizabeth Crutchfield Grant Richards

Najee Dowlen Matthew Daniel Shapiro

Mellissa S. Duarte Alyssa Lee Urso Christopher Hall Michael Vespe

Alexandra K. Hank Christopher Woodville Walkowski

Alexander Scott Haulbrook Brianna Marie Wiscount
Peyton Bradley Higgins Andrea Lynn Wisniewski
Justin Hong Matthew J. Zimmerman

Master of Science in Health Informatics

Kyle Madison Dangerfield Alesia Deanna Henderson

Doctor of Health Administration

Pamela Berry Banks Lynn Naves Carpenter Cokeitha James Gaddist

Candace E. Glaze

Andrea Johnson-Mignott

Jennifer Lai Salman Moti

Mildred Eileen Gates Scott

Wen-Jan Tuan

Doctor of Nurse Anesthesia Practice

Jared Kyle Angstadt John Joseph Budzyn Cate Lauren Cash

Rebecca Dempre Griffin Whitney N. Hemmert

Erin Claxton Hester Jordan Hollinshead Michael Blake Jennings

Julia Klemm

Christopher John Kopeck Connor Travis Larson Brian Joseph Longoria

Lisa Mader

Kevin David McCarthy

Jennifer S. McCuen

Caroline Reaves McDonald

Deleisha McFadden Casey Thompson Owens

Albert Asamoah Owusu-Ansah

Cierra Pedersen Holly N. Robinson Anthony Roesch Hannah Leigh Smith Paige Lynn Thibodeaux

Chad James Vick

Jonathan Clark Whitman Chelsea Erin Winikor

Kristina Wolf

Doctor of Physical Therapy

Jeremy Ryan Alexander Elaiza Leigh Apan Hannah Bangel Eva M. Bilo

Benjamin Graham Birley Hannah Marie Breal

Lindsay Burton
Caitlin Rose Buttner

Amy Canning

Connor James Champine

Karmen Rhea Chapin

Holly Chase

Morgan L. Creehan Kyla Renee Davis Nicole C. Decker Sara DesMarais

Rachel Elaine DiGiacomo Caroline Hunter Fant Whitney Goodman Corey Bernard Green Jr. David Fisher Guthrie Grace Qianying Ho Oliver Lee Hodge III

Carly Catherine Holthausen

John Andrew Inman Sarah Jackman Antonia Jacks

Samuel Collins Jackson

Vander James

Christina Ann Janushevich

Allie Johnson
Taylor Clark Keefe
Jill Elizabeth Lampe
Elliot Daniel Lance
Ashley MacDonald
Kia Denae Mattison
Alexander McMeekin
Teguila Octavia McNeal

Elizabeth Grace Melton Kristen J. Mitchell Jennifer Oblinger Ann Regina Olivier Kasey Kameo Orita Rebekah O. Parsons Lexi Felice Perry Anessa Pettis

Kelsye Malaya Ramelb

Emily R. Rieck

Megan Erin Robertson

Forrest Rogers

Aaron Thomas Smith Katherine Elizabeth Smith Madison Rose Smith Kelsey Latrell Stegall Taylor N. Stoll

Amanda Todd Tharpe Savanna Brooke Wells Elizabeth B. West Kristen Sylvia White Jessica R. Wlodarski

Jesse Xiong Youngsoo Yoo

Bachelor of Science in Nursing

Heba Abdel Abdin Shaylin Tierney Alley

Jin Hope Ayer

Monica M. Bahleda Brett Baldwin

Jordan Hope Beebe Chelsea Mina Berry Laura Elaine Bichajian Jessica Diane Blunt

Jennifer Lauren Sevier Boolen

Brooke Bottone James N. Boyles

Anna Grace Bryant Hylton Courtney Paige Bunn Brian Clancy Byrne Katrina Anne Calvert Lauren E. Cercopely

Marlowe Crowder

Elainie Elizabeth Crowell Juliana Daniele D'Agostino Rebecca Claire Daniels Danielle Dickerson Jacqueline D DiSanto

Kandyce Ola Lynne Downs

Lauren Nicole Drake

Cierra Danielle Marian Duncan

Emily Jean Eaves

David Pardue Eckhardt Nathan M. Emmett Kristen M. Fleming Cheyenne G. Galante Maggie Shier Gerth Chloe Elizabeth Glusman Amanda Hester Gooch

Russell Harrison

Reagan Elaine Herndon

Kayla Marie Ingle Eva Grace Ivey

Digene Marcella Jarido Sidney Danielle Jarido

Claudia Jenkins

Ross William Johnson Lacy Marie Jones David W. Jung

William Kankam Boateng

Sam Kelly

Mary Lynne Kerrison Anna Rose Kline Mallory Kriewaldt Arica Gough Lee

Savanna Racquel Lewis Autumn McComiskey Jessica Mears McGlohon

Waverley-Ann Mendoza-Walthall

lan R. Metts

Samantha Lynne Moir Mackenzie K. Moore

Susan Oaks

Rebekah Lauren Perry Dakota Jacob Popielarz Georgia Nelson Postemski

Olivia Rainer

Emily Marie Ramirez Anna Lee Rhea Corey Janice Lee Rice Brenna Mary Fortunata Rich

Jada Tiona Richardson Michael Aaron Rose Anna Ruth Sawicky

Alexus Scott

Audrey Lynn Seely Meera Nitin Shah

Chelsea M. Shaughnessy Rachel Marie Sinclair Anna Elizabeth Sipe Taylor Christine Stanley Ellison Caroline Starnes

Cody Stogner Brandon Sykes Morgan Tasker Kelly Rebecca Teal

Michael Logan Van Horn

Abigail Vasquez Amanda Yoko Walker Tanner Whitson

Doctor of Nursing Practice

Josey Abraham Lorenzo Sentell Black LaQuandra Brown

Ann Marie Buchanan-Cummings

Gary Elizabeth Conly Carlie Anne Cooksey Jessica Evilyn Dial

Caroline Henderson Dowd Rebecca Grace Dugal Hannah Suzanne Dweikat Wilson McCall Fitchett

Kelly Ann Flynn
Kelli Ann Grambeau
Rachel Lewis Hanes
Liliana A. Kim

Rachael Brown Kincaid Lauren Raia Klevan Hannah Kellam Kloch Danielle Ledwell Christina Diane Lester John Bennett Manna Ashley R Martin

Melissa Rose Mesenburg Brooke Ashley Michael Holland Anne Palmgren Brittney Elease Parsons

Jurell Kirice Riley

Amanda Long Robertson Hannah Olivia Robidoux

Ji Seo Ru

Kelly Marie Streiff Anna Wayne Streisel

Maylin Taylor

Courtney Lee Tutterow Rosanna O. Walker Lila Kathryn Wooten Kimberly Rene/ Wright Libby Monica Yee Nancy Taylor Young

Doctor of Philosophy - Nursing

Allison Suber Adrian
Amy Alspaugh

Kristina Reich

Master of Science in Biomedical Sciences

Taylor Mayberry

Brooks Swanson

Master of Science in Clinical Research

Chantale Octavia Branson Andrea Harriott

Heidi J. Murphy

Luka Vlahovic

Diego Zaquera Carvalho

Master of Science in Medical Sciences

Breanna Elyse Becker
Aaron Murdock Dunn
Emma Magnolia Frank
Michael Charles Garovich IV
Garret Nelson Gomez
Lewis Parkwood Griffith

Daniel Vincent Hickman Kacey Youngkyung Idouchi William Creighton Kellogg

Allie Kukla

Luke Thomas Lancaster Malone Russell Locke John Ambrose Martino Natalie Ann Meader

Hunter Owen

Claire Michelle Prince Colby Scott Purvis Madison Paige Quigley Brayden Alexander Reince William Withington Rooke

Doctor of Philosophy – Graduate Studies

Andrea Kelsey Anderson David A. Bastian II Matthew Bozigar Ravyn Marie Duncan Diana Bridget Fulmer Steven Douglas Schutt

Doctor of Pharmacy

Nabeel Yaser Al-Nasser Faisal Hamoud Alanazi Marissa Marie Allinder Maha Sadoon Assadoon

Sarah Batchelder Nicholas P Bender Jared A. Blaylock Kaitlyn Brinn

Patricia Caroline Britt

Bryan Brittain

Kristine Marie Brook

Adrienne Eubanks Bundrick

Priscilla Burgess David G. Burlingame Cory S. Campitella

Morgan Elizabeth Cantley

Taylor Hope Cason Stacey Lynn Cohen

Miranda Montana Colwell

Alexandra Elizabeth Denton Amanda Celeste Dominick Makayla Marie Dudley Britney Preciliana Ellison Patrick Vaile Evans Allison Catherine Fabick Michael Kent Findley

Michael Kent Findley
Wendell Atmar Fralix II

Jessica Jeannette Frederickson

Amelia B. Furbish

Shannel Maurica Gaillard

Brittani Godbold

Lorena Gonzalez-Marrero Shantoria Lequan Goodman Blaine Binder Roth Groat

Rachel Hackett

Caroline Marie Hansford Noel Davis Haskins Leah Marie Hildreth

Margaret Spencer Hodges Lauren Kathryn Johnson Marina Luzia Jones Andrea Marie Kaifesh Kaitlyn Jennifer Kerr Lauren Justine Mary Koller Allison Kathryn Kuhn

Mary Stewart Leatherwood Mackenzie Lesemann Travone Jemall Lumsden Samantha N. Mayes

Taylor Ann Prater McCormick Miranda Roseann Miles McGee

Samuel Tyler McGee Austin Thierry Merritt Lyndsey Elizabeth Milburn Ashley Nicole Mitchell Ian Robert Mulrenin Jenna Elizabeth Murphy Linda Vu Nguyen Carlos Enrique Ortiz Danielle Pett

Austyn Marie Posey Zachary Scott Posey Ashley Elizabeth Prentice James Weston Quintrell Jennifer Lee Radke

John Richard Raymond Jr.

Wendy Rodriguez Sara Katherine Rogers Ryan Phillip Rosenblatt

Irene Ruiz Yara Salem

Nicole Mary Jo Saul Erin Risner Shaffer Haleigh D. Shelton Alexandra E. Sierko Ansley Nicole Smith Noah Isaac Davis Smith Shamoon Shante/ Spells Wesley Elizabeth Stubbs Abigail Briar Swenson Michelle W. Tam Katherine Ellen Taylor Sandra Meghan White Kailey M. Wilkins Claire Inhye You

Master of Science in Dentistry

Rebekah Gould Anderson Christopher Michael Conzett Aaron L. Gavri Andrew Ply

Aaron M. Young

Doctor of Dental Medicine

Emily Turman Arrowood Nadia Ali Ata Jacob Lee Avers Anderson Reid Bensch Holly Elizabeth Bishop Michael Thomas Bocklet Richard Edward Boyd Jr. Felicia Nycole Bragg Jillian Elaine Broughton Lee Ferrell Brown Samuel Paul Brunson Courtney Ashton Bullar Jordan Alexandra Byrd

Robert Marshall Carroll

Ashley Kate Cauthen Malikah Imani Najja Christie Ashley Megan Cole **Christopher Taylor Davis** Matthew Wilton Davis William Wheeler Decker Kathryn Elizabeth Dundervill Ethan Clay Dutton Joseph Nelson Eddy Grace Victoria Eichler Nikki Fischbach Michael Jerrel Fontenot **Hunter Freitas**

Amanda Ho Van Garrett

David Branigan Greene Connor Michael Hagerty Stephen Kyle Hartzog Christopher Andrew Henry

Caitlin Lyda Hiott Reed Andrew Houck Austin Anthony Hughes

Stacy Ann Jacob Sung Min Jung

Hunter Matthew Kennis

Shan M. Khan Tae Ha Kim

Clayton Parrish Little Vincent James Lloyd Jr

Allen Lollis

Eduardo Domingo Lopez Matthew Clayton McKeeman Marina Nadia Meshreky Joseph George Miller Megan Elizabeth Millon

Blaire Mirmow

Austin Waddell Mogy

Shelby Victoria Nelson Aimi Han Nguyen Kelly Tram Anh Nguyen Brayden Steven Oakes

Ronak Patel Jacob D. Perry Emily Claire Phillips Briana Nicole Polk

Kush Shailesh Patel

Zachery Joseph Pommer

Karanjit Purewal

Samuel Tompkins Ramey Mirna Azer Rezkalla David Barry Riggs Claire Alexandra Runde

Laura Jones Strait Lori Rose Valentino Morgan Jasper VerHage

Kevin John Will

Corey Briette-Blanks Wilson Todd Garrett Woollen

Doctor of Dental Medicine & Doctor of Philosophy

Emilie Ann Moore Rosset

Master in Public Health

Cristin Swords Adams
Evan Michael Graboyes
Kathleen Claire Head
Marc Edward Heincelman

Carlin Dexter Nelson Emily Holden Richardson Sasha Tianyao Wee

Doctor of Medicine

Nicholas B. Aizcorbe Brenda Anahi Alvarado Sierra Marie Amaya Liza Mary Antopolsky Sango HuwaaMosia Asante Oyindamola Damilola Awe

Margaret Karmen Ball-Dayson

Jacob Clark Balmer Christian Barrett

Bruce Devon Ball, Jr.

April Pineda Favela Blackwood Shannon Smith Blair

Riddick Richard Blocker IV

George Book

Re`ona Kenai Broadwater Christina-Lin Marie Brown

Stewart A. Bryant Justin Thomas Call

Cameron Elliott Callahan Emily Young Campbell Alexander O. Canova William Ross Cary

Julie Hebra Lench Chedister

Anna Leigh Cline Emily Anne Cloessner Michaela Falstad Close Andrew Jefferson Cole William Cornwell

John Everett Craver
Mark Daniel Cromer
Brenton Gregory Davis
Nicolas Seth Dawson
Weldon Elizabeth Deas

Aariel Lenai Dees
Matthew T. DeMarco
Ka'la Davoshay Drayton
Christopher Duckworth
Chelsea Danielle Eason
John Clarence Elmore III

Scott Esckilsen
Matthew Essman
Jerome Lawrence Fay
Kristina Marie Fioretti
Dion Anthony Foster, Jr.
Lauren Elizabeth Gabriel
Jeffrey Guerry Gaskins
Ashley Rene/ Gathers

Dean Gebler John Ryan Gedney Kaylan Newton Gee Stephanie Crawford Gehle

Katherine Anne George Yuko Gruber Gibson Patricia Jokl Graese Allen P. Green Jr.

William Thomas Greenberg Lauren Hemmingsen Gregg

Stephen Eric Gregg
James Jackson Gregory
Helen Lorene Martin Grey
Megan Gwendolyn Gross
Mavinder Kaur Guram

Joseph Robert Guy Nancy Lilly Hagood Hallie Rae Hahn

Sybil Katherine Spencer Hallman

Alexandra Olga Hamberis Matthew Alexander Hapstack

Joycelyn Curtisha Hardy
Paul Harwood Hargrave
William Abbott Harris
Bennett Leanna Haskin
Walker MacKenzie Heffron

Edward Lawson Held Allyson Renae Hill

Marian Rose Hohenwarter Christina Grey Holbrooks

Samuel L. Howard

Caroline Elizabeth Hubbard James Wade Infanzon Dani Caroline Inglesby Logan Joseph Jackson Sylvia Jun-Mee Jang

Timothy Jiang

Walter J. Johnson Jr. Pierce Arthur Jones Grant Nathaniel Kahley

Gibson Arthur Edward Klapthor

Emma Louise Kofmehl Jonathan Rhodes Leary

Ching Ying Lin

Mallory Lauren Locke Oran F. Logan, III

Danielle Christine Marino Conner Thomas McDonald Sarah Frances McDonald Jonathan Taylor McGahee

Ruth M. McTighe Alexander H Meinzer Michael Newton Melson Ryan DeLoache Metts

Faith Maria Marissa Middleton

Ian Christopher Miller Oliver John Mithoefer Joshua David Mixson Leslie Alyse Moore

Alexandra Michelle Moreira

Trevor Llovd Morris

Danielle Denise Mumford

Aysha Mushtaq Julia Ruth Nelson Anne Niehaus Yaw Adabor Nkrumah Margaret Ann O'Sell Thomas Louis Offerle Andres Felipe Ospina Bennie L. Padgett III Samuel Nobuyuki Paros

Terral A. Patel Rupa Patel Sahil Patel

Stephen Lewis Patrick Balakrishnan Pillai Jonathan Rueben Pire John Hiers Rainwater Christopher John Reardon

Davis Reed

Ryan Scott Rhodes Kerry McCrory Roberts Matthew Heard Roberts Seth Nichols Russell Neal Kumar Saini

Caroline Elease Schaffer Christopher John Schrank

Kelly Segars

Joshua Robert Shaffer

Christine Marie Shaw Molly Cleveland Shields Makiera Lenae Simmons Anna Joy Skochdopole Camille Elizabeth Sluder Hubert Edward Smith Adam J. Spandorfer Shilpa Sreedharan James Jeffrey Steen II Cecilia Lipman Taylor

Lauren Elizabeth Thompson Zachary Matthew Thompson Haley Powell Thompson Don Alan Turner Jr.

Nicole A. Ufkes

Thomas Alexander Bezerra Valente

Elizabeth Van Buren
Darian Denzel Vernon
Cameron Josef Weekley
Charles Cody White IV
Baxter Timmons Williams
Ashley Elizabeth Wilson Allen

Elizabeth Darby Winter Emily Ellen Wolery Ryan Edward Wolf

Christopher Charles Woody

William David Wynn Daniel Wallace Young

Doctor of Medicine and Doctor of Philosophy

Robert Bruce Cameron

David Anthony Hartmann

Policy Identification Number	(leave blank)
Policy Title	POLICIES AND PROCEDURES FOR EMPLOYEE INVOLVEMENT IN ENTREPRENEURIAL ACTIVITIES
Effective Date	TBD
Classification	Enterprise-wide
Approval Authority	Dean's Council, Faculty Senate
Responsible Entity	MUSC Foundation for Research Development
Policy Owner	Executive Director for the MUSC Foundation for Research Development Director of the MUSC Conflict of Interest Office Vice President for Research

I. Policy Statement

In order for MUSC to engage in entrepreneurial and economic development activities, parameters are required to ensure public trust and integrity in the course of the <u>activitieswork</u>, and to create an environment that fosters transparent, principled activities.

II. Scope

This policy applies to all Officers, Faculty, <u>Students</u>, Administrators, and Staff, including all full-time, part-time, temporary, and contract Employees of the Medical University of South Carolina (MUSC) and the Medical University Hospital Authority (<u>"MUHA"</u>) (collectively, "MUSC"), as well as third party consultants, contractors, vendors and any individual or entity that is provided access to MUSC's information resources. Affiliates (entities which derive their not for profit status from MUSC, including but not limited to MUSC Physicians, MUSC Physicians Primary Care, <u>MUSC Strategic Ventures</u>, the MUSC Foundation, and the MUSC Foundation for Research Development (<u>"FRD"</u>)) shall as a condition of continued business with MUSC and MUHA develop and implement policies and procedures substantially similar to and consistent with this Policy.

III. Approval Authority

Dean's Council, Faculty Senate

IV. Purpose of This Policy

MUSC recognizes that the commercialization of discoveries can have significant benefits for society and is an important component of the mission of the academic community, as well as the strategic economic goals of MUSC and the State of South Carolina. Research from our nation's universities is a major source of discoveries and intellectual property that are essential for the country's continuing economic development. Relationships between academic and commercial entities have been encouraged and promoted through laws such as the Federal Bayh–Dole Act and the Life Sciences Act of South Carolina. Innovation and the technology commercialization resulting therefrom, is a pillar of Imagine 2020, the MUSC Strategic Plan, and is consistent with the Smart State Program in South Carolina.

Policy ID Number	
Policy Title	
Date Approved	

Moreover, entrepreneurial entities which involve MUSC employees may bring significant benefit to the economic growth of MUSC and South Carolina. The association of faculty with outside entities may also have beneficial effects on their teaching and research activities, provide opportunities for research funding, and advance both MUSC's and the faculty member's reputation in the scientific community. Consequently, MUSC desires interested in to supporting and facilitateing these interactions.

These activities, however, must be undertaken in accordance with The South Carolina Ethics, Government Accountability, and Campaign Reform Act (the "State Ethics Act"), SC Code Ann. § 8-13-10, et seq., and MUSC's policies, including but not limited to the Conflict of Interest Policy, Industry Relations Policy, and Intellectual Property Policy.

V. Who Should Be Knowledgeable about This Policy

All MUSC enterprise employees

VI. The Policy

A. Disclosure of Outside Activities

BeforeAll engagingement in Entrepreneurial Activities (as defined in Section X.B.), by Covered Persons (as defined in Section X.A.) must will be documented the activities on the Disclosure of Entrepreneurial Outside Professional Activity Related to Faculty Startup Venture Form ("Startup Venture Form"). The Disclosure of Entrepreneurial Activity Startup Venture Form is provided by the MUSC FRD Foundation for Research Development and attached in the Appendix. The Covered Person must circulate the Disclosure Startup Venture of Entrepreneurial Activity Form must be circulated to and for approvaled by the Covered Person's Supervisor or Department Chair, College Dean (as applicable), and the Office of the Vice President for Research. If the Covered Person is a MUHA employee, the Disclosure of Entrepreneurial Activity Startup Venture Form must also be circulated to and approved by the applicable ICCE Chief and Department Chair. A record of the disclosure must be provided to the MUSC FRD Foundation for Research Development and the MUSC Conflict of Interest (COI) Office in addition to any annual conflict of interest disclosure required under the MUSC/MUHA Conflict of Interest Policy, as discussed below. In the event of any disagreement, the Vice President for Research will provide final resolution.

B. Disclosure to COI Office

The MUSC/MUHA Conflict of Interest Policy is not intended to prohibit approved and appropriately managed economic development activities related to MUSC-generated intellectual property, including MUSC employee involvement with startup companies, Small Business Administration (SBIR/STTR)-funded research and Centers of Economic Excellence Activities. However, any such activities by MUSC employees that make use of MUSC property, facilities, equipment, or other resources shall be for the sole benefit of the MUSC enterprise as required in the MUSC/MUHA Conflict of Interest Policy. All approved effort and financial relationships concerning Entrepreneurial Activities must be disclosed in the MUSC disclosure system in accordance with the MUSC/MUHA Conflict of Interest Policy. For Covered Persons required to submit annual disclosures, if changes in a relationship with an approved outside entity occur, the Covered Person is required to update their disclosure form within 30 days of the change.

C. Review of Outside Activities

It is recognized that association of a Covered Person with a company is often necessary for the

Policy ID Number	
Policy Title	
Date Approved	

commercialization of intellectual property. However, with the progression of time, such individuals may have to formally partition their effort and salary between MUSC and the outside entity. Such segregation of effort may be mandated as part of a Conflict of Interest Management Plan directed by the Covered Person's Department Chair, Supervisor, Dean or the Office of the Vice President for Research or its designee. Any Covered Person engaged in an Entrepreneurial Activity should have their activities reviewed by their Supervisor or Deepartment Cehair annually to determine if any adjustments are needed.

D. Permissible Use of MUSC Resources Associated with Entrepreneurial Activities

MUSC supports economic development within the State of South Carolina, and Entrepreneurial Activities of Covered Persons may be considered part of their duties if appropriately approved and documented. MUSC resources may be used in support of approved Entrepreneurial Activities provided these activities do not conflict with applicable policies, state and federal laws, and regulations regarding use of public facilities for private gain.

Permissible use of MUSC resources for Entrepreneurial Activities is limited to: (1) resources that are freely available to the public; or (2) incidental use of such MUSC resources that does not result in additional public expense. For example, "incidental use" may include use of material, personnel, or equipment when:

- (a) The use of such MUSC resources does not increase MUSC expense;
- (b) The use does not interfere with the Covered Person's obligation to carry out MUSC duties in a timely and effective manner;
 - (c) The use in no way undermines the use of resources and services for official purposes;
 - (d) The use does not express or imply sponsorship or endorsement by MUSC; and
- (e) The use is consistent with MUSC policies, including but not limited to the MUSC Acceptable Use of Computing and Telecommunications Resources Policy as well as state and federal laws regarding obscenity, libel, political activity, the marketing of products or services, or other inappropriate activities.

A proposed use of MUSC resources that advances only the interests of a faculty or staff member, or of a non-MUSC entity with which a <u>Covered Person</u> he or she is associated without any concurrent benefit to the MUSC, is prohibited would not qualify as an approved Entrepreneurial Activity under this Policy.

Covered Persons may make "incidental use" of MUSC resources <u>for Entrepreneurial Activities</u> (as described above) if:

- (a) The activity is an Entrepreneurial Activity as defined in Section X.B. herein;
- (b) Such Entrepreneurial Activity contributes to the MUSC's economic development, technology transfer, or other public service goals; and
- (c) The Entrepreneurial Activity is generally consistent with and similar in nature to activities such as:
 - (i) Early stage activities associated with forming a nonprofit organization focused on health care, education, research, or public policy issues;
 - (ii) Environmental or educational issues;
 - (iii) Activities in support of the development of a licensing agreement with an

Policy ID Number	
Policy Title	
Date Approved	

established company; or

(iv)(iii) Early stage activities associated with forming a company to which MUSC FRD expects to license intellectual property, whether or not MUSC FRD expects to acquire equity in the company.

E. Contracted Research

If a company executes a contract with MUSC for support of further research related to development of intellectual property, that company (the "Venture") will assume the full cost of research personnel and resources associated with this agreement, including Facilities & Administrative (F&A) costs derived from the most current and official MUSC F&A rates. Use of state or federal resources must comply with all applicable state and federal regulations.

The testing of interventions in human patients as part of a clinical trial requires special attention in cases where there are real or perceived conflicts of interest. Any involvement by the Venture and any related intellectual property relevant to clinical trials conducted at MUSC must be communicated to the appropriate Institutional Review Board (IRB) at the time the original protocol is submitted, and to clinical trial participants in the informed consent documents. Similar information must be communicated to any collaborators, co-investigators at MUSC and/or multi-site participants for such studies. For clinical trials involving a MUSC employee and/or trainee, or their immediate family, MUSC will contract for an outside IRB and/or independent clinical monitor(s) to have the research conducted at MUSC with any associated expenses paid for by the Venture. If MUSC has an institutional conflict of interest or the potential for an institutional conflict of interest in a clinical trial to be conducted at MUSC, an outside IRB must be contracted for review.

F. Management of Potential or Real Conflicts of Interest

Relationships between MUSC and outside entities may introduce actual and potential conflicts of interest. -The MUSC Conflict of Interest (COI) Office shall manage these issues in an equitable manner, with the goal of empowering the development process in accordance with federal and state guidelines, the MUSC/MUHA Conflict of Interest Policy, and guidelines provided in this policy.

In most cases of conflict, the appropriate COI Committee, along with the Covered Person and his/her –Supervisor or Department Chair, will devise a COI Management Plan that will attempt to be equitable to the individual(s) involved, promote the entrepreneurial goals of MUSC, and protect the academic interests of MUSC, including the scholarly pursuit of new knowledge. COI Management Plans may require adjustment as circumstances change, and therefore will be reviewed with the individual's Supervisor or Departmental Chair, as applicable, at least annually. Conflicts of interest will be disclosed to all appropriate constituencies, within the MUSC enterprise in accordance with the MUSC/MUHA Conflict of Interest Policy.

G. Intellectual Property

Intellectual property developed by Covered Persons is subject to the MUSC Intellectual Property Policy, https://research.musc.edu/resources/frd/for-inventors/policies. The MUSC Intellectual Property Policy provides information on the reporting and ownership of intellectual property developed jointly by an MUSC employee and an outside entity.

Because MUSC is a state-supported institution, and because most research is federally supported

Policy ID Number	
Policy Title	
Date Approved	

and subject to federal regulations, Covered Persons cannot be given a favored position in respect to licensing the rights to intellectual property owned by MUSC. Options to technology rights, in lieu of full licenses, will be considered during the early stages of the Venture. Each option or license must be negotiated with MUSC FRD in open competition with all entities with a bona fide interest in commercializing the intellectual property. The fact that the Covered Person or members of their Departments are the inventor(s) or creator(s) does not ensure licensing of that intellectual property to the entity in which they hold special interest. Terms for all options or licenses must be based on fair value and conform to all applicable federal agency rules, regulations and restrictions.

All research findings related to MUSC intellectual property will be open to publication in scientific journals with limited time delays as defined in the relevant licensing agreement.

Rights to intellectual property resulting from an outside entity's use of MUSC space and interaction with MUSC personnel will be governed by the MUSC Intellectual Property Policy, and/or the licensing agreement between the entity and MUSC FRD.

VII. Exceptions

The MUSC FRD Foundation for Research Development will review/consider requests for exceptions to this policy in conjunction with the MUSC Conflict of Interest (COI) Office. Request for exceptions must be submitted in writing to MUSC FRD and the COI Office. Resolution of such requests will be reported back to the requestor and their Supervisor. If additional recourse is desired after review and action by MUSC FRD and the COI Office, a Covered Person may submit their request in writing to the MUSC Vice President for Academic Affairs & Provost for appeal.

VIII. Sanctions for Non-compliance

Violations of this Policy, including the failure to avoid a prohibited activity or disclose relationships with commercial entities, will be dealt with in accordance with applicable policies and procedures that may include disciplinary action up to and including termination of employment or medical staff privileges. Sanctions may include suspension or dismissal, non-renewal of appointment, denial of eligibility to engage in research funded through MUSC, denial of merit pay, or other appropriate penalties. Such sanctions may require giving notice of relevant information to funding agencies, professional bodies or journals, or the public. Termination of medical staff privileges or denial of medical staff privileges under this policy will not be based upon a physician's individual competence, quality of care, or professional conduct. Therefore, the revocation or denial of appointment or reappointment will not be reportable to any agency or databank.

The Vice President for Academic Affairs and Provost will determine the methods of resolving non-compliance with this policy and applying sanctions. The Provost may refer the matter to the appropriate College Dean or in the case of Aaffiliates, to the senior administrative officer of that Aaffiliate, take action on his or her own, or initiate MUSC procedures governing such discipline.

The MUSC Board of Trustees, as the ultimate governing body, or its designee, retains authority to make a final determination of any matter covered by this policy. The MUSC Board of Trustees, or its designee, will make its determinations in accordance with The South Carolina Ethics, Government Accountability, and Campaign Reform Act (the "State Ethics Act"), SC Code Ann. § 8-13-10, et seq., and MUSC's policies,

Policy ID Number	
Policy Title	
Date Approved	

including but not limited to the Conflict of Interest Policy, Industry Relations Policy, and Intellectual Property Policy.

IX. Related Information

A. References, citations

- 1. MUSC/MUHA policies that relate to industry, IP and faculty/employee start-up ventures
 - (a) MUSC Intellectual Property Policy:

 https://research.musc.edu/resources/frd/services/for-inventors/policies
 - (b) <u>Disclosure of Entrepreneurial Activity Faculty start-up ventures-forms on MUSC FRD website: https://academicdepartments.musc.edu/frd/</u>
 - (c) MUSC/MUHA Industry Relations Policy and other-Conflict of Interest Policies: https://web.musc.edu/about/coi/coi-policies
 - (d) MUSC Acceptable Use of Computing and Telecommunications Resources Policy https://horseshoe.musc.edu/~/media/files/services-all-files/ocio-files/policies/pgc0002-musc-acceptable-use-of-computing-and-telecommunications-resources-policy.pdf?la=en

2. References and Resources

- (a) South Carolina Launch, an SCRA Collaboration: Commercialization Services for Entrepreneurial startup companies: http://sclaunch.org
- (b) SCBIO association dedicated to growing the life science industry in South Carolina: http:///scbio.org
- (c) SCTR South Carolina Clinical and Translational Research Institute http://sctr.musc.edu
- (d) Chair MUSC Research Conflict of Interest Committee: https://web.musc.edu/about/coi/coi-committees
- (e) South Carolina Ethics Commission Rules of Conduct: http://sc.gov/rulesofconduct
- (f) University of Wisconsin-Madison: http://grad.wisc.edu/research/policyrp

3. Related Statutes

- (a) Bayh-Dole Act: 35 U.S.C. § 200-212; 37 C.F.R. 401; 37 C.F.R 404
- (f)(b) SC Life Sciences Act: SC Code Section 12-15-10 et seq. https://www.scstatehouse.gov/code/t12c015.php

B. Other

Questions regarding this policy can be directed to the Director of the MUSC Conflict of Interest (COI) Office, the Chief Innovation Officer, and/or the Executive Director for the MUSC Foundation for Research Development (FRD).

C. Appendices

A.1 <u>Disclosure of Entrepreneurial Activity Startup Ventue-</u>Form

Policy ID Number	
Policy Title	
Date Approved	

Communication Plan

Provide a detailed communication plan for publicizing the new/revised policy to the community and include primary websites where links to the policy will be provided.

X. Definitions

- A. "Covered Person(s)" includes all Officers, Faculty, Administrators, Staff, Students (including visiting students) and Trainees including all full-time, part-time, temporary and contract employees of the Medical University of South Carolina and (MUSC). Tthe Medical University Hospital Authority. and Aaffiliates of MUSC the University (including but not limited to University Medical Associates of the Medical University of South Carolina, the MUSC Foundation and MUSC FRDthe Foundation for Research Development) which derive their not for profit status from MUSC, shall as a condition of conducting business with MUSC, develop and implement policies and procedures substantially similar to and consistent with this policy.
- B. "Entrepreneurial Activities" include <u>all activities companies or other outside entities</u> in which any Covered Person <u>engages as part of that Covered Person's participationes in a startup or other company</u>, <u>which that are established expects</u> to <u>or does commercialize</u> intellectual property optioned or licensed from the MUSC Foundation for Research Development (FRD). Additionally, <u>Entrepreneurial Activities include these policies are applicable to companies or other outside entities in which Covered Persons participated prior to employment at MUSC <u>a</u> or those companies that are participated in by Covered Persons' <u>provision of to provide services to a startup or other company</u> based upon the <u>Covered Personindividual</u>'s professional expertise, —to the extent such services are provided to a <u>startup or other company</u> that expects to or does commercialize intellectual property optioned or licensed from MUSC FRD.</u>
 - **C.** "Venture" includes those arrangements as defined in Section IVI.E. above.

XVI. Review Cycle
Every 5 years

XVI. Approval History

Approval Authority	Date Approved

XVII. Approval Signature

Policy ID Number		
Policy Title		
Date Approved		
	Executive Officer	Date
	Executive Officer	Date
	Executive Officer Title	Date

Appendix A. Board Approved Faculty Senate Handbook Revisions. INTELLECTUAL PROPERTY: POLICIES AND PROCEDURES [CC1]

Passed, Adopted by Board of Trustees [insert approval date-] April 7, 2016.

1.0 Purpose

The purpose of this document is to delineate the policy and procedures pertaining to intellectual property created by employees, students, and visitors of the Medical University of South Carolina ("MUSC") and its affiliates, including but not limited to the Medical University Hospital Authority ("MUHA"), the MUSC Foundation, and the MUSC Foundation for Research Development ("FRD")- (collectively the "MUSC Enterprise").

2.0 Objective

The objective of this <u>Pp</u>olicy is to further <u>the MUSC</u> Enterprise's mission by (i) providing for the necessary protections, incentives, and vehicles to encourage the discovery and development of new knowledge for the public good; (ii) fostering <u>of</u>-research links and collaboration with industry and other academic institutions; and (iii) enabling advancement of economic development in South Carolina and beyond.

3.0 Applicability

- 3.1 Employees (as defined below) and Students (as defined below): This Policy applies as a condition of appointment or employment by the MUSC Enterprise to every employee, and as a condition of enrollment by every student, who during the period of their appointment, employment, or enrollment by the MUSC Enterprise shall:
 - (a) Conceive or first reduce to practice, actually or constructively, any invention or trade secret;
 - (b) Prepare a copyrightable work;
 - (c) Contribute substantially to the existence of any tangible result of research; or
 - (d) Otherwise contribute to the creation of an item of intellectual property.
- 3.2 Visitors: This Policy applies as a condition of use of <u>MUSCUniversity</u> Resources (as defined below) to all persons who are not covered under Section 3.1 above, who through their use of <u>MUSCUniversity</u> Resources shall:
 - (a) Conceive or first reduce to practice, actually or constructively, any invention or trade secret;
 - (b) Prepare a copyrightable work;
 - (c) Contribute substantially to the existence of any tangible result of research; or
 - (d) Otherwise contribute to the creation of an item of intellectual property.

Such persons are called "Visitors" herein. MUSC Enterprise personnel allowing Visitor access to MUSC University Resources shall ensure that the Visitor has been notified of this Policy and obtained written consent from the Visitor, using approved forms available on FRD's website, (VISITORS consent on IP Policy to be bound by this Policy.

4.0 Definitions

4.1 "Intellectual Property" as used herein is broadly defined to include inventions, discoveries, know-how, show-how, trade secrets, processes, unique materials, tangible results of research, copyrightable works, original data, and other creative or artistic works—which have potential commercial value. Intellectual property includes, but is not limited to, that which is protectable by statute or legislation, such as patents, copyrights, trademarks, service marks, trade secrets, mask works, and plant variety protection certificates. It also includes the physical embodiments of intellectual effort including, for example, models, machines, devices, designs, apparatus, instrumentation, circuits, computer programs and visualizations, biological materials, chemicals, other compositions of matter, plants, and records of research.

4.1

5__

- 5.04.2 "Copyrightable Works" shall mean copyrightable works as defined under the laws of the United States—of America, including 17 U.S.C. 101 et seq. A computer program (defined in 17 U.S.C. 101 as: "...a set of statements or instructions to be used directly or indirectly in a computer in order to bring about a certain result") when licensed solely as a copyrightable work shall have the resulting Net Proceeds distributed as a "Copyright".
 - 5.0.1 "Patent and Other Intellectual Property (excluding Copyright)" shall mean (a) a patentable invention as defined under the laws of the United States of America including 35 U.S.C. 101 and (b) all other forms of Intellectual Property, excepting for Copyrights.

This definition (of 4.1.2) includes patentable processes which can be implemented in a computer (often called "business method patents") and methods and algorithms capable of being implemented using a computer and protectable as a trade secret. In instances where patentable processes and/or trade secrets, and copyrightable works which fix in a tangible medium a specific instance of the patentable process and/or trade secret (i.e. a computer program) are licensed out together, the resulting total Net Proceeds shall be distributed as "Patent and Other Intellectual Property (excluding Copyright)" and not distributed as a "Copyright"

5.14.3 "Traditional Academic Copyrightable Works" are a subset of Copyrightable Works copyrightable works created independently and at the Cereator's initiative for traditional academic purposes. Examples include manuscripts for scholarly

journals, class notes, textbooks and supplemental materials, theses and dissertations, videos, digital video disks (dvds) containing audio, video, and/or interactive simulations as well as non-interactive demonstrations, compact disks containing audio, video and/or interactive simulations, as well as non-interactive demonstrations, articles, non-fiction, fiction, poems, musical works, dramatic works including any accompanying music, pantomimes and choreographic works, pictorial, graphic and sculptural works, or other works of artistic imagination that are not created as (a) an institutional initiative or (b) with MUSCUniversity Resources. Specifically excluded from this definition are software works.

who, individually or jointly with others, -creates Intellectual Property and (1) meets the criteria for inventorship under United States patent laws and regulations; (2) meets the criteria for author if the Intellectual Property is a work of authorship qualifying for protection under United States copyright laws and regulations; or (3) is determined to have otherwise made a substantive intellectual contribution to the development of Intellectual Property and is named on the applicable Intellectual Property disclosure form., conceive, reduce to practice, author, or otherwise make a substantive intellectual contribution to the creation of, Intellectual Property. "Creator" includes the definition of "inventor" used in U.S. patent law and the definition of "author" used in the U.S. Copyright Act. Creators may be faculty, staff, and other persons employed by MUSC Enterprise whether full or part-time; visiting faculty and researchers; and any other persons, including students, who create or discover applicable intellectual property using University resources.

4.4 5.3

"MUSC University Resources" means the material use of facilities, supplies, materials, or other resources of the MUSC Enterprise, with the exception of its <u>l</u>Eibrary collections and other resources that are freely available to the <u>public</u>. <u>MUSC Resources</u> do not include "incidental uses" of resources as that term is described in the <u>MUSC Policies</u> and <u>Procedures for Employee Involvement in Entrepreneurial Activities</u>.

5.44.5

5.54.6 "Net Proceeds" means the net amount received by MUSC or its designee from the sale, licensing or other disposition of any Intellectual Property, initially owned, pursuant to this Ppolicy, in whole or in part by MUSC, after deduction of all costs reasonably attributable to the protection and distribution of such Intellectual Property, including a fifteen (15) percent 15% deduction from gross income for administration expenses of the FRD, which shall be used to further the objectives and purpose of this Policy, and [cc2] any reasonable expense of patent or copyright prosecution, maintenance, interference proceedings, litigation, marketing or other dissemination and licensing.

5.64.7 "Employees" means full-time and part-time faculty (of all ranks and status as outlined in the MUSC Ffaculty Hhandbook) and all levels of full-time and part-

time staff employed by the MUSC Enterprise.

5.74.8 "Students" means full-time and part-time students of all levels including those in training, such as post_-doctoral fellows and residents.

5.0 Disclosure and Assignment Requirements

- 5.1 Intellectual Property is required to be disclosed, pursuant to this Policy, by the Creator to the FRD MUSC Foundation for Research Development or another designee as determined by MUSC, using approved forms—available on FRD's website. (http://frd.musc.edu/forms.html). All disclosures are confidential. Ownership of the Intellectual Property included in such disclosure shall be determined pursuant to the applicable provisions of this Ppolicy.
- 5.2 Disclosure should be made in a timely manner upon the Creator's recognition that Intellectual Property may have been created. Disclosure should be made prior to public presentations or publications, or other dissemination of the Intellectual Property to third parties whether public or confidential.
- Property that MUSC is entitled to claim ownership of pursuant to this Ppolicy as a condition of employment, enrollment, or use of MUSC University Resources. Creators shall in good faith execute any and all assignment of ownership documents required to effectuate this Ppolicy. MUSC may require assignment of ownership documents be signed for any Intellectual Property covered under this Ppolicy regardless of whether the assignment of ownership document is required by law to transfer ownership to MUSC.

6.0 Ownership

- 6.1 Employees (including faculty) and Staff: MUSC shall be entitled to claim ownership of Intellectual Property which is made in the field in which the Eemployee or staff Creator is engaged by the MUSC Enterprise or made with the use of MUSC University Resources. The Eemployee or staff Creator shall share in any proceeds derived there from in accordance with this Ppolicy and subject to any preexisting commitments to outside sponsoring agencies.
- Students (including trainees): Intellectual Property created by Student Creators shall be owned by the Student Creator unless the Intellectual Property is created, conceived or reduced to practice (a) during the course of research conducted at MUSC; (b) through the use of MUSC University Resources; (c) in conjunction with one or more persons who are otherwise obligated to assign their rights in such Intellectual Property to MUSC under this Ppolicy; or (d) under terms of an MUSC Enterprise contract with a third party which provide for other disposition of the Intellectual Property. For Intellectual Property of categories (a) through (d), MUSC shall be entitled to claim ownership, and the Student Creator shall share in any proceeds derived there from in accordance with this P-policy and subject to any preexisting commitments to outside sponsoring agencies.

6.3 Visitors: MUSC shall be entitled to claim ownership of Intellectual Property created by Visitors through the use of MUSC University Resources. The Visitor shall share in any proceeds derived there from in accordance with this Ppolicy and subject to any preexisting commitments to outside sponsoring agencies.

6.4 Copyright:

- 6.4.1 Copyrightable Wworks that MUSC is entitled to claim ownership to under this Ppolicy shall be treated as works for hire under the U.S. Copyright Act and MUSC shall be deemed the author. Employees, Students, and Visitors who would otherwise qualify as authors of the Copyrightable Works under United States copyright law will be considered Creators for purposes of this Policy.
- 6.4.2 Unless subject to any of the exceptions specified in Section 6.4.3, Creators shall retain all rights to Traditional Academic Copyrightable Works and are free to submit such for publication and execute assignment documents in their own name.
- 6.4.3 MUSC shall own Traditional Academic Copyrightable Works as follows:
 - (a) Works created pursuant to the terms of an MUSC <u>Enterprise</u> agreement with an external party;
 - (b) Works created as a specific requirement of employment or as an assigned <u>MUSC Enterprise university</u> duty that may be specified, for example, in a written job description or an employment agreement;
 - (c) Works specifically commissioned by the MUSC Enterprise; and
 - (d) Works that are also patentable.

Nothing contained herein shall be interpreted to grant ownership to MUSC of Traditional Academic <u>Copyrightable</u> Works that are manuscripts for submission to scholarly journals, including electronic submissions which contain multimedia interactive components.

- 6.5 Agreements Impacting MUSC University Ownership
 - 6.5.1 Sponsored Research Agreements: Ownership and disposition of Intellectual Property may be governed in whole or in part by sponsored research agreements, which may supersede certain provisions of this Policy. Prior to the execution of any sponsored research agreement which would conflict with this Policy, the Associate Provost for Research or its designee Office of Research and Sponsored Programs must approve the agreement in question.
 - 6.5.2 Consulting: Employees engaged in external consulting work or business are responsible for ensuring that agreements emanating from such work are not in conflict with MUSC Enterpriseuniversity policiesy or with the MUSC

Enterprise's contractual commitments, including but not limited to MUSC's rights to certain Employee know-how pursuant to this Policy. Such employees should make their university obligations known to others with whom they make such agreements and should provide the parties to such agreements a statement of applicable MUSC Enterprise university policies regarding ownership of intellectual property and related rights.

7.0 Commercialization of Intellectual Property

7.1 Commercialization

- 7.1.1 In making commercialization decisions for its Intellectual Property, MUSC, or its designee, shall have full discretion, subject to the purpose, objectives, and requirements of this Ppolicy. MUSC hasshall designated FRD, an internal office, or a retained third party entity such as a not-for-profit foundation, whose sole purpose is to solely benefit MUSC, hereafter referred to as the Foundation for Research Development ("FRD") for the administration and commercialization of Intellectual Property.
- 7.1.2 The FRD shall keep the Creator reasonably informed of its commercialization efforts; provided, however, if the Creator has an interest in an entity which desires to license or otherwise make commercial use of the Intellectual Property, the Creator shall not be privy to financial or other confidential information concerning the offers of competing parties. In this event, the supervisor of the conflicted Creator shall be informed of the commercialization efforts in lieu of the conflicted Creator.

7.2 Timetable

- 7.2.1 Complete Submission: Upon submission of an Intellectual Property dDisclosure, the FRD shall notify the Creator within thirty (30) days if the Intellectual Property dDisclosure is deemed complete. If it is not deemed complete, the Intellectual Property dDisclosure shall be returned to the Creator with a request for the additional information needed.
- 7.2.2 Ownership: Within nine (9) months of a <u>c</u>Complete <u>s</u>Submission, <u>the FRD</u> shall inform the Creators if MUSC is exercising its right to claim ownership of the <u>lintellectual Pproperty</u>.
- 7.2.3 The FRD shall be reasonably diligent in making efforts to commercialize the Intellectual Property to which MUSCit has claimed ownership.

7.3 Disposition of Intellectual Property

7.3.1 After evaluation of the Intellectual Property and review of applicable contractual commitments, the FRD may (a) commercialize the Intellectual Property through licensing or other transfer of rights, (b) release it to the

sponsor of the research under which it was made (if contractually obligated to do so), (c) release it to the Creator if permitted by law, or (d) take such other actions as are determined to be in the interest of MUSC and the public. Licensing or other transfer of Intellectual Property rights to entities which the Creator has an interest in is not prohibited by any provisions of this Ppolicy. Commercialization by the FRD or its designee may or may not involve statutory protection of the intellectual property rights, such as filing for patent protection, registering a copyright or securing plant variety certification.

- 7.3.2 The FRD may create a policy, with the approval of the Associate Provost for Research, to allow for the rapid and streamlined disposition of certain copyrightable works under "open source", "creative commons" or "copy left" agreements.
- 7.3.2 Should the FRD abandon commercialization of MUSCuniversity-owned Intellectual Property, ownership may be assigned to the Creator as allowed by law subject to the rights of sponsors and the federal government, if applicable, and to the retention of a license to practice the Intellectual Property rights for the internal purposes of MUSC, its affiliated entities, and not-for-profit research collaborators. The minimum terms of such license shall grant MUSC, its affiliated entities, and it's not-for-profit research collaborators, the right to use the Intellectual Property in their internally administered programs of teaching, research, and public service on a perpetual, royalty-free, non-exclusive basis. In such event MUSC or FRD may require the repayment of its out of pocket patent prosecution and maintenance expenses from any profits made due to commercialization by the Creator. In such an event the Creator may if they desire avail themselves of Section 9.4.
- 7.4 Distribution of Net Proceeds: After retaining a fifteen percent (15%) deduction from Net Proceeds for administration expenses of FRD, which shall be used to further the objectives and purpose of this Policy, FRD shall distribute Net Proceeds shall be distributed at a frequency decided by FRD, in no event less frequently than annually. quarterly unless the recovery of FRD may, in its sole discretion, withhold or delay distribution where there are foreseeable expected costs reasonably attributable to the the protection and distribution of such Intellectual Property yet to be incurred necessitates a delay of up to six (6) months in order to receive and process third party invoices for such protection (i.e. patent prosecution invoices). Net Proceeds shall be distributed pursuant to the following schedule:

DISTRIBUTION OF NET PROCEEDS: (Net Proceeds excludes 15% reduction from gross proceeds; see Section 4.5)

<u>Net</u>	Creator(s)	Department(s)	Lab(s)	Angel	MUSC	College(s)
Proceeds Royalty				Fund		
\$1 - \$10,000	100%	0%	0%	0%	0%	0%

> \$10,000	40%	10%	15%	10%	20%	5%
------------	-----	-----	-----	-----	-----	----

For Creators who do not have a Laboratory, Department and/or College appointment, the distribution of Laboratory, Department and/or College shares will be determined, in advance of the receipt of Net Proceeds, by the applicable entity within the MUSC Enterprise by which the Creator is employed. In no event shall the Creator's share of Net Proceeds fall below the amounts specified above.

- 7.4.1 If Net Proceeds are attributable to more than one item of Intellectual Property (e.g. more than one patent), the Net Proceeds shall be first apportioned equally amongst each item (e.g. patent family) prior to application of the distribution schedule, unless otherwise agreed to by the pertinent Creators or if no agreement, as directed by the Vice President for Research or Associate Provost for Research Divisional CEO (or their designees), as applicable, who shall be under no obligation to attempt to discern an apportionment other than equal.
- 7.4.2 If Net Proceeds are attributable to more than one Creator, distribution of Net Proceeds (the apportioned share if more than one item of Intellectual Property) pursuant to the schedule shall be made using an equal distribution for each Creator absent a written agreement to the contrary signed by all the Creators. If the Creators are from different Departments, Laboratories, and/or Colleges, if applicable, distribution of Net Proceeds to the Departments, Laboratories, and/or Colleges will be equal.
- 7.4.3 Payment of the Creator's share shall not end due to the Creator's death, disability, or termination of employment or other association with MUSC. In the event of death, payment of the Creator's share shall be made to the Creator's estate.
- 7.4.4 In the event that a Creator changes <u>D</u>departments within <u>the MUSC Enterprise</u>, future distribution of the <u>D</u>department shares <u>and funds previously earned by the former department</u> shall remain in the originating <u>D</u>department. If a <u>D</u>department ceases to exist, their shares shall accrue to the <u>Angel Fund University Royalty Income Account</u> until and unless the <u>Creator inventor</u>, <u>author</u>, <u>or contributor</u> joins a new <u>University D</u>department.
- 7.4.5 In the event that a Creator, or in the case of a <u>Sstudent_-Creator</u>, when their mentor, leaves the employment of <u>the MUSC_Enterprise</u> or terminates research operations, then <u>fifty percent (50%)</u> of any remaining balance of <u>Llaboratory</u> shares and future <u>Llaboratory</u> shares from <u>Nnet Pproceeds resulting from patents</u>, <u>licensing or copyrightable works</u> shall be redistributed to the Angel Fund and the remaining <u>fifty percent (50%)</u> will be distributed proportionally among the Department, <u>University MUSC</u> and <u>School/College</u> according to the table in 7.4 with the stipulation that these funds be solely used to support further growth of intellectual property and

- 7.4.6 Students and Visitors: For Student or Visitor Creators, the <u>L</u>lab<u>oratory</u>, <u>D</u>department, and <u>school/Ce</u>ollege shares shall be payable to the Laboratory, Department, and <u>School/College</u> of the Student's mentor or the Laboratory, Department, and <u>School/College</u> of the Visitor's sponsor, <u>respectively</u>.
- 7.4.7 In the event that equity is received from the commercialization of Intellectual Property, equity shall not be considered Net Proceeds until the equity can be freely tradable or liquidated. MUSC and/or FRD shall not be responsible or liable for any valuation fluctuations of equity.
- 7.4.8 Creators are responsible for any tax consequences associated with their receipt of Net Proceeds.
- 7.4.9 In the event the FRD is a third-party not-for-profit entity, MUSC can cause the FRD to make payments on MUSC's behalf pursuant to the schedule.
- 7.4.10 Angel Fund: The proceeds designated for the Angel Fund shall be paid to the MUSC FRD with its own budget line and be used to further the development of emerging MUSC-owned Intellectual Property as approved by the FRD's Board of Directors and the Associate Provost for Research. The Intellectual Property Committee shall be periodically informed by the FRD regarding the use of these funds.

8.0 Faculty Cooperation

- 8.1 The Creator will use reasonable effort to cooperate and assist, at no expense to the Creator, in the commercialization efforts of the FRD. The Creator shall execute appropriate documentation for the protection of the Intellectual Property.
- 8.2 Potential conflicts of interest that a Creator has with respect to Intellectual Property and its disposition under this <u>Pp</u>olicy shall be disclosed by the Creator pursuant to appropriate MUSC <u>Enterprise</u> policy(<u>ies</u>).

9.0 Intellectual Property Committee

9.1 Membership: The Intellectual Property Committee ("IPC") shall be a standing committee and consist of seven (7) to eleven (11) members appointed by FRD and approved by MUSC, MUHA, and MUSCP the Associate Provost for Research. Members shall be chosen from the various colleges and departments of the MUSC Enterprise which generate disclosures of Intellectual Property. One member shall be designated by the Vice President for Research or Associate Provost for Research as the Chair. A student shall also be appointed to the committee by the Vice President Associate Provost for Research.

- 9.2 Duties: The IPC shall:
 - (a) Provide advice to the <u>MUSC Enterprise</u> <u>Associate Provost for Research</u> and <u>the FRD</u> regarding implementation of this <u>Pp</u>olicy, and undertake a periodic review of the <u>Pp</u>olicy making recommendations for any revisions, if needed;
 - (b) Encourage compliance with this Ppolicy through education of potential Creators of Intellectual Property, and through periodic meetings with those persons and entities responsible for implementation of this Ppolicy.
- 9.3 Meetings: The IPC shall meet at least as needed quarterly and at such other times as requested by the <u>Vice President Associate Provost</u> for Research, the FRD, the Chair, or by at least 1/3 of the committee members.
- 9.4 Dispute Resolution Procedures
 - 9.4.1 A Creator, FRD or MUSC Enterprise administration can request the IPC mediate a dispute arising under this Ppolicy.
 - 9.4.2 If a mediated resolution amongst the parties is not obtained, the Committee can make a recommendation to the <u>Vice President Associate Provost</u> for Research for a resolution of the dispute.
 - 9.4.3 Mediation of a dispute under this <u>P</u>policy shall not be required and shall not be considered to be part of any required administrative remedies available to an employee <u>or student</u> of <u>the MUSC Enterprise</u>.

College Of Medicine

ABBREVIATED CURRICULUM VITAE

Name: Sophie Paczesny, M.D., Ph.D.

Date: 4/9/2020

Citizenship and/or Visa Status:

Office Address: Telephone:

Education: (Baccalaureate and above)

l	Year Earned	<u>Institution</u>	<u>Degree</u>	Field of Study
l	1989	Academy of Nancy-Metz, France	B.S.	Mathematics and Life Sciences
	1995	University of Strasbourg, France	M.D.	Medicine
	1999	University of Paris	M.S.	Cell Therapy and Biology of Hematopoietic Cells
l	2004	University of Paris	Ph.D.	Tumor Immunology

Graduate Medical Training: (Chronological)

<u>Internship</u>	<u>Place</u>	<u>Dates</u>
Pediatric Intern	Hospitals of Paris France	1995 - 1996

Residencies or Postdoctoral	<u>Place</u>	<u>Dates</u>
Pediatric Resident	Hospitals of Paris France	1996 - 1998
Postdoctoral Research Fellow	University of Paris VII France - Cell Therapy and Biology of Hematopoietic Cells	1998 - 1999
Pediatric Hematology Oncology Fellow	University of Paris VII France	1998 - 2000
Postdoctoral Research Fellow	Baylor Institute for Immunology Research Dallas, Texas	2000 - 2003
Postdoctoral Research Fellow	University of Michigan Department of Pediatrics	2006 - 2009

Board Certification:

French Board of Pediatrics

Pate: 1995

French Board of Pediatrics Sub-Board of Pediatric Hematology/Oncology and Hematopoeitic Cell Transplantation

Date: 1998

Licensure:

Medical License Paris, France (Inactive)Date: 1995Medical License, Nancy, France - Ordre National Des Medecins,
d'inscription au tableau du Conseil Departemental #54/6849Date: 2003

Faculty Appointments:

<u>Years</u>	Rank	<u>Institution</u>	Department
2003 - 2005	Assistant Professor	University and Hospitals of Nancy, France	Pediatrics
2009 - 2012	Assistant Profesor	University of Michigan - Ann Arbor, MI	Pediatrics and Communicable Diseases
2012 - 2015	Associate Professor	Melvin and Bren Simon Cancer Center Indiana University School of Medicine - Indianapolis, IN	Pediatrics
2014 - Present	Professor	Nice-Sophia Antipolis University School of Medicine - Nice, France (International Joint Appointment)	Hematology
2015 - Present	Professor	Melvin and Bren Simon Cancer Center Indiana University School of Medicine	Microbiology and Immunology
2017 - Present	Professor	Indiana University School of Medicine	Pediatrics
First Appointment to MUSC:	Rank:		Date:

College Of Medicine

ABBREVIATED CURRICULUM VITAE

Name: Angela R. Dempsey, MD, MPH
Date: 4/20/2020

Citizenship and/or Visa Status: United States

Office Address: 96 Jonathan Lucas St., Ste 634 MSC 619, Charleston, SC, Telephone: 843-792-4500

29425, USA

Education: (Baccalaureate and above)

Year Earned	<u>Institution</u>	Degree	Field of Study
1998	University of Alabama	B.S.	Pre-Med
2002	Medical University of South Carolina	M.D.	Medicine
2008	Columbia University in the City of New York	M.P.H.	Epidemiology

Graduate Medical Training:(Chronological)

Internship Place Dates

Obstetrics and Gynecology Internship University of Colorado Health Sciences Center, Denver 06/2002 - 06/2003

Residencies or Postdoctoral Place Dates

Obstetrics and Gynecology Residency University of Colorado Health Sciences Center, Denver 07/2003 - 06/2006 Family Planning Fellowship Columbia University, New York City 07/2006 - 06/2008

Columnia Chivology, 1644 Tork Cit

Board Certification:

American Board of Obstetrics and Gynecology #9009826 Date: 12/2009

Licensure:

New York State Medical License #239330 Date: 03/2006 (inactive)

South Carolina Medical License #31199

Colorado Training License #31

Date: 08/2002

DEA License #FD2351396

AHA Basic Life Saving & Advanced Cardiac Life Saving

Date: 2011

DEA License #BD9728328

Date: 5/2012

South Carolina Controlled Substances Registration 20-31199

Date: 8/2012

South Carolina Controlled Substance Registration 22-31199

Date: 9/2012

Faculty Appointments:

<u>Years</u>	<u>Rank</u>	<u>Institution</u>	<u>Department</u>
07/2006 - 07/2008	Clinical Instructor	Columbia University	Obstetrics and Gynecology
2008 - 2013	Assistant Professor	Medical University of South Carolina	Obstetrics and Gynecology Division of Benign Ob-Gyn
2014 - 2019	Associate Professor	Medical University of South Carolina	Obstetrics and Gynecology Division of Benign Ob/Gyn
2020 - Present	Professor	Medical University of South Carolina	Obstetrics and Gynecology Division of Benign Ob/Gyn

First Appointment to MUSC: Rank: Assistant Professor Date: 2008

College Of Medicine

ABBREVIATED CURRICULUM VITAE

Name: Matthew F. Kohler Date: 4/21/2020

Citizenship and/or Visa Status: U.S.A.

Office Address: 96 Jonathan Lucas Street Suite 634, MSC 619, Charleston,

SC, 29425-6190, U.S.A.

Telephone: 843-792-8627

Education: (Baccalaureate and above)

Year Earned	<u>Institution</u>	<u>Degree</u>	Field of Study
1983	Yale University, New Haven, CT	B.A.	Biochemistry
1987	Duke University School of Medicine	M.D.	Medicine

Graduate Medical Training:(Chronological)

InternshipPlaceDatesInternshipDuke University Medical Center, Durham, N.C.1987 - 1988

Residencies or PostdoctoralPlaceDatesResidencyDuke University Medical Center, Durham, NC1988 - 1991Fellowship, Gynecologic OncologyDuke University Medical Center, Durham, NC1991 - 1994

Board Certification:

American Board of Obstetrics and Gynecology Date: 11/1995
American Board of Obstetrics and Gynecology, Gynecologic Oncology Date: 4/1997

Licensure:

North Carolina Date: 1988-2009
California Date: 1994-2009
South Carolina Date: 1998-present

Faculty Appointments:

<u>Years</u>	Rank	<u>Institution</u>	<u>Department</u>
1991 - 1994	Assistant Professor	Duke University Medical Center, Durham, N.C.	Obstetrics and Gynecology Division of Gynecologic Oncology
1994 - 1998	Assistant Professor	University of California Irvine	Obstetrics and Gynecology Division of Gynecologic Oncology
1998 - 2009	Associate Professor	Medical University of South Carolina	Obstetrics and Gynecology
2010 - Present	Professor	Medical University of South Carolina	Obstetrics and Gynecology Division of Gynecologic Oncology

First Appointment to MUSC: Rank: Associate Professor Date: 1998

College Of Medicine

ABBREVIATED CURRICULUM VITAE

Name: Sophie Paczesny, M.D., Ph.D.

Date: 4/9/2020

Citizenship and/or Visa Status:

Office Address: Telephone:

Education: (Baccalaureate and above)

l	Year Earned	<u>Institution</u>	<u>Degree</u>	Field of Study
l	1989	Academy of Nancy-Metz, France	B.S.	Mathematics and Life Sciences
	1995	University of Strasbourg, France	M.D.	Medicine
	1999	University of Paris	M.S.	Cell Therapy and Biology of Hematopoietic Cells
l	2004	University of Paris	Ph.D.	Tumor Immunology

Graduate Medical Training: (Chronological)

<u>Internship</u>	<u>Place</u>	<u>Dates</u>
Pediatric Intern	Hospitals of Paris France	1995 - 1996

Residencies or Postdoctoral	<u>Place</u>	<u>Dates</u>
Pediatric Resident	Hospitals of Paris France	1996 - 1998
Postdoctoral Research Fellow	University of Paris VII France - Cell Therapy and Biology of Hematopoietic Cells	1998 - 1999
Pediatric Hematology Oncology Fellow	University of Paris VII France	1998 - 2000
Postdoctoral Research Fellow	Baylor Institute for Immunology Research Dallas, Texas	2000 - 2003
Postdoctoral Research Fellow	University of Michigan Department of Pediatrics	2006 - 2009

Board Certification:

French Board of Pediatrics

Pate: 1995

French Board of Pediatrics Sub-Board of Pediatric Hematology/Oncology and Hematopoeitic Cell Transplantation

Date: 1998

Licensure:

Medical License Paris, France (Inactive)Date: 1995Medical License, Nancy, France - Ordre National Des Medecins,
d'inscription au tableau du Conseil Departemental #54/6849Date: 2003

Faculty Appointments:

<u>Years</u>	Rank	<u>Institution</u>	Department
2003 - 2005	Assistant Professor	University and Hospitals of Nancy, France	Pediatrics
2009 - 2012	Assistant Profesor	University of Michigan - Ann Arbor, MI	Pediatrics and Communicable Diseases
2012 - 2015	Associate Professor	Melvin and Bren Simon Cancer Center Indiana University School of Medicine - Indianapolis, IN	Pediatrics
2014 - Present	Professor	Nice-Sophia Antipolis University School of Medicine - Nice, France (International Joint Appointment)	Hematology
2015 - Present	Professor	Melvin and Bren Simon Cancer Center Indiana University School of Medicine	Microbiology and Immunology
2017 - Present	Professor	Indiana University School of Medicine	Pediatrics
First Appointment to MUSC:	Rank:		Date:

College of Nursing

ABBREVIATED CURRICULUM VITAE

Name:	Lindell	Kathleen		Oare
	Last	First		Middle
Citizenship and/o	r Visa Status:	US		
Office Address:	99 Jonathan Lucas St	reet	Telephone	
Education: (Bacc	alaureate and above)			
<u>Institution</u>		Years attended	Degree/Date	Field of Study
University of Pittsb	urgh	1979-1982	BSN/1982	Nursing
University of Pittsb	urgh	1984-1987	MSN/1987	Nursing
University of Pittsb	urgh	2001-2007	PhD/2007	Nursing
Specialty Certification: Licensure:	Pennsylvania RN #	1 224741-1	Date: Date:	1978-2020
		1227171 L	Dutc.	1070 2020
Faculty Appointm				
<u>Years</u> 1990	Rank Instructor	<u>Institution</u> LaSalle Univers	sitv	<u>Department</u> Nursing
1994-2000	Adjunct Faculty	University of De	<u> </u>	Nursing
1995-1996	Clinical Teacher	University of Pe		Nursing
1997-1998	Adjunct Faculty	Rutgers Univer	•	Nursing
2001-2014	Adjunct Instructor	University of Pi	<u> </u>	Nursing
2012-2013	Visiting Research Asst. Professor	University of Pi	ttsburgh	Medicine
2013-2018	Research Asst. Professor	University of Pi	ttsburgh	Medicine
2018-Present	Associate Professor	University of Pi	ttsburgh	Medicine & Nursing
First Appointmen	t to MUSC: Rank	Associate Professo	or	Date: 11/15/2020

College Of Medicine

ABBREVIATED CURRICULUM VITAE

Name: Kelly Anne Holes-Lewis, M.D. Date: 4/8/2020

Citizenship and/or Visa Status:

Office Address: 67 President Street, Charleston, SC, 29425, USA Telephone: 843-792-0037

Education: (Baccalaureate and above)

Year Earned	<u>Institution</u>	<u>Degree</u>	Field of Study
1992	Niagara County Community College	A.S.	Math and Science
1995	Niagara University	B.S.	Biology and Pre-Medicine
1999	State University of New York, Buffalo	M.D.	Medicine

Graduate Medical Training: (Chronological)

I	Internship SUNY Buffalo Graduate Medical Education		07/1999 - 06/2000
I	Residencies or Postdoctoral	<u>Place</u>	Dates
I	Nuclear Medicine Residency	SUNY Buffalo Graduate Medical Education	07/2003 - 06/2005
ı	011 07 11 07 1 7 1 1	arners miles is a constant of	

Dates

Chief Resident of Nuclear Medicine
PET/CT Imaging/Nuclear Oncology
Fellowship
Adult Psychiatry Residency
Penn State- Hershey Medical Center
Penn State- Hershey Medical Center
Medical University of South Carolina

O7/2008 - 06/2009

Medical University of South Carolina

O7/2008 - 06/2009

Board Certification:

American Board of Psychiatry and Neurology, Certification in Psychiatry

Date: 06/2011

American Board of Obesity Medicine

Date: 12/2014

Licensure:

Internship

State of South Carolina Medical License Date: 07/2009
State of New York Medical License Date: Not renewed State of Pennsylvania Medical License Date: Not renewed

Faculty Appointments:

<u>Years</u>	<u>Rank</u>	<u>Institution</u>	<u>Department</u>
2009 - 2017	Assistant Professor	Medical University of South Carolina	Psychiatry and Behavioral Sciences
2017 - 2020	MUSC AHEC Associate Professor	Medical University of South Carolina	Psychiatry and Behavioral Sciences

First Appointment to MUSC: Rank: Assistant Professor Date: 2009

College Of Medicine

ABBREVIATED CURRICULUM VITAE

Name: Bei Liu, M.D., M.S., M.P.H. Date: 4/7/2020

Citizenship and/or Visa Status: U.S.A.

Office Address: 86 Jonathan Lucas Street , Charleston, SC, 29425, USA Telephone: 843-792-8994

Education: (Baccalaureate and above)

Year Earned	<u>Institution</u>	<u>Degree</u>	Field of Study
1986	Tianjin Medical University	M.D.	Medicine
1999	Beijing Medical University, Beijing, China	M.S.	Tumor Immunology
2009	University of Connecticut Health Center	M.P.H.	Public Health

Graduate Medical Training: (Chronological)

Residencies or Postdoctoral	<u>Place</u>	<u>Dates</u>
Residency (Obstetrics & Gynecology)	Tianjin Central Hospital of Obstetrics and Gynecology, Tianjin, P.R. China	1986 - 1992
Postdoctoral Fellow	Center for Immunotherapy of Cancer and Infectious Diseases, University of Connecticut Health Center, Farmington, CT	2000 - 05/2006

Center, Farmington, C1

Board Certification:

Licensure:

Faculty Appointments:

<u>Years</u>	Rank	<u>Institution</u>	Department
2010 - 2011	Research Assistant Professor	Medical University of South Carolina	Microbiology and Immunology
2010 - Present	Member	Hollings Cancer Center, Division of Cancer Immunology	T
2011 - 2016	Assistant Professor	Medical University of South Carolina	Microbiology and Immunology
2012 - 2020	Associate Professor	Medical University of South Carolina	College of Graduate Studies
2016 - Present	Full member	Medical University of South Carolina	College of Graduate Studies
2017 - 2020	Associate Professor	Medical University of South Carolina	Microbiology and Immunology
2018 - Present	Visiting Professor	Cancer Institute and Hospital, Tianjin Medical University, Tianjin, China	
2020 - 2020	Adjunct Associate Professor	Medical University of South Carolina	Microbiology and Immunology

First Appointment to MUSC: Rank: Research Assistant Professor Date: 2010

College Of Medicine

ABBREVIATED CURRICULUM VITAE

Date: 4/8/2020 Name: Michael R. McCart, Ph.D.

Citizenship and/or Visa Status:

Office Address: Family Services Research Center, 176 Croghan Spur Road,

Telephone: 843-876-1800 Suite 104, Charleston, SC, 29407, USA

Education: (Baccalaureate and above)

Year Earned	<u>Institution</u>	Degree	Field of Study
1998	Marquette University	B.A.	Psychology
2002	University of Wisconsin, Milwaukee	M.S.	Clinical Psychology
2006	University of Wisconsin, Milwaukee	Ph.D.	Clinical Psychology

Graduate Medical Training: (Chronological)

Residencies or Postdoctoral **Place Dates** NIMH-Funded Research Fellow Medical University of South Carolina, Psychiatry and Behavioral Sciences 2006 - 2007

Board Certification:

Master Addiction Counselor: National Certification Commission for Addiction

Date: 2018 Professionals #512013

Alcohol and Drug Counselor III: Oregon #18-R-27 Date: 2018

Licensure:

Date: 2012 Clinical Psychology: South Carolina #1240 Clinical Psychology: Oregon #2519 Date: 2015

Faculty Appointments:

<u>Years</u>	Rank	<u>Institution</u>	<u>Department</u>
2007 - 2013	Assistant Professor	Medical University of South Carolina	Psychiatry and Behavioral Sciences
2012 - 2013	Assistant Professor	Medical University of South Carolina	Pediatrics Division of Pediatric Emergency Medicine
2014 - Present	Associate Professor	Medical University of South Carolina	Psychiatry and Behavioral Sciences
2014 - Present	Associate Professor	Medical University of South Carolina	Pediatrics Division of Pediatric Emergency Medicine

First Appointment to MUSC: Rank: Assistant Professor Date: 2007

College Of Medicine

ABBREVIATED CURRICULUM VITAE

Name: Chrystal Mary Paulos, Ph.D. Date: 4/7/2020

Citizenship and/or Visa Status: Citizen of the USA

Office Address: 86 Jonathan Lucas St., Charleston, SC, 29425, USA Telephone: 843-792-3210

Place

Education: (Baccalaureate and above)

Year Earned	<u>Institution</u>	<u>Degree</u>	Field of Study
1997	Truman State University	B.S.	
2004	Purdue University	Ph.D.	Biochemistry

Graduate Medical Training: (Chronological)

Postdoctoral Fellow in Dr. Nicholas Restifo's laboratory	National Cancer Institute at the National Institutes of Health	2004 - 2007
Postdoctoral Fellow in Dr. Carl June's laboratory	The University of Pennsylvania	2007 - 2011

Dates

Residencies or PostdoctoralPlaceDatesGraduate StudentPurdue University, Department of Chemistry, Biochemistry1998 - 2004

Board Certification:

Licensure:

Internship

Faculty Appointments:

<u>Years</u>	Rank	<u>Institution</u>	<u>Department</u>
2011 - 2015	Assistant Professor	Medical University of South Carolina	Surgery Division of General Surgery
2011 - 2016	Assistant Professor	Medical University of South Carolina	Microbiology and Immunology
2011 - Present	Member	Hollings Cancer Center	Medicine Division of Cancer Immunology
2012 - 2020	Associate Professor	Medical University of South Carolina	College of Graduate Studies
2015 - 2016	Assistant Professor	Medical University of South Carolina	Dermatology and Dermatologic Surgery
2016 - 2020	Associate Professor	Medical University of South Carolina	Microbiology and Immunology
2016 - 2020	Associate Professor	Medical University of South Carolina	Dermatology and Dermatologic Surgery
2020 - 2020	Adjunct Associate Professor	Medical University of South Carolina	Microbiology and Immunology

First Appointment to MUSC: Rank: Assistant Professor Date: 2011

College Of Medicine

ABBREVIATED CURRICULUM VITAE

Name: Akos Varga-Szemes, M.D., Ph.D. Date: 3/16/2020

Citizenship and/or Visa Status: US Citizen

Office Address: 25 Courtenay Dr MSC 226, Charleston, SC, 29425, USA Telephone: 843-876-0097

Education: (Baccalaureate and above)

Year EarnedInstitutionDegreeField of Study2007University of Pees Medical SchoolM.D.Medicine

2013 University of Pecs Medical School Ph.D. Radiological Sciences

Graduate Medical Training: (Chronological)

InternshipPlaceDatesClinical FellowUniversity of Pecs2007 - 2008

Board Certification:

Licensure:

Hungarian Medical License Date: 07/2007

Faculty Appointments:

Years Rank Institution **Department** 07/2008 - 02/2014 Research Associate University of Alabama at Birmingham Biochemistry and Molecular Genetics 2014 - 2019 Research Assistant Professor Medical University of South Carolina Radiology and Radiological Science 01/2016 - Present Adjunct Assistant Professor University of Alabama at Birmingham Biochemistry and Molecular Genetics 2019 - 2020 Research Associate Professor Medical University of South Carolina Radiology and Radiological Science 2020 - Present Associate Professor Medical University of South Carolina Radiology and Radiological Science

First Appointment to MUSC: Rank: Research Assistant Professor Date: 2014

College Of Medicine

ABBREVIATED CURRICULUM VITAE

Name: Carole L. Wilson, Ph.D. Date: 4/7/2020

Citizenship and/or Visa Status: United States

Office Address: 96 Jonathan Lucas St., Charleston, SC, 29425 Telephone: 843-876-2312

Education: (Baccalaureate and above)

Year Earned	<u>Institution</u>	<u>Degree</u>	<u>Field of Study</u>
1983	East Carolina University	B.S.	Biochemistry
1992	Princeton University	Ph.D.	Molecular Biology

Graduate Medical Training: (Chronological)

Residencies or Postdoctoral Place

Postdoctoral Fellow, Department of Vandarkitt University School of Madicine Nachville, TN

1002, 1006

Postdoctoral Fellow, Department of Cell Biology

Vanderbilt University School of Medicine, Nashville, TN

1992 - 1996

Board Certification:

Licensure:

Faculty Appointments:

Years	Rank	Institution	Department
1996 - 1998	Research Assistant Professor	Washington University School of Medicine	Medicine Division of Dermatology
1998 - 2003	Research Assistant Professor	Washington University School of Medicine	Pediatrics Division of Allergy and Pulmonary Medicine
2003 - 2007	Acting Assistant Professor	University of Washington School of Medicine	Pathology
2007 - 2013	Research Assistant Professor	University of Washington School of Medicine	Pathology
2013 - 2018	Research Assistant Professor	Medical University of South Carolina	Medicine Division of Pulmonary
2019 - 2020	Research Associate Professor	Medical University of South Carolina	Medicine Division of Pulmonary

First Appointment to MUSC: Rank: Research Assistant Professor Date: 2013

College Of Medicine

ABBREVIATED CURRICULUM VITAE

Name: Claudio J Schonholz, M.D. Date: 4/7/2020

Citizenship and/or Visa Status:

Office Address: 25 Courtenay Dr., MSC 226, Charleston, SC, 29425, USA Telephone: 843-876-5556

Education: (Baccalaureate and above)

Year EarnedInstitutionDegreeField of Study1980University of Buenos AiresM.D.Medicine

Graduate Medical Training: (Chronological)

Residencies or PostdoctoralPlaceDatesResidentRamos Mejia Hospital, Department of Radiology, Buenos Aires, Argentina.1981 - 1984FellowCentre Cardiologique du Nord, Department of General and Vascular Radiology, Saint-Denis, Paris, France.1984 - 1985

- ----, - ---

Board Certification:

National Academy of Medicine Board Certified in Imaging Diagnosis

Date: 08/1996

 $(Radiology), Certification\ Board\ of\ Medicine\ Professionals.$

Licensure:

South Carolina #AL26563 Louisiana L # 13898R

Faculty Appointments:

Tuesdy Appendiction			
<u>Years</u>	<u>Rank</u>	<u>Institution</u>	Department
1988 - 1988	Angiographist	Argentine School of Interventional Cardiologists	
08/2001 - 03/2002	Associate Professor of Radiology	Louisiana State University	
03/2002 - 12/2003	Associate Professor of Neurosurgery	Louisiana State University	
2004 - 2004	Visiting Associate Professor	Medical University of South Carolina	Radiology and Radiological Science
2004 - 2006	Associate Professor	Medical University of South Carolina	Radiology and Radiological Science
2007 - 2020	Professor	Medical University of South Carolina	Radiology and Radiological Science
2012 - 2020	Professor	Medical University of South Carolina	Surgery Division of General Surgery

First Appointment to MUSC: Rank: Visiting Associate Professor Date: 2004

Medical University of South Carolina COLLEGE OF DENTAL MEDICINE ABBREVIATED CURRICULUM VITAE

Date: 03/12/2020 ANDRADE JR. Name: ILDEU **First** Middle Last Citizenship and/or Visa Status: Brazilian Office Address: Rua Padre Rolim 815 sl 406 - Santa Efigenia +55(31)99956-7387 Telephone: Belo Horizonte, MG, Brazil - 30130-090 Education: (Baccalaureate and above) Years Attended Degree/Date Field of Study Institution Pontifical Catholic University of Minas Gerais 1991-1995 DDS Dentistry Marquette University 2000-2002 Orthodontic Orthodontics Certificate 2000-2002 Orthodontics Marquette University MS 2003-2007 Federal University of Minas Gerais PhD Cellular Biology **Graduate Medical Training: (Chronological) Place Dates** Internship <u>Place</u> **Dates** Residencies or Postdoctoral: **Board Certification:** American Board of Orthodontics Date: 2015 Date: Date: Date: 2005 Date: Federal Board of Dentistry(Brazil) Licensure: Date: Date: Date: Faculty appointments: (Begin with initial appointment) **Department** Rank Institution Years 2004-2005 Assistant Professor Pontifical Catholic University of Minas **Orthodontics** Gerais (Brazil) 2006-2011 Chair Pontifical Catholic University of Minas Cleft Center Gerais (Brazil) Pontifical Catholic University of Minas Orthodontics Associate Professor 2011-2020 Gerais (Brazil)

Medical University of South Carolina COLLEGE OF DENTAL MEDICINE ABBREVIATED CURRICULUM VITAE

Date: 3/13/2020 Name: Hahn Chin-Lo Last First Middle Citizenship and/or Visa Status: USA Office Address: Telephone: Education: (Baccalaureate and above) **Institution** Years Attended Degree/Date Field of Study 1990-1991 DDS/1991 University of Missouri-Kansas City Dentistry Microbiology/Immunology University of Maryland Baltimore 1985-1989 PhD/1989 Oral bilogy University of Maryland Baltimore 1982-1985 MS/1985 Taipei Medical University 1976-1982 BDS Dentistry **Graduate Medical Training: (Chronological)** <u>Place</u> Dates Internship **Place Dates** Residencies or Postdoctoral: University of Maryland Baltimore 1983-1985 **Board Certification:** Date: Date: Date: Date: Licensure: Nebraska Date: 6/2016-now Kentucky Date: 2010-2016 2006-2012 Virginia Date: Washington DC Date: 1988-2012 Faculty appointments: (Begin with initial appointment) Institution Years Rank Department 1989 Assistant Professor University of Missouri-Kansas City Endodontics 1991 Assistant Professor Virgnia Commonwealth University Endodontics 1998 Associate Professor Virginia Commonwealth University Endodontics 2016 Associate Professor University of Nebraska Surgical Specialties First Appointment to MUSC: Rank Associate Professor 7/1/2020 Date:

College Of Medicine

ABBREVIATED CURRICULUM VITAE

Name: Russell W Chapin, M.D. Date: 4/7/2020

Citizenship and/or Visa Status: By birth

Office Address: 96 Jonathan Lucas Street MSC 323, Charleston, SC, 29425- Telephone: 843-876-2185 3230, USA

Education: (Baccalaureate and above)

Year Earned Institution Degree Field of Study 2000 Clemson University B.S. Chemical Engineering

2004 Medical University of South Carolina M.D. Medicine

Graduate Medical Training: (Chronological)

Internship Place **Dates**

Rotating Internship Spartanburg Regional Healthcare System 06/2004 - 06/2005

Residencies or Postdoctoral Place Dates

Radiology Residency University of Colorado Health Sciences Center 07/2005 - 06/2009

Musculoskeletal Fellowship/Adjunct University of Florida 07/2009 - 06/2010 Clinical Associate

Board Certification:

ABR - Diagnostic Radiology Date: 2009

Licensure:

Florida Medical License Date: 2009 North Carolina Medical License Date: 2010 South Carolina Medical License Date: 2011

Faculty Appointments:

Years Rank Institution **Department**

2012 - 2017 Assistant Professor Medical University of South Carolina Radiology and Radiological Science 2017 - Present Associate Professor Medical University of South Carolina Radiology and Radiological Science

Date: 2012 First Appointment to MUSC: Rank: Assistant Professor

College Of Medicine

ABBREVIATED CURRICULUM VITAE

Name: Sophie Paczesny, M.D., Ph.D.

Date: 4/9/2020

Citizenship and/or Visa Status:

Office Address: Telephone:

Education: (Baccalaureate and above)

l	Year Earned	<u>Institution</u>	<u>Degree</u>	Field of Study
l	1989	Academy of Nancy-Metz, France	B.S.	Mathematics and Life Sciences
	1995	University of Strasbourg, France	M.D.	Medicine
	1999	University of Paris	M.S.	Cell Therapy and Biology of Hematopoietic Cells
l	2004	University of Paris	Ph.D.	Tumor Immunology

Graduate Medical Training: (Chronological)

<u>Internship</u>	<u>Place</u>	<u>Dates</u>
Pediatric Intern	Hospitals of Paris France	1995 - 1996

Residencies or Postdoctoral	<u>Place</u>	<u>Dates</u>
Pediatric Resident	Hospitals of Paris France	1996 - 1998
Postdoctoral Research Fellow	University of Paris VII France - Cell Therapy and Biology of Hematopoietic Cells	1998 - 1999
Pediatric Hematology Oncology Fellow	University of Paris VII France	1998 - 2000
Postdoctoral Research Fellow	Baylor Institute for Immunology Research Dallas, Texas	2000 - 2003
Postdoctoral Research Fellow	University of Michigan Department of Pediatrics	2006 - 2009

Board Certification:

French Board of Pediatrics

Pate: 1995

French Board of Pediatrics Sub-Board of Pediatric Hematology/Oncology and Hematopoeitic Cell Transplantation

Date: 1998

Licensure:

Medical License Paris, France (Inactive)Date: 1995Medical License, Nancy, France - Ordre National Des Medecins,
d'inscription au tableau du Conseil Departemental #54/6849Date: 2003

Faculty Appointments:

<u>Years</u>	Rank	<u>Institution</u>	Department
2003 - 2005	Assistant Professor	University and Hospitals of Nancy, France	Pediatrics
2009 - 2012	Assistant Profesor	University of Michigan - Ann Arbor, MI	Pediatrics and Communicable Diseases
2012 - 2015	Associate Professor	Melvin and Bren Simon Cancer Center Indiana University School of Medicine - Indianapolis, IN	Pediatrics
2014 - Present	Professor	Nice-Sophia Antipolis University School of Medicine - Nice, France (International Joint Appointment)	Hematology
2015 - Present	Professor	Melvin and Bren Simon Cancer Center Indiana University School of Medicine	Microbiology and Immunology
2017 - Present	Professor	Indiana University School of Medicine	Pediatrics
First Appointment to MUSC:	Rank:		Date:

College Of Medicine

ABBREVIATED CURRICULUM VITAE

Name: Robert P. Turner, M.D., M.S.C.R.

Date: 4/3/2020

Citizenship and/or Visa Status: USA

Office Address: 96 Jonathan Lucas Street, Room 307, P.O. Box 250606,

Charleston, SC, 29425

Telephone: 843-792-3307

Education: (Baccalaureate and above)

I	Year Earned	<u>Institution</u>	<u>Degree</u>	Field of Study
I	1978	Hastings College		Piano, Languages
I	1980	University of Nebraska	B.A.	General Sciences
I	1984	University of Nebraska	M.D.	Medicine
I	1984	University of Nebraska		Piano
I	2003	Medical University of South Carolina	M.S.C.R.	Clinical Research

Graduate Medical Training: (Chronological)

<u>Internship</u>	<u>Place</u>	<u>Dates</u>
Intern, Department of Pediatrics	University of Nebraska Medical Center, Omaha, NE	1984 - 1985

Residencies or Postdoctoral	<u>Place</u>	Dates
Resident, Department of Pediatrics	University of Nebraska Medical Center, Omaha, NE	1985 - 1986
Fellow, Adult/Child Neurology	Medical College of Virginia Hospitals, Richmond, VA	1986 - 1989
Fellow, EMG, Neurophysiology, & Neuromuscular Diseases	Medical College of Virginia Hospitals, Richmond, VA	1989 - 1990

Board Certification:

American Board of Psychiatry and Neurology with Added Qualification in	Date: 03/31/1992: Recertified 2003 (
G11 1 131 1 1 1 (G 115 1 205)	Date: 05/51/1772, Receitified 2005 (

Clinical Neurophysiology (Certificate 205)

American Board of Psychiatry and Neurology with Added Qualification in

Date: 04/03/00 (Exp: 12/31/2011)

Neurodevelopmental Disabilities (Certificate 024)

American Board of Electrodiagnostic Medicine (Certificate 1532)

Date: 04/14/1991

National Board of Medical Examiners (NBME) (Certificate 220)

American Society of Neurorehabilitation (Certificate 205)

Date: 09/04/1992

American Board of Psychiatry and Neurology with Special Qualification in Child Date: 10/30/1990

Neurology (Certificate 758)

American Board of Pediatrics

Date: 11/14/1990

American Board of Clinical Neurophysiology

Date: 12/16/1991

Biofeedback Certification International Alliance (BCIA) (Certificate 5639)

Date: 2013

Certification in Neurofeedback (BCN)

OEEG Certification Board (Certificate D089) Certification in Quantitative

Page: 2013

Electroencephalography (QEEG-D)

Date: 2013

American Board of Psychiatry and Neurology (ABPN) With Added Qualification Date: 2013 in Epilepsy

Licensure:

Nebraska Medical License Date: 06/03/1985-10/01/2006 Inactive Virginia Medical License Date: 09/01/1989-12/31/2006 Inactive

South Carolina Medical License #19821 Date: 11/19/1997 Active

South Carolina DHEC License Date: 2000 South Carolina DEA Registration Date: 2001

Faculty Appointments:

<u>Years</u>	<u>Rank</u>	<u>Institution</u>	Department
1990 - 1993	Assistant Professor	Medical College of Virginia Hospitals, Richmond, VA	Neurology and Pediatrics
1993 - 1997	Clinical Assistant Professor	Medical College of Virginia Hospitals, Richmond, VA	Neurology and Pediatrics
1997 - 2000	Clinical Assistant Professor	Medical University of South Carolina	Pediatrics
1997 - 2000	Clinical Assistant Professor	Medical University of South Carolina	Neurology

2000 - 2004	Assistant Professor	Medical University of South Carolina	Pediatrics
2000 - 2004	Assistant Professor	Medical University of South Carolina	Neurosurgery
2004 - 2004	Associate Professor	Medical University of South Carolina	Neuroscience Division of Neurological Surgery
2004 - 2004	Associate Professor	Medical University of South Carolina	Neurosurgery
2004 - 2004	Associate Professor	Medical University of South Carolina	Neurology
2004 - 2009	Associate Professor	Medical University of South Carolina	Biostatistics and Epidemiology
2004 - 2013	Associate Professor	Medical University of South Carolina	Neuroscience Division of Neurology
2004 - 2013	Associate Professor	Medical University of South Carolina	Pediatrics
2009 - 2012	Associate Professor	Medical University of South Carolina	Medicine Division of Biostatistics and Epidemiology
2013 - 2013	Associate Professor	Medical University of South Carolina	Public Health Sciences
2013 - 2014	Clinical Associate Professor	Medical University of South Carolina	Neuroscience Division of Neurology
2014 - Present	Community Faculty	Roper Hospital	
2014 - Present	Community Faculty	Bon Secours St Francis Hospital	
2014 - Present	Associate Clinical Professor	University of South Carolina School of Medicine (USC-SOM)	Pediatrics & Neurosciences
2018 - Present	Community Faculty	Mount Pleasant Hospital	
2019 - Present	Community Faculty	HCA Trident/Summerville Medical Center	
2020 - Present	Clinical Associate Professor	Medical University of South Carolina	Pediatrics Division of Pediatric Neurology

First Appointment to MUSC: Rank: Clinical Assistant Professor Date: 1997

College of Nursing

ABBREVIATED CURRICULUM VITAE

Name:	Lindell	Kathleen		Oare
	Last	First		Middle
Citizenship and/o	r Visa Status:	US		
Office Address:	99 Jonathan Lucas St	reet	Telephone	
Education: (Bacc	alaureate and above)			
<u>Institution</u>		Years attended	Degree/Date	Field of Study
University of Pittsb	urgh	1979-1982	BSN/1982	Nursing
University of Pittsb	urgh	1984-1987	MSN/1987	Nursing
University of Pittsb	urgh	2001-2007	PhD/2007	Nursing
Specialty Certification: Licensure:	Pennsylvania RN #	£224741-I	Date: Date:	1978-2020
	<u> </u>	122-11-11-L	Dutc.	1070 2020
Faculty Appointm				
<u>Years</u> 1990	Rank Instructor	Institution LaSalle Univers	sitv	<u>Department</u> Nursing
1994-2000	Adjunct Faculty	University of De		Nursing
1995-1996	Clinical Teacher	University of Pe		Nursing
1997-1998	Adjunct Faculty	Rutgers Univer	•	Nursing
2001-2014	Adjunct Instructor	University of Pi	<u> </u>	Nursing
2012-2013	Visiting Research Asst. Professor	University of Pi		Medicine
2013-2018	Research Asst. Professor	University of Pi	ttsburgh	Medicine
2018-Present	Associate Professor	University of Pi	ttsburgh	Medicine & Nursing
First Appointmen	t to MUSC: Rank	Associate Professo	or	Date: 11/15/2020

College Of Medicine

ABBREVIATED CURRICULUM VITAE

Name: Sophie Paczesny, M.D., Ph.D.

Date: 4/9/2020

Citizenship and/or Visa Status:

Office Address: Telephone:

Education: (Baccalaureate and above)

l	Year Earned	<u>Institution</u>	<u>Degree</u>	Field of Study
l	1989	Academy of Nancy-Metz, France	B.S.	Mathematics and Life Sciences
	1995	University of Strasbourg, France	M.D.	Medicine
	1999	University of Paris	M.S.	Cell Therapy and Biology of Hematopoietic Cells
l	2004	University of Paris	Ph.D.	Tumor Immunology

Graduate Medical Training: (Chronological)

<u>Internship</u>	<u>Place</u>	<u>Dates</u>
Pediatric Intern	Hospitals of Paris France	1995 - 1996

Residencies or Postdoctoral	<u>Place</u>	<u>Dates</u>
Pediatric Resident	Hospitals of Paris France	1996 - 1998
Postdoctoral Research Fellow	University of Paris VII France - Cell Therapy and Biology of Hematopoietic Cells	1998 - 1999
Pediatric Hematology Oncology Fellow	University of Paris VII France	1998 - 2000
Postdoctoral Research Fellow	Baylor Institute for Immunology Research Dallas, Texas	2000 - 2003
Postdoctoral Research Fellow	University of Michigan Department of Pediatrics	2006 - 2009

Board Certification:

French Board of Pediatrics

Pate: 1995

French Board of Pediatrics Sub-Board of Pediatric Hematology/Oncology and Hematopoeitic Cell Transplantation

Date: 1998

Licensure:

Medical License Paris, France (Inactive)Date: 1995Medical License, Nancy, France - Ordre National Des Medecins,
d'inscription au tableau du Conseil Departemental #54/6849Date: 2003

Faculty Appointments:

<u>Years</u>	Rank	<u>Institution</u>	Department
2003 - 2005	Assistant Professor	University and Hospitals of Nancy, France	Pediatrics
2009 - 2012	Assistant Profesor	University of Michigan - Ann Arbor, MI	Pediatrics and Communicable Diseases
2012 - 2015	Associate Professor	Melvin and Bren Simon Cancer Center Indiana University School of Medicine - Indianapolis, IN	Pediatrics
2014 - Present	Professor	Nice-Sophia Antipolis University School of Medicine - Nice, France (International Joint Appointment)	Hematology
2015 - Present	Professor	Melvin and Bren Simon Cancer Center Indiana University School of Medicine	Microbiology and Immunology
2017 - Present	Professor	Indiana University School of Medicine	Pediatrics
First Appointment to MUSC:	Rank:		Date:

MUSC Foundation for Research Development Statements of Financial Position

	2/29/2020	2/28/2019
Assets		
Cash and cash equivalents	\$457,511	\$437,306
Cash and cash equivalents - held for others	\$787,161	\$646,445
Accounts receivable - Licensees, net of allowance	\$151,559	\$121,644
Accounts receivable - MUSC & affiliates	\$471,834	\$380,614
Prepaid expenses	\$8,684	\$8,400
Investments	\$485,226	\$379,848
Property and equipment, net	\$35,184	\$38,407
Total Assets	\$2,397,160	\$2,012,665
Liabilities and Net Assets		
Liabilities		
Accounts payable	\$69,140	\$36,482
Accounts payable - MUSC	\$235,672	\$236,276
Lease payable	\$7,449	\$2,153
Due to MUSCP (UMA) - accrued personnel expenses	\$192,145	\$80,246
Unearned revenue and deposits	\$22,899	\$54,119
Funds held for others	\$787,161	\$646,445
Total Liabilities	\$1,314,467	\$1,055,722
Not Assets		
Net Assets Unrestricted	\$1,030,457	¢077 E22
		\$877,532
Board designated for technology development Total Net Assets	\$52,236 \$1,082,693	\$79,411 \$956,943
I Otal Net Assets	71,002,033	<u> </u>
Total Liabilities and Net Assets	\$2,397,160	\$2,012,665

MUSC Foundation for Research Development Income Statement

Eight Months Ended February 29, 2020

	Period ended 2/29/2020		EV20 Budget	
	Actual	Budget	Variance	FY20 Budget
Revenues				
Support from MUSC Office of Provost	\$933,333	\$933,333	\$0	\$1,400,000
Royalties	\$462,254	\$723,009	(\$260,755)	\$1,084,514
License fees	\$35,500	\$30,000	\$5,500	\$132,715
Distributions to MUSC, inventors, departments and labs	(\$348,011)	(\$568,040)	\$220,029	(\$852,060)
License fees and royalties, net of distributions	\$149,743	\$184,969	(\$35,226)	\$365,169
Patent prosecution prior years recovery - current year deals	\$9,877	\$0	\$9,877	\$0
Investment income	\$20,731	\$14,933	\$5,798	\$22,400
Miscellaneous income	\$20,355	\$13,333	\$7,021	\$20,000
Other revenues - program services (non-FRD)	\$12,450	\$0	\$12,450	\$0
Total Revenues	\$1,146,489	\$1,146,569	(\$80)	\$1,807,569
Expenses				
Personnel	\$849,623	\$853,976	\$4,353	\$1,280,964
Patent prosecution	\$264,543	\$245,767	(\$18,776)	\$368,650
Professional fees	\$24,000	\$25,000	\$1,000	\$30,000
Administrative expenses				
IT maintenance - software and hardware	\$14,684	\$10,667	(\$4,017)	\$16,000
Telephone	\$3,654	\$4,000	\$346	\$6,000
Travel - Non-employee	\$8,219	\$12,333	\$4,114	\$18,500
Travel - Employee	\$11,242	\$20,195	\$8,953	\$30,292
Professional development-conferences & continuing educatio	\$7,139	\$15,333	\$8,194	\$23,000
Office supplies, support and equipment	\$10,383	\$13,333	\$2,950	\$20,000
Real property rental	\$35,961	\$33,333	(\$2,628)	\$50,000
Lease payments	\$3,187	\$6,000	\$2,813	\$9,000
Insurance	\$10,352	\$10,200	(\$152)	\$15,300
Dues, memberships, subscriptions and sponsorships	\$10,069	\$7,480	(\$2,589)	\$11,220
Special activities	\$18,631	\$13,600	(\$5,031)	\$20,400
Depreciation expense	\$7,243	\$7,317	\$74	\$10,975
Bad debt expense	\$0	\$0	\$0	\$9,190
Total Administrative expenses	\$140,765	\$153,791	\$13,026	\$239,877
Other expenses - program services (non-FRD)	\$2,489	\$0	(\$2,489)	\$0
Total Expenses	\$1,281,421	\$1,278,534	(\$2,887)	\$1,919,491
NET SURPLUS/(DEFICIT)	(\$134,931)	(\$131,964)	(\$2,967)	(\$111,922)